Reporting Period: July 2023 - September 2023 (Data as of Dec 26, 2023)

Provider Activity Client Demographics Monthly Trend Measure Actual 1 Yr Ago Variance % Gender State Avg Age # % State Avg **Unique Clients** 596 610 -2% 18-25 13 2% 8% Female 321 54% 42% 5 -64% ▼ Admits 14 26-34 10% Male 275 46% 58% 58 18% Discharges 18 50% 🔺 12 0% 35-44 Transgender 102 17% 24% 45-54 17% 19% 103 52% 🔺 Service Hours 693 456 55-64 27% 20% 161 **Race** # State Avg 65+ 27% 159 11% 389 65% White/Caucasian 60% ▼ > 10% Under 1Yr Ago ▲ > 10% Over 1 Yr Ago Black/African American 115 19% 17% **Ethnicity** % State Avg Other 72 12% 12% Non-Hispanic 465 78% 🔺 66% Clients by Level of Care Unknown 9 2% 8% 13% 10% Hispanic-Other 77 Program Type Level of Care Type % Multiple Races 5 1% 1% Hisp-Puerto Rican 39 7% 11% **Mental Health** Asian 1% 1% Hispanic-Mexican 2% 1% 10 Outpatient 539 84.6% Am. Indian/Native Alaskan 2 0% 1% Unknown 5 1% ▼ 13% Community Support 98 15.4% Hawaiian/Other Pacific Islander 0% Hispanic-Cuban 0% Unique Clients | State Avg ▲ > 10% Over State Avg > 10% Under State Avg

Survey Data Not Available

Community Support Program

Norwalk Hospital

Mental Health - Community Support - CSP

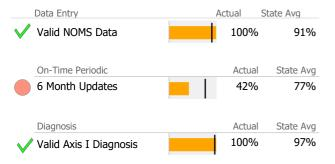
Connecticut Dept of Mental Health and Addiction Services Program Quality Dashboard

Reporting Period: July 2023 - September 2023 (Data as of Dec 26, 2023)

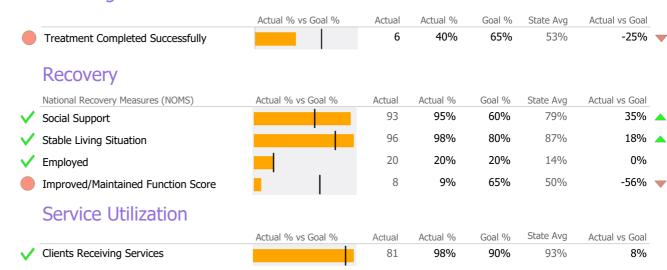
Program Activity

Measure	Actual	1 Yr Ago	Variance %
Unique Clients	98	104	-6%
Admits	5	13	-62% ▼
Discharges	15	9	67% 🔺
Service Hours	346	446	-22% ▼

Data Submission Quality

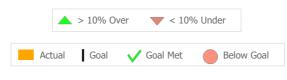


Discharge Outcomes



Data Submitted to DMHAS by Month





^{*} State Avg based on 35 Active CSP Programs

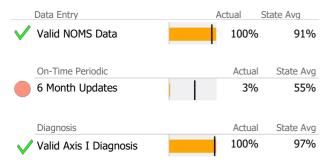
Connecticut Dept of Mental Health and Addiction Services Program Quality Dashboard

Reporting Period: July 2023 - September 2023 (Data as of Dec 26, 2023)

Program Activity

Measure	Actual	1 Yr Ago	Variance %	
Unique Clients	539	555	-3%	
Admits	-	1	-100%	•
Discharges	3	3	0%	
Service Hours	347	9		

Data Submission Quality



Discharge Outcomes



Data Submitted to DMHAS by Month



