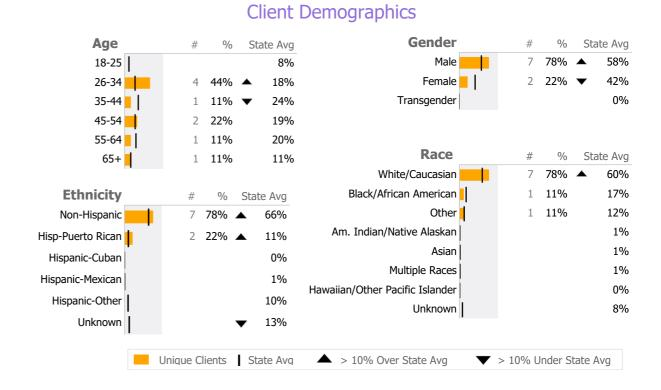
Reporting Period: July 2023 - September 2023 (Data as of Dec 26, 2023)

Provider Activity Monthly Trend Measure Actual 1 Yr Ago Variance % 9 **Unique Clients** 9 0% Admits 1 Discharges 1 Service Hours **Bed Days** 790 828 -5% ▲ > 10% Over 1 Yr Ago ▼ > 10% Under 1Yr Ago Clients by Level of Care Program Type Level of Care Type % **Mental Health Residential Services** 9 100.0%



Survey Data Not Available

Martin House - Recovery for Life - 255

Martin House

Mental Health - Residential Services - Supervised Apartments

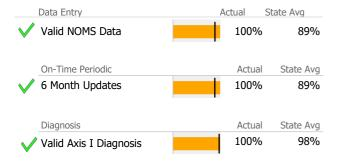
Connecticut Dept of Mental Health and Addiction Services Program Quality Dashboard

Reporting Period: July 2023 - September 2023 (Data as of Dec 26, 2023)

Program Activity

Measure	Actual	1 Yr Ago	Variance %
Unique Clients	9	9	0%
Admits	1	-	
Discharges	1	-	
Bed Days	790	828	-5%

Data Submission Quality

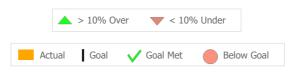


Discharge Outcomes



Data Submitted to DMHAS by Month





^{*} State Avg based on 84 Active Supervised Apartments Programs