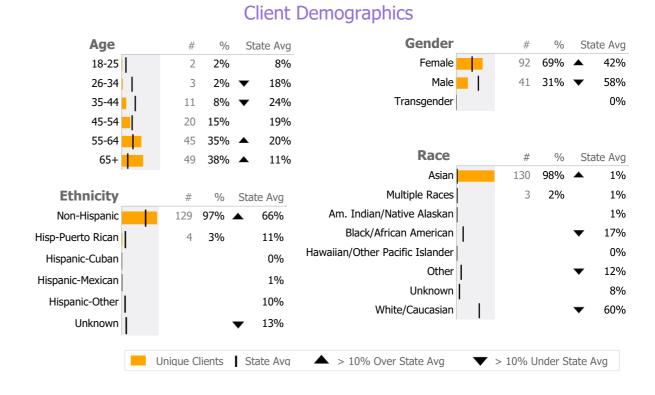
Reporting Period: July 2023 - September 2023 (Data as of Dec 26, 2023)

	Provider Activity						
Monthly T	rend	Measure	Actual	1 Yr Ago	Variance %		
		Unique Clients	133	130	2%		
		Admits	1	2	-50% 🔻		
		Discharges		2	-100%		
	/	Service Hours	172	200	-14%		
	A > 1	10% Over 1 Yr Ago	> 10%	6 Under 1Yr	Ago		
	Clients by Level of Care						
Program Type Level of Care Type				#	%		
Menta	al Hea	alth					
		Case Manage	ment	133	100.0%		



Survey Data Not Available

Case Management

Khmer Health Advocates

Mental Health - Case Management - Standard Case Management


Connecticut Dept of Mental Health and Addiction Services Program Quality Dashboard

Reporting Period: July 2023 - September 2023 (Data as of Dec 26, 2023)

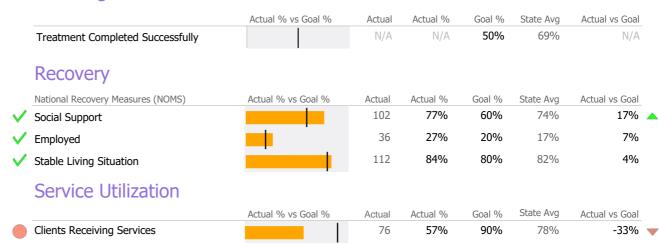
Program Activity

Measure	Actual	1 Yr Ago	Variance %	
Unique Clients	133	130	2%	
Admits	1	2	-50%	•
Discharges	-	2	-100%	•
Service Hours	172	200	-14%	•

Data Submission Quality

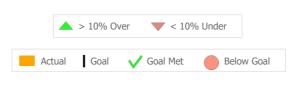


Discharge Outcomes



Data Submitted to DMHAS by Month Jul Aug Sep Month Months Submitted





^{*} State Avg based on 24 Active Standard Case Management Programs