Inspirica Inc. (formerly St Luke's LifeWorks)

Stamford, CT

Connecticut Dept of Mental Health and Addiction Services
Provider Quality Dashboard

Reporting Period: July 2023 - September 2023 (Data as of Dec 26, 2023)

▲ > 10% Over State Avg

▼ > 10% Under State Avg

Provider Activity Consumer Satisfaction Survey (Based on 81 FY23 Surveys) Monthly Trend Measure Actual 1 Yr Ago Variance % Question Domain Satisfied % vs Goal% Satisfied % Goal % State Avg **Unique Clients** 98 97 1% Overall 94% 80% 91% 67% ▲ Admits 10 6 Participation in Treatment 92% 80% 92% 6 **-40%** ▼ Respect 92% 80% 91% **Discharges** 10 Access 91% 80% 88% Service Hours 333 535 -38% ▼ General Satisfaction 89% 80% 92% **Bed Days** 2,229 -6% 2,374 Quality and Appropriateness 89% 80% 93% Outcome 81% 80% 83% ▲ > 10% Over 1 Yr Ago ▼ > 10% Under 1Yr Ago 69% Recovery 80% 79% Clients by Level of Care 0-80% 80-100% ✓ Goal Met Satisfied % Goal % Under Goal Program Type Level of Care Type % Client Demographics **Mental Health** Community Support 41 40.6% Gender Age # # % State Avg State Avg Case Management 30 29.7% 52 53% 58% 18-25 **I** 1% 8% Male **Residential Services** 12 11.9% 46 47% 26-34 8% Female 42% 8 18% Addiction Transgender 0% 35-44 12 12% 24% Residential Services 16 15.8% 45-54 22 22% 19% **Forensic MH** 55-64 36 37% 20% Crisis Services 2 2.0% **Race** % State Avg # 65+ 19 19% 11% 49 50% White/Caucasian 60% 17% **Ethnicity** Black/African American 43 # % State Avg Other 3 3% 12% Non-Hispanic 79% 66% 1% Asian 2% Hisp-Puerto Rican 9 9% 11% Multiple Races 1% 1% Hispanic-Other 8 8% 10% Am. Indian/Native Alaskan 1% Hispanic-Mexican 3% 1% Hawaiian/Other Pacific Islander 0% Unknown 1% 🔻 13% Unknown 8% Hispanic-Cuban 0%

Unique Clients State Avg

Atlantic Park Apartments

Inspirica Inc. (formerly St Luke's LifeWorks)

Mental Health - Case Management - Supportive Housing - Development

Connecticut Dept of Mental Health and Addiction Services Program Quality Dashboard

Reporting Period: July 2023 - September 2023 (Data as of Dec 26, 2023)

100%

90%

94%

10%

Program Activity

Measure	Actual	1 Yr Ago	Variance %
Unique Clients	14	15	-7%
Admits	-	-	
Discharges	1	2	-50% ▼
Service Hours	22	33	-34% ▼

Recovery

Clients Receiving Services

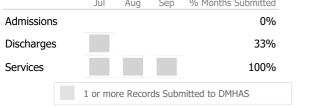
	National Recovery Measures (NOMS)	Actual % vs Goal %	Actual	Actual %	Goal %	State Avg	Actual vs Goal	
V	Stable Living Situation		14	100%	85%	91%	15%	_
	Service Utilization							
		Actual % vs Coal %	Actual	Actual 0/-	Coal 0/-	State Avo	Actual vs Coal	

13

Data Submission Quality

Data Entry	Actual 5	State Avg
Valid NOMS Data	94%	99%
On-Time Periodic	Actual	State Avg
6 Month Updates	100%	79%

Data Submitted to DMHAS by Month Jul Aug Sep Month Months Submitted





^{*} State Avg based on 68 Active Supportive Housing – Development Programs

Colony Apartments

Inspirica Inc. (formerly St Luke's LifeWorks)

Mental Health - Case Management - Supportive Housing - Development

Connecticut Dept of Mental Health and Addiction Services Program Quality Dashboard

Reporting Period: July 2023 - September 2023 (Data as of Dec 26, 2023)

Program Activity

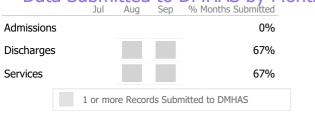
Measure	Actual	1 Yr Ago	Variance %
Unique Clients	16	15	7%
Admits	-	-	
Discharges	2	-	
Service Hours	21	18	16% 🔺

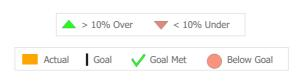
Recovery

	National Recovery Measures (NOMS)	Actual % vs Goal %	Actual	Actual %	Goal %	State Avg	Actual vs Goal	
/	Stable Living Situation		16	100%	85%	91%	15%	_
	Service Utilization							
		Actual % vs Goal %	Actual	Actual %	Goal %	State Avg	Actual vs Goal	
/	Clients Receiving Services		14	100%	90%	94%	10%	

Data Submission Quality

Data Entry	Actual	State Avg
✓ Valid NOMS Data	100	% 99%
On-Time Periodic	Actu	ual State Avg
6 Month Updates	86	% 79%





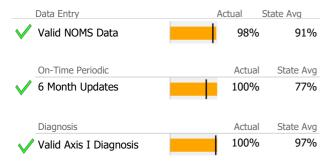
^{*} State Avg based on 68 Active Supportive Housing - Development Programs

Reporting Period: July 2023 - September 2023 (Data as of Dec 26, 2023)

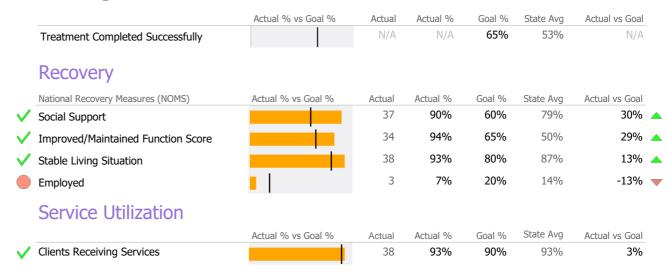
Program Activity

Measure	Actual	1 Yr Ago	Variance %	
Unique Clients	41	38	8%	
Admits	4	1	300%	•
Discharges	-	2	-100%	•
Service Hours	291	484	-40%	•

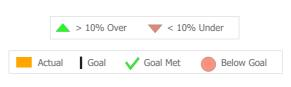
Data Submission Quality



Discharge Outcomes







^{*} State Avg based on 35 Active CSP Programs

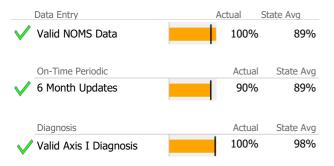
Inspirica Inc. (formerly St Luke's LifeWorks)

Mental Health - Residential Services - Supervised Apartments

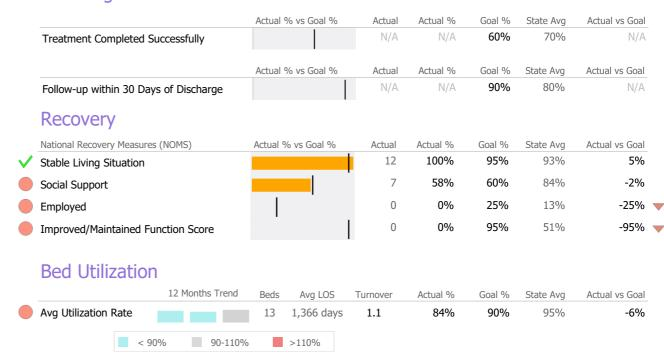
Program Activity

Measure	Actual	1 Yr Ago	Variance %	
Unique Clients	12	13	-8%	
Admits	2	1	100%	•
Discharges	-	3	-100%	•
Bed Days	1,008	1,020	-1%	

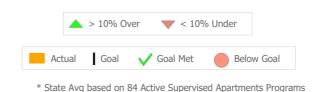
Data Submission Quality



Discharge Outcomes







Gilead Jail Div Respite 120251

Inspirica Inc. (formerly St Luke's LifeWorks)

Forensic MH - Crisis Services - Respite Bed


Connecticut Dept of Mental Health and Addiction Services Program Quality Dashboard

Reporting Period: July 2023 - September 2023 (Data as of Dec 26, 2023)

Program Activity

Measure	Actual	1 Yr Ago	Variance %
Unique Clients	2	3	-33% ▼
Admits	1	2	-50% ▼
Discharges	1	1	0%
Bed Days	57	176	-68% ▼

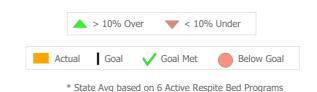
Discharge Outcomes



Bed Utilization



		Jul	Aug	Sep	% Months Submitted
Admission	S				33%
Discharges	5				33%
		1 or mo	re Recor	ds Subr	mitted to DMHAS



Reporting Period: July 2023 - September 2023 (Data as of Dec 26, 2023)

Inspirica Inc. (formerly St Luke's LifeWorks) Addiction - Residential Services - AIDS Residential

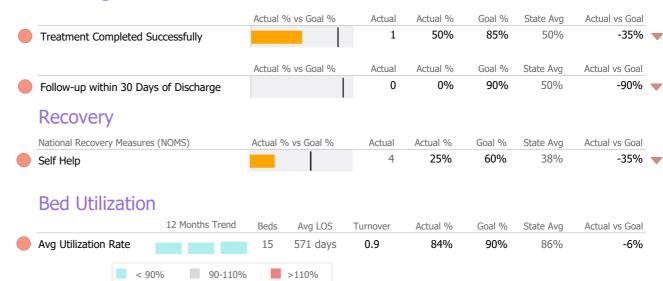
Program Activity

Measure	Actual	1 Yr Ago	Variance %	
Unique Clients	16	15	7%	
Admits	3	2	50%	•
Discharges	2	2	0%	
Bed Days	1,164	1,178	-1%	

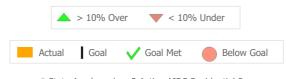
Data Submission Quality

Data Entry	Actual State	Avg
Valid NOMS Data	98%	99%
On-Time Periodic	Actual S	tate Avg
6 Month Updates	100%	63%

Discharge Outcomes







^{*} State Avg based on 3 Active AIDS Residential Programs