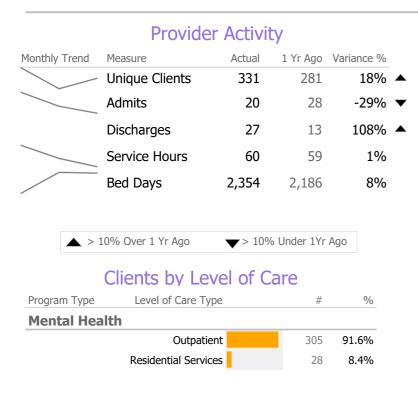
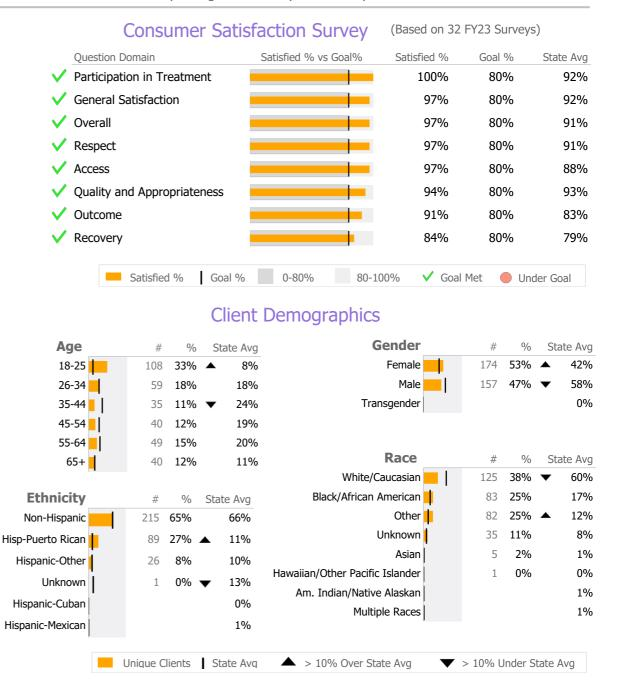
Reporting Period: July 2023 - September 2023 (Data as of Dec 26, 2023)





#### Eli's Retreat 610242

Hartford Hospital

Mental Health - Residential Services - MH Intensive Res. Rehabilitation

Connecticut Dept of Mental Health and Addiction Services Program Quality Dashboard

Reporting Period: July 2023 - September 2023 (Data as of Dec 26, 2023)

## **Program Activity**

Measure	Actual	1 Yr Ago	Variance %	
Unique Clients	7	8	-13%	•
Admits	3	1	200%	•
Discharges	-	4	-100%	•
Bed Days	583	504	16%	•

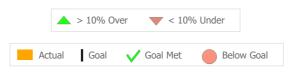
## **Data Submission Quality**

Data Entry	Actual	State Avg
Valid NOMS Data	N/A	99%
On-Time Periodic	Actua	al State Avg
6 Month Updates	0%	6 85%
Diagnosis	Actua	al State Avg
✓ Valid Axis I Diagnosis	100%	6 97%

#### **Discharge Outcomes**

		Actual <sup>o</sup>	% vs Goal %	Actual	Actual %	Goal %	State Avg	Actual vs Goal
	Treatment Completed Successfully			N/A	N/A	75%	76%	N/A
		Actual <sup>o</sup>	% vs Goal %	Actual	Actual %	Goal %	State Avg	Actual vs Goal
	No Re-admit within 30 Days of Discharge			N/A	N/A	85%	100%	N/A
		Actual <sup>o</sup>	% vs Goal %	Actual	Actual %	Goal %	State Avg	Actual vs Goal
	Follow-up within 30 Days of Discharge			N/A	N/A	90%	46%	N/A
	Recovery							
	National Recovery Measures (NOMS)	Actual 9	% vs Goal %	Actual	Actual %	Goal %	State Avg	Actual vs Goal
	Improved/Maintained Function Score			0	0%	75%	39%	-75%
	Bed Utilization							
	12 Months Trend	Beds	Avg LOS	Turnover	Actual %	Goal %	State Avg	Actual vs Goal
<b>/</b>	Avg Utilization Rate	7	121 days	1.0	91%	90%	88%	1%
	< 90% 90-110%		>110%					





<sup>\*</sup> State Avg based on 37 Active MH Intensive Res. Rehabilitation Programs

Connecticut Dept of Mental Health and Addiction Services

Reporting Period: July	2023 - 9	September 2023	(Data as of Dec 26, 2023)
------------------------	----------	----------------	---------------------------

## **Program Activity**

Measure	Actual	1 Yr Ago	Variance %	
Unique Clients	150	145	3%	
Admits	-	5	-100%	•
Discharges	-	1	-100%	•
Service Hours	_	_		

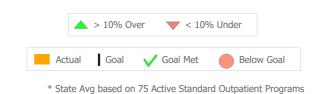
## **Data Submission Quality**

Data Entry	Α	ctual	State Avg
Valid NOMS Data		N/A	91%
On-Time Periodic		Actual	State Avg
6 Month Updates		99%	55%
·			
Diagnosis		Actual	State Avg
✓ Valid Axis I Diagnosis		100%	97%

## Discharge Outcomes

		Actual % vs Goal %	Actual	Actual %	Goal %	State Avg	Actual vs Goal	
٦	Freatment Completed Successfully		N/A	N/A	50%	37%	N/A	
F	Recovery							
N	lational Recovery Measures (NOMS)	Actual % vs Goal %	Actual	Actual %	Goal %	State Avg	Actual vs Goal	
<b>✓</b> S	ocial Support		149	99%	60%	62%	39%	
<b>✓</b> S	itable Living Situation		148	99%	95%	71%	4%	
_ E	mployed	<u> </u>	32	21%	30%	23%	-9%	
O I	mproved/Maintained Function Score	· I	0	0%	75%	35%	-75%	
9	Service Utilization							
		Actual % vs Goal %	Actual	Actual %	Goal %	State Avg	Actual vs Goal	
<b>O</b>	Clients Receiving Services		0	0%	90%	79%	N/A	
9	Service Engagement							
	Outpatient	Actual % vs Goal %	Actual	Actual %	Goal %	State Avg	Actual vs Goal	
2	or more Services within 30 days		0	0%	75%	61%	-75%	

Jul	Aug	Sep	% Months Submitted
			0%
			0%
			0%
1 or mo	re Recor	ds Subr	mitted to DMHAS
			<u> </u>



Reporting Period: July 2023 - September 2023 (Data as of Dec 26, 2023)

## **Program Activity**

Measure	Actual	1 Yr Ago	Variance %	
Unique Clients	115	79	46%	•
Admits	10	15	-33%	•
Discharges	24	3	700%	•
Service Hours	60	59	1%	

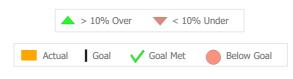
## **Data Submission Quality**

Data Entry	Actual State Avg
✓ Valid NOMS Data	100% 91%
On-Time Periodic	Actual State Avg
✓ 6 Month Updates	67% 55%

#### Discharge Outcomes



	Jul A	ug Sep	% Months Submitted			
Admissions			100%			
Discharges			67%			
Services			100%			
1 or more Records Submitted to DMHAS						



<sup>\*</sup> State Avg based on 75 Active Standard Outpatient Programs

## Connecticut Dept of Mental Health and Addiction Services Program Quality Dashboard

Reporting Period: July 2023 - September 2023 (Data as of Dec 26, 2023)

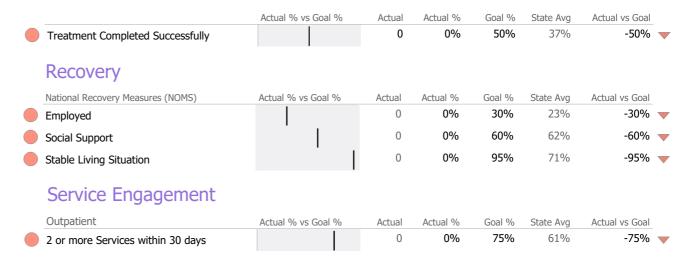
### **Program Activity**

Measure	Actual	1 Yr Ago	Variance %	
Unique Clients	43	31	39%	•
Admits	5	3	67%	•
Discharges	2	2	0%	

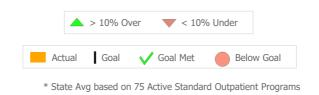
## **Data Submission Quality**

Data Entry	Actual State Avg	
✓ Valid NOMS Data	100%	91%
On-Time Periodic	Actua	l State Avg
6 Month Updates	0%	55%

#### Discharge Outcomes





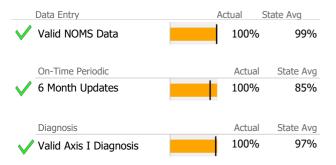


Reporting Period: July 2023 - September 2023 (Data as of Dec 26, 2023)

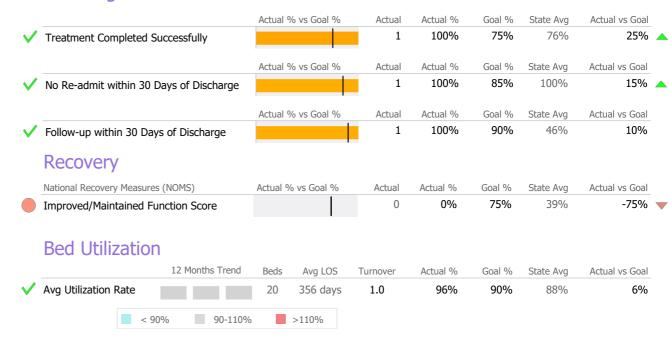
### **Program Activity**

Measure	Actual	1 Yr Ago	Variance %	
Unique Clients	21	22	-5%	
Admits	2	4	-50%	•
Discharges	1	3	-67%	•
Bed Days	1,771	1,682	5%	

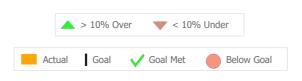
## **Data Submission Quality**



#### Discharge Outcomes







<sup>\*</sup> State Avg based on 37 Active MH Intensive Res. Rehabilitation Programs