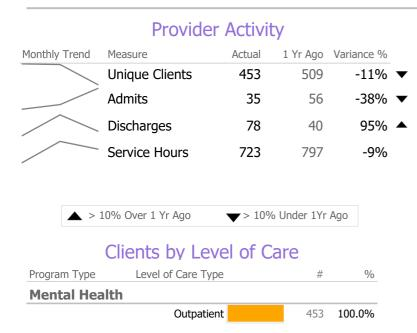
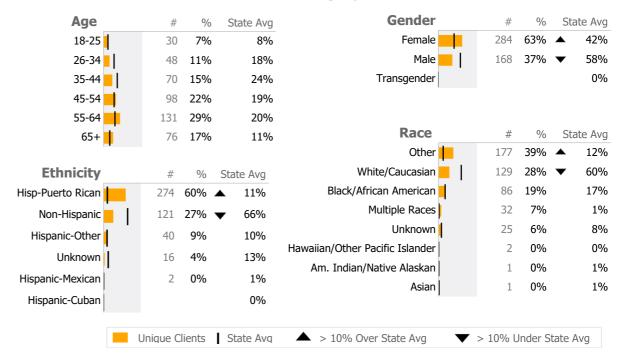
Reporting Period: July 2023 - September 2023 (Data as of Dec 26, 2023)





Client Demographics



Mental Health Outpatient608210

Hartford Behavioral Health

Mental Health - Outpatient - Standard Outpatient

Connecticut Dept of Mental Health and Addiction Services Program Quality Dashboard

Reporting Period: July 2023 - September 2023 (Data as of Dec 26, 2023)

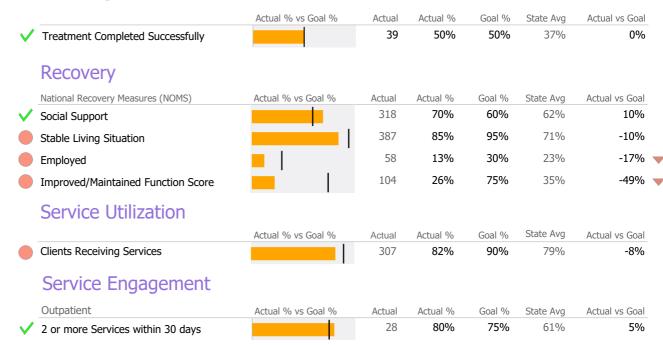
Program Activity

Measure	Actual	1 Yr Ago	Variance %	
Unique Clients	453	509	-11%	•
Admits	35	56	-38%	•
Discharges	78	40	95%	_
Service Hours	723	797	-9%	

Data Submission Quality

Data Entry	Actual State Avg	
Valid NOMS Data	78%	91%
On-Time Periodic	Actual	State Avg
6 Month Updates	31%	55%
Diagnosis	Actual	State Avg
✓ Valid Axis I Diagnosis	100%	97%

Discharge Outcomes



Data Submitted to DMHAS by Month

	Jub		ug Se	ep % Months Submitte	ed_			
Admissions				100	%			
Discharges				100	%			
Services				100	%			
	1 or more Records Submitted to DMHAS							



^{*} State Avg based on 75 Active Standard Outpatient Programs