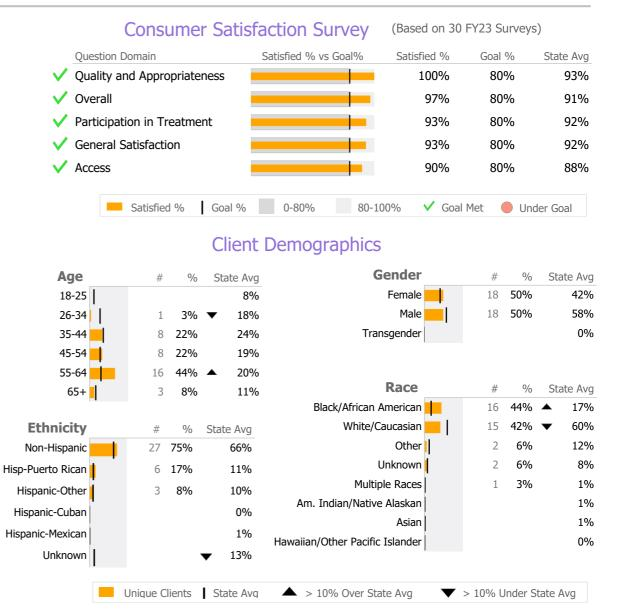
Reporting Period: July 2023 - September 2023 (Data as of Dec 26, 2023)

Provider Activity Monthly Trend Measure Actual 1 Yr Ago Variance % **Unique Clients** 36 34 6% 5 **-100%** ▼ Admits 0% Discharges 1 1 148% 🔺 8 Service Hours 19 0% 368 368 **Bed Days** ▲ > 10% Over 1 Yr Ago ▼ > 10% Under 1Yr Ago Clients by Level of Care Program Type Level of Care Type % **Mental Health** 32 Case Management 88.9% Residential Services 11.1%



2022 PSH

Hands on Hartford

Mental Health - Case Management - Supportive Housing - Scattered Site

Connecticut Dept of Mental Health and Addiction Services Program Quality Dashboard

Reporting Period: July 2023 - September 2023 (Data as of Dec 26, 2023)

Program Activity

Measure	Actual	1 Yr Ago	Variance %	
Unique Clients	18	14	29%	•
Admits	-	4	-100%	•
Discharges	-	-		
Service Hours	-	-		

Recovery

National Recovery Measures (NOMS)	Actual % vs Goal %	Actual	Actual %	Goal %	State Avg	Actual vs Goal
Stable Living Situation		14	78%	85%	85%	-7%

Service Utilization

	Actual % vs Goal %	Actual	Actual %	Goal %	State Avy	Actual Vs Goal	
Clients Receiving Services		0	0%	90%	87%	N/A	

Data Submission Quality

Data Entry	Actual	State Avg
✓ Valid NOMS Data	98%	98%
On-Time Periodic	Actual	State Avg
6 Month Updates	83%	75%

Data Submitted to DMHAS by Month

	Jul	Aug	Sep	% Months Submitted
Admissions				0%
Discharges				0%
Services				33%
	1 or n	nore Reco	rds Subi	mitted to DMHAS



* State Avg based on 118 Active Supportive Housing – Scattered Site Programs

Next Step

Hands on Hartford

Mental Health - Case Management - Supportive Housing - Scattered Site

Connecticut Dept of Mental Health and Addiction Services
Program Quality Dashboard

Goal %

90%

State Avg

87%

Actual vs Goal

10%

Reporting Period: July 2023 - September 2023 (Data as of Dec 26, 2023)

Actual %

100%

Program Activity

Measure	Actual	1 Yr Ago	Variance %	
Unique Clients	4	5	-20%	•
Admits	-	-		
Discharges	-	-		
Service Hours	10	-		

Recovery National Recovery Measures (NOMS) Actual % vs Goal % Actual % vs Goal % Actual % Goal % Stable Living Situation 4 100% 85% 85% 15% Service Utilization

Actual

Actual % vs Goal %

Data Submission Quality



Data Submitted to DMHAS by Month





* State Avg based on 118 Active Supportive Housing – Scattered Site Programs

Clients Receiving Services

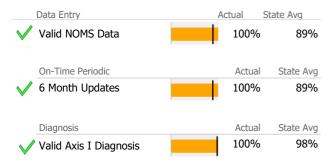
Reporting Period: July 2023 - September 2023 (Data as of Dec 26, 2023)

Mental Health - Residential Services - Supervised Apartments

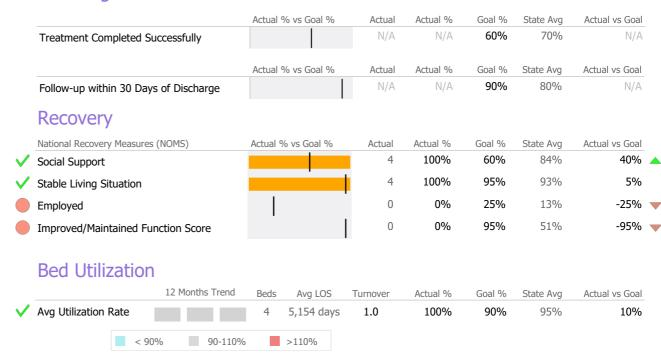
Program Activity

Measure	Actual	1 Yr Ago	Variance %
Unique Clients	4	4	0%
Admits	-	-	
Discharges	-	-	
Bed Days	368	368	0%

Data Submission Quality



Discharge Outcomes



Data Submitted to DMHAS by Month





^{*} State Avg based on 84 Active Supervised Apartments Programs

Social Innovation Fund

Hands on Hartford

Mental Health - Case Management - Supportive Housing - Scattered Site

Connecticut Dept of Mental Health and Addiction Services Program Quality Dashboard

Reporting Period: July 2023 - September 2023 (Data as of Dec 26, 2023)

Program Activity

Measure	Actual	1 Yr Ago	Variance %	
Unique Clients	10	11	-9%	
Admits	-	1	-100%	•
Discharges	1	1	0%	
Service Hours	9	8	13%	•

Recovery

		Actual % vs Goal %	Actual	Actual %	Goal %	State Avg	Actual vs Goal
	Service Utilization						
/	Stable Living Situation		9	90%	85%	85%	5%
	National Recovery Measures (NOMS)	Actual % vs Goal %	Actual	Actual %	Goal %	State Avg	Actual vs Goal

Data Submission Quality

Data Entry	Actual	State Avg
✓ Valid NOMS Data	98%	98%
On-Time Periodic	Actua	I State Avg
6 Month Updates	100%	75%

Data Submitted to DMHAS by Month





* State Avg based on 118 Active Supportive Housing – Scattered Site Programs