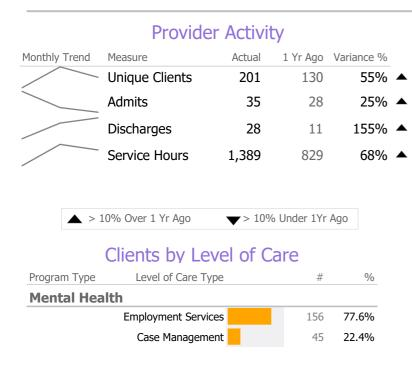
Reporting Period: July 2023 - September 2023 (Data as of Dec 26, 2023)





#### **Gender** Age # State Avg # % State Avg 66% 58% 18-25 **|** 4 2% 8% Male 131 26-34 Female 67 34% 42% 49 24% 18% Transgender 0% 35-44 50 25% 24% 45-54 30 15% 19% 55-64 56 28% 20% **Race** % State Avg 65+ 12 6% 11% White/Caucasian 86 43% 60% 17% **Ethnicity** Black/African American 42% # % State Avg 12% 89% 🔺 Other 20 10% Non-Hispanic 178 66% 3% 1% Multiple Races 8% Hisp-Puerto Rican 17 11% Asian 3 1% 1% Hispanic-Other 4 2% 10% Unknown 0% 8% Hispanic-Mexican 2 1% 1% Am. Indian/Native Alaskan 1% Hispanic-Cuban 0% Hawaiian/Other Pacific Islander 0% Unknown 13%

▲ > 10% Over State Avg

▼ > 10% Under State Avg

Unique Clients State Avg

#### **Employment Services Southeast**

Goodwill of Southern New England

Mental Health - Employment Services - Employment Services

# Connecticut Dept of Mental Health and Addiction Services Program Quality Dashboard

Goal %

90%

State Avg

88%

Actual vs Goal

10%

Reporting Period: July 2023 - September 2023 (Data as of Dec 26, 2023)

Actual %

100%

# **Program Activity**

Measure	Actual	1 Yr Ago	Variance %	
Unique Clients	68	18	278%	•
Admits	16	18	-11%	•
Discharges	16	-		
Service Hours	588	152		

# Recovery

Clients Receiving Services

	National Recovery Measures (NOMS)	Actual % vs Goal %	Actual	Actual %	Goal %	State Avg	Actual vs Goal
<b>/</b>	Employed		25	37%	35%	41%	2%
	Service Utilization						

Actual

52

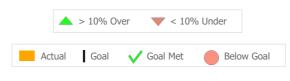
Actual % vs Goal %

# **Data Submission Quality**

Data Entry	Actual State Avg
✓ Valid NOMS Data	99% 94%
On-Time Periodic	Actual State Avg
✓ 6 Month Updates	100% 76%

# Data Submitted to DMHAS by Month Jul Aug Sep Month Months Submitted





<sup>\*</sup> State Avg based on 37 Active Employment Services Programs

#### **IDEA-Work Services New Haven**

Goodwill of Southern New England

Mental Health - Employment Services - Employment Services

# Connecticut Dept of Mental Health and Addiction Services Program Quality Dashboard

Reporting Period: July 2023 - September 2023 (Data as of Dec 26, 2023)

# **Program Activity**

Measure	Actual	1 Yr Ago	Variance %	
Unique Clients	69	65	6%	
Admits	6	6	0%	
Discharges	4	5	<b>-20%</b> ▼	
Service Hours	665	548	21% 🔺	

# Recovery



### **Data Submission Quality**

Data Entry	Actual	State Avg
✓ Valid NOMS Data	97%	6 94%
On-Time Periodic	Actua	al State Avg
6 Month Updates	98%	6 76%

#### Data Submitted to DMHAS by Month





<sup>\*</sup> State Avg based on 37 Active Employment Services Programs

#### SHP-Work Services New Haven 906-271

Goodwill of Southern New England

Mental Health - Employment Services - Employment Services

# Connecticut Dept of Mental Health and Addiction Services Program Quality Dashboard

Reporting Period: July 2023 - September 2023 (Data as of Dec 26, 2023)

# **Program Activity**

Measure	Actual	1 Yr Ago	Variance %	
Unique Clients	20	17	18%	•
Admits	5	1	400%	•
Discharges	-	1	-100%	•
Service Hours	136	129	5%	

# Recovery

	National Recovery Measures (NOMS)	Actual % vs Goal %	Actual	Actual %	Goal %	State Avg	Actual vs Goal
<b>/</b>	Employed		7	35%	35%	41%	0%
	Service Utilization						
		Actual % vs Goal %	Actual	Actual %	Goal %	State Avg	Actual vs Goal
<b>V</b>	Clients Receiving Services		20	100%	90%	88%	10%

#### **Data Submission Quality**

Data Entry	Actual	State Avg
✓ Valid NOMS Data	100%	94%
On-Time Periodic	Actual	State Avg
6 Month Updates	100%	76%

### Data Submitted to DMHAS by Month





<sup>\*</sup> State Avg based on 37 Active Employment Services Programs

Reporting Period: July 2023 - September 2023 (Data as of Dec 26, 2023)

# **Program Activity**

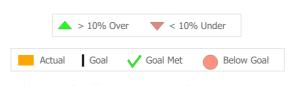
Measure	Actual	1 Yr Ago	Variance %	
Unique Clients	45	30	50%	•
Admits	8	3	167%	•
Discharges	8	5	60%	•
Service Hours	_	_		

# Service Engagement



### Data Submitted to DMHAS by Month





<sup>\*</sup> State Avg based on 52 Active Outreach & Engagement Programs