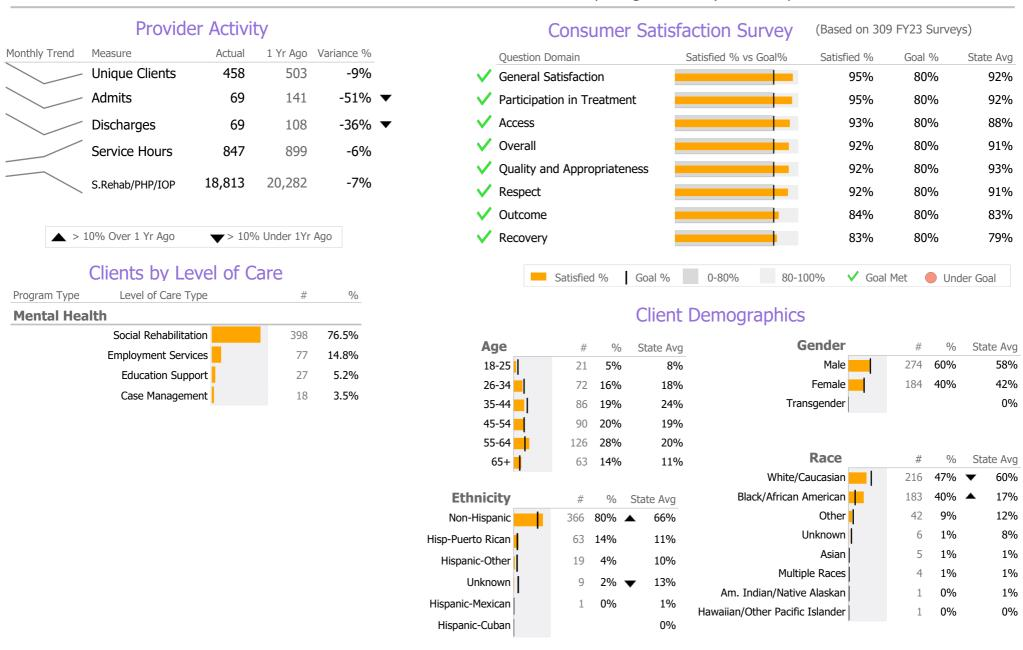
Reporting Period: July 2023 - September 2023 (Data as of Dec 26, 2023)

▲ > 10% Over State Avg

▼ > 10% Under State Avg



Unique Clients State Avg

Fellowship Inn Homeless Voc Srvs 907271

Fellowship Place Inc.

Mental Health - Employment Services - Employment Services

Connecticut Dept of Mental Health and Addiction Services Program Quality Dashboard

Reporting Period: July 2023 - September 2023 (Data as of Dec 26, 2023)

Program Activity

Measure	Actual	1 Yr Ago	Variance %	
Unique Clients	12	10	20%	•
Admits	2	4	-50%	•
Discharges	1	2	-50%	•
Service Hours	43	59	-27%	•

Recovery

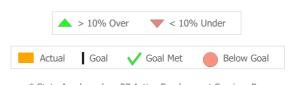
	National Recovery Measures (NOMS)	Actual % vs Goal %	Actual	Actual %	Goal %	State Avg	Actual vs Goal
	Employed		2	17%	35%	41%	-18%
	Service Utilization						
		Actual % vs Goal %	Actual	Actual %	Goal %	State Avg	Actual vs Goal
/	Clients Receiving Services		11	100%	90%	88%	10%

Data Submission Quality

Data Entry	Actual	State Avg
✓ Valid NOMS Data	979	% 94%
On-Time Periodic	Actu	al State Avg
6 Month Updates	670	% 76%







Mental Health - Social Rehabilitation - Social Rehabilitation

Connecticut Dept of Mental Health and Addiction Services Program Quality Dashboard

Reporting Period: July 2023 - September 2023 (Data as of Dec 26, 2023)

Program Activity

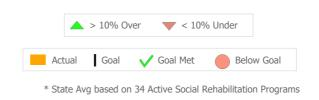
Measure	Actual	1 Yr Ago	Variance %	
Unique Clients	85	142	-40%	•
Admits	17	59	-71%	•
Discharges	21	62	-66%	•
Service Hours	-	-		
Social Rehab/PHP/IOP Days	6,578	7,252	-9%	

Service Utilization



Data Submitted to DMHAS by Month Jul Aug Sep Month Months Submitted





Fellowship Place Commons

Fellowship Place Inc.

Mental Health - Case Management - Supportive Housing - Scattered Site

Connecticut Dept of Mental Health and Addiction Services Program Quality Dashboard

Reporting Period: July 2023 - September 2023 (Data as of Dec 26, 2023)

Program Activity

Measure	Actual	1 Yr Ago	Variance %	
Unique Clients	9	10	-10%	
Admits	1	4	-75%	•
Discharges	-	1	-100%	•
Service Hours	155	167	-7%	

Recovery

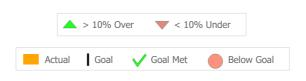
/	Clients Receiving Services		9	100%	90%	87%	10%	
		Actual % vs Goal %	Actual	Actual %	Goal %	State Avg	Actual vs Goal	
	Service Utilization							
V	Stable Living Situation		9	100%	85%	85%	15%	_
	National Recovery Measures (NOMS)	Actual % vs Goal %	Actual	Actual %	Goal %	State Avg	Actual vs Goal	

Data Submission Quality

Data Entry	Actual	State Avg
✓ Valid NOMS Data	100%	98%
On-Time Periodic	Actual	State Avg
6 Month Updates	100%	75%

Data Submitted to DMHAS by Month





* State Avg based on 118 Active Supportive Housing – Scattered Site Programs

Fellowship Place Westville

Fellowship Place Inc.

Mental Health - Case Management - Supportive Housing - Development

Connecticut Dept of Mental Health and Addiction Services
Program Quality Dashboard

Reporting Period: July 2023 - September 2023 (Data as of Dec 26, 2023)

Program Activity

Measure	Actual	1 Yr Ago	Variance %	
Unique Clients	9	9	0%	
Admits	-	1	-100%	•
Discharges	-	-		
Service Hours	275	202	36%	•

Recovery

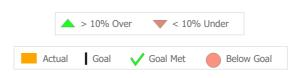


Data Submission Quality

Data Entry	Actual State Avg
Valid NOMS Data	96% 99%
On-Time Periodic	Actual State Avg
6 Month Updates	88% 79%

Data Submitted to DMHAS by Month





* State Avg based on 68 Active Supportive Housing – Development Programs

Reporting Period: July 2023 - September 2023 (Data as of Dec 26, 2023)

Program Activity


Measure	Actual	1 Yr Ago	Variance %
Unique Clients	318	293	9%
Admits	30	39	-23% ▼
Discharges	34	19	79% 🔺
Service Hours	-	-	
Social Rehab/PHP/IOP Days	12,235	13,030	-6%

Service Utilization



Data Submitted to DMHAS by Month Jul Aug Sep Month Months Submitted





Supported Educ - Reg 2 907276

Fellowship Place Inc.

Mental Health - Education Support - Education Support

Connecticut Dept of Mental Health and Addiction Services Program Quality Dashboard

Reporting Period: July 2023 - September 2023 (Data as of Dec 26, 2023)

Program Activity

Measure	Actual	1 Yr Ago	Variance %	
Unique Clients	27	33	-18%	lacktriangle
Admits	6	8	-25%	•
Discharges	2	6	-67%	•
Service Hours	92	191	-52%	•

Recovery

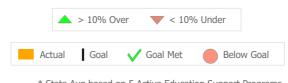
✓	Clients Receiving Services		24	96%	90%	96%	6%
		Actual % vs Goal %	Actual	Actual %	Goal %	State Avg	Actual vs Goal
	Service Utilization						
~	Enrolled in Educational Program		16	59%	35%	72%	24%
	National Recovery Measures (NOMS)	Actual % vs Goal %	Actual	Actual %	Goal %	State Avg	Actual vs Goal

Data Submission Quality

Data Entry	Actual	Sta	ate Avg
✓ Valid NOMS Data	10	00%	100%
On-Time Periodic	Ad	ctual	State Avg
6 Month Updates	7	'5%	95%

Data Submitted to DMHAS by Month

	Jul	Aug :	Sep	% Months Submitted	
Admissions				100%	
Discharges				67%	
Services				100%	
1 or more Records Submitted to DMHAS			mitted to DMHAS		



* State Avg based on 5 Active Education Support Programs

Vocational Services

Fellowship Place Inc.

Mental Health - Employment Services - Employment Services

Connecticut Dept of Mental Health and Addiction Services Program Quality Dashboard

Goal %

90%

88%

Actual vs Goal

6%

Reporting Period: July 2023 - September 2023 (Data as of Dec 26, 2023)

Actual %

96%

Program Activity

Measure	Actual	1 Yr Ago	Variance %	
Unique Clients	66	68	-3%	
Admits	13	26	-50% ▼	
Discharges	11	18	-39% ▼	
Service Hours	282	280	1%	

Recovery National Recovery Measures (NOMS) Actual % vs Goal % Actual % Goal % Actual vs Goal Actual State Avg **Employed** 24 36% 35% 41% 1% Service Utilization State Avg

Actual

53

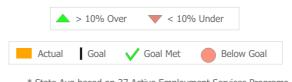
Actual % vs Goal %

Data Submission Quality

Data Entry	Actual	State Avg
✓ Valid NOMS Data	98%	94%
On-Time Periodic	Actua	al State Avg
6 Month Updates	73%	76%

Data Submitted to DMHAS by Month





^{*} State Avg based on 37 Active Employment Services Programs

Clients Receiving Services