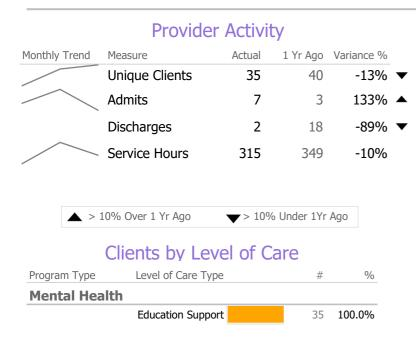
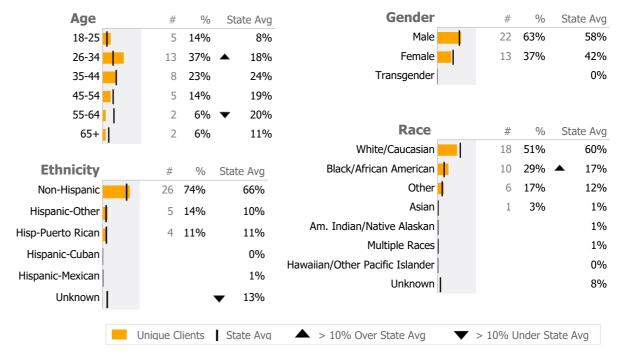
Connecticut Dept of Mental Health and Addiction Services
Provider Quality Dashboard

Reporting Period: July 2023 - September 2023 (Data as of Dec 26, 2023)





Client Demographics



Supported Education 609272

Easter Seals of Capital Region and Eastern CT Mental Health - Education Support - Education Support Connecticut Dept of Mental Health and Addiction Services Program Quality Dashboard

Reporting Period: July 2023 - September 2023 (Data as of Dec 26, 2023)

100%

96%

90%

10%

Program Activity

Measure	Actual	1 Yr Ago	Variance %	
Unique Clients	35	26	35%	•
Admits	7	3	133%	•
Discharges	2	4	-50%	•
Service Hours	315	349	-10%	

Recovery

Clients Receiving Services

	National Recovery Measures (NOMS)	Actual % vs Goal %	Actual	Actual %	Goal %	State Avg	Actual vs Goal
V	Enrolled in Educational Program		26	74%	35%	72%	39% 🔺
	Service Utilization						
		Actual % vs Goal %	Actual	Actual %	Goal %	State Avg	Actual vs Goal

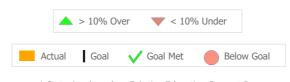
33

Data Submission Quality

Data Entry	Actual	State Avg	
✓ Valid NOMS Data	100%	100%	
On-Time Periodic	Actual	State Avg	
6 Month Updates	100%	95%	

Data Submitted to DMHAS by Month





* State Avg based on 5 Active Education Support Programs