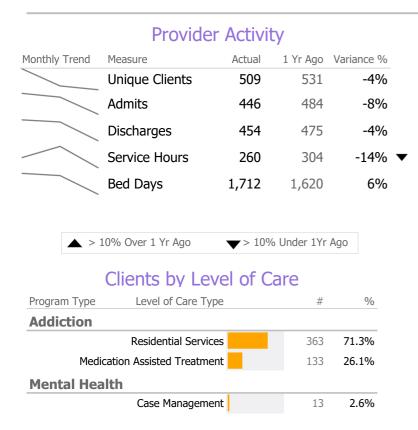
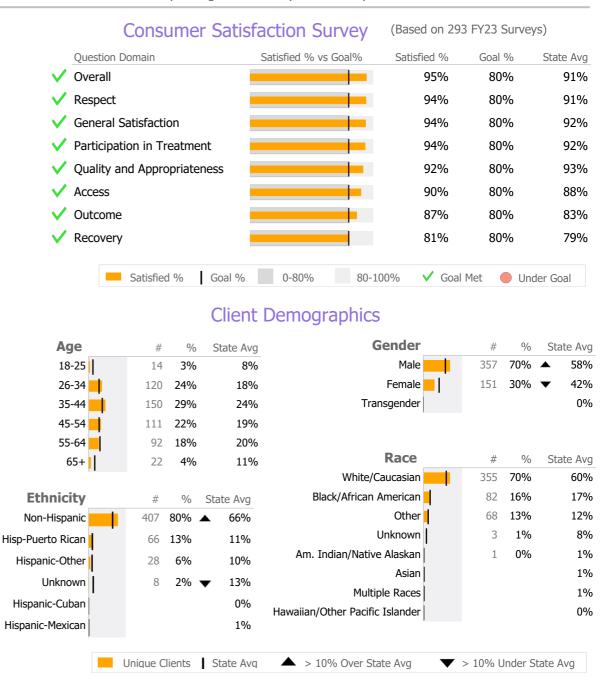
Cornell Scott-Hill Health Corporation

New Haven, CT

Connecticut Dept of Mental Health and Addiction Services
Provider Quality Dashboard

Reporting Period: July 2023 - September 2023 (Data as of Dec 26, 2023)





Homeless Outreach & Engagement

Cornell Scott-Hill Health Corporation

Mental Health - Case Management - Outreach & Engagement

Connecticut Dept of Mental Health and Addiction Services Program Quality Dashboard

Reporting Period: July 2023 - September 2023 (Data as of Dec 26, 2023)

Program Activity

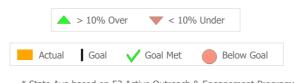
Measure	Actual	1 Yr Ago	Variance %
Unique Clients	13	13	0%
Admits	-	-	
Discharges	-	-	
Service Hours	-	-	

Service Engagement

Homeless Outreach	Actual % vs Goal %	Actual	Actual %	Goal %	State Avg	Actual vs Goal
at least 1 Service within 180 days		0	0%	50%	89%	-50%

Data Submitted to DMHAS by Month

Jul	Aug	Sep	% Months Submitted
			0%
			0%
			0%
1 or mo	ore Recor	ds Subr	nitted to DMHAS
			Jul Aug Sep 1 or more Records Subr



^{*} State Avg based on 52 Active Outreach & Engagement Programs

Addiction - Medication Assisted Treatment - Naltrexone

Program Activity

Measure	Actual	1 Yr Ago	Variance %	
Unique Clients	2	3	-33% ▼	
Admits	-	-		
Discharges	-	-		

Data Submission Quality

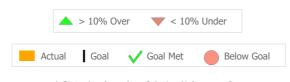
Data Entry	Actual	State Avg
Valid NOMS Data	N/A	100%
Valid TEDS Data	N/A	100%
	•	
On-Time Periodic	Actua	I State Avg
6 Month Updates	0%	15%
Diagnosis	Actua	I State Avg
✓ Valid Axis I Diagnosis	100%	100%

Discharge Outcomes

		Actual % vs Goal %	Actual	Actual %	Goal %	State Avg	Actual vs Goal	
	Treatment Completed Successfully		N/A	N/A	50%	40%	N/A	
	Recovery							
	National Recovery Measures (NOMS)	Actual % vs Goal %	Actual	Actual %	Goal %	State Avg	Actual vs Goal	
V	Abstinence/Reduced Drug Use		2	100%	55%	35%	45%	
V	Not Arrested		2	100%	75%	53%	25%	
V	Stable Living Situation		2	100%	95%	47%	5%	
V	Employed		1	50%	50%	32%	0%	
	Self Help		1	50%	60%	41%	-10%	
	Improved/Maintained Function Score	· [0	0%	75%	19%	-75%	

Data Submitted to DMHAS by Month

	Jul Aug	Sep % Months Submit	ted
Admissions		(0%
Discharges		(0%
	1 or more Record	ds Submitted to DMHAS	



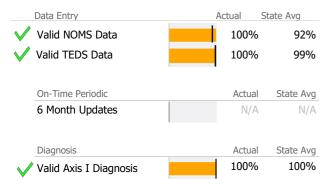
^{*} State Avg based on 6 Active Naltrexone Programs

Reporting Period: July 2023 - September 2023 (Data as of Dec 26, 2023)

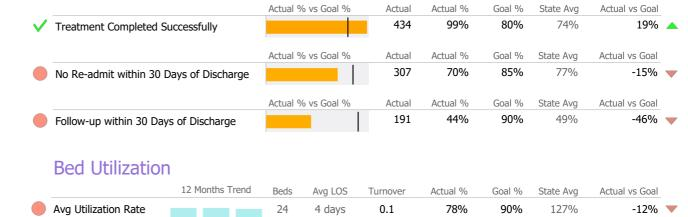
Program Activity

Measure	Actual	1 Yr Ago	Variance %
Unique Clients	363	376	-3%
Admits	439	463	-5%
Discharges	440	464	-5%
Bed Days	1,712	1,620	6%

Data Submission Quality



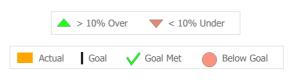
Discharge Outcomes



>110%

Data Submitted to DMHAS by Month





90-110%

^{*} State Avg based on 6 Active Medically Monitored Detox 3.7D Programs

Program Activity

Measure	Actual	1 Yr Ago	Variance %	
Unique Clients	131	141	-7%	
Admits	7	21	-67%	•
Discharges	14	11	27%	•
Service Hours	260	304	-14%	•

Data Submission Quality

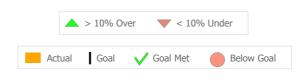
Data Entry	Actual	State Avg
✓ Valid NOMS Data	100%	99%
✓ Valid TEDS Data	100%	57%
On-Time Periodic	Actua	l State Avg
6 Month Updates	100%	41%
Diagnosis	Actua	l State Avg
✓ Valid Axis I Diagnosis	100%	100%

Discharge Outcomes



Data Submitted to DMHAS by Month





^{*} State Avg based on 19 Active Buprenorphine Maintenance Programs