

2

0%

Unique Clients State Avg

0%

▲ > 10% Over State Avg

▼ > 10% Under State Avg

Hispanic-Cuban

#### 3.7 R Medically Monitored Intensive Inpt.

Connecticut Valley Hospital

Addiction - Inpatient Services - NA

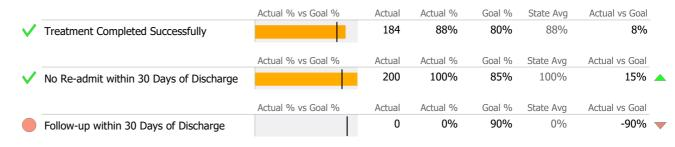
Connecticut Dept of Mental Health and Addiction Services Program Quality Dashboard

Reporting Period: July 2023 - September 2023 (Data as of Dec 20, 2023)

### **Program Activity**

Measure	Actual	1 Yr Ago	Variance %	
Unique Clients	251	190	32% 🔺	•
Admits	23	58	-60% 🔻	•
Discharges	200	147	36% 🔺	•
Transfers - In	173	97	78% 🔺	•
Transfers - Out	8	6	33% 🔺	•
Bed Days	5,320	3,883	37% 🔺	•

### **Discharge Outcomes**



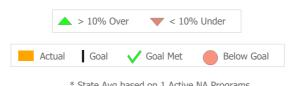
#### **Bed Utilization**





# Data Submitted to DMHAS by Month Jul Aug Sep Month Months Submitted





# 3.7 WM Medically Monitored Withdrawal Management

Connecticut Valley Hospital

Addiction - Inpatient Services - Medically Managed Detox IP

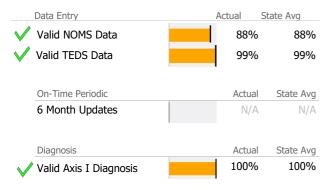
### Connecticut Dept of Mental Health and Addiction Services Program Quality Dashboard

Reporting Period: July 2023 - September 2023 (Data as of Dec 20, 2023)

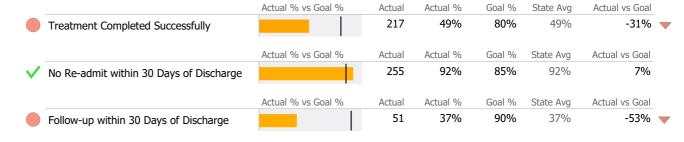
# **Program Activity**

Measure	Actual	1 Yr Ago	Variance %	
Unique Clients	431	196	120%	•
Admits	450	193	133%	•
Discharges	278	119	134%	•
Transfers - Out	166	76	118%	•
Bed Days	2,484	1,086	129%	•

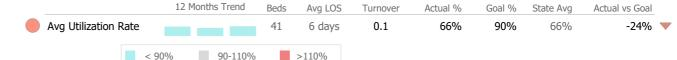
### **Data Submission Quality**



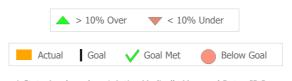
#### Discharge Outcomes



#### **Bed Utilization**







<sup>\*</sup> State Avg based on 1 Active Medically Managed Detox IP Programs

### 4.0 WM Medically Managed Withdrawal Management

Connecticut Valley Hospital

Addiction - Inpatient Services - Medically Managed Detox 4.2

# Connecticut Dept of Mental Health and Addiction Services Program Quality Dashboard

Reporting Period: July 2023 - September 2023 (Data as of Dec 20, 2023)

### **Program Activity**

Measure	Actual	1 Yr Ago	Variance %
Unique Clients	0	27	•
Admits	-	26	-100% 🔻
Discharges	-	6	-100% 🔻

# **Data Submission Quality**

Data Entry		Actual	State Avg
Valid NOMS Data		N/	A 14%
Valid TEDS Data		N/	A 0%
	'		
On-Time Periodic		Actu	al State Avg
6 Month Updates		N/	A N/A

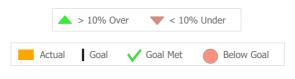
### Discharge Outcomes

	Actual % vs Goal %	Actual	Actual %	Goal %	State Avg	Actual vs Goal
Treatment Completed Successfully		N/A	N/A	80%	0%	N/A
	Actual % vs Goal %	Actual	Actual %	Goal %	State Avg	Actual vs Goal
No Re-admit within 30 Days of Discharge		N/A	N/A	85%	NaN	N/A
	Actual % vs Goal %	Actual	Actual %	Goal %	State Avg	Actual vs Goal
Follow-up within 30 Days of Discharge		N/A	N/A	90%	NaN	N/A

#### **Bed Utilization**

	12 Months Trend	Beds	Avg LOS	Turnover	Actual %	Goal %	State Avg	Actual vs Goal
Avg Utilization Rate		41	N/A	N/A	0%	90%	0%	-90%

	Jul	Aug	Sep	% Months Submitted
Admissions				0%
Discharges				0%
	1 or mo	re Recor	ds Subr	mitted to DMHAS



<sup>\*</sup> State Avg based on 1 Active Medically Managed Detox 4.2 Programs

# **Program Activity**

Measure	Actual	1 Yr Ago	Variance %	
Unique Clients	161	164	-2%	
Admits	20	11	82%	•
Discharges	19	13	46%	•
Transfers - In	2	1	100%	•
Transfers - Out	1	-		
Bed Days	12,772	14,091	-9%	

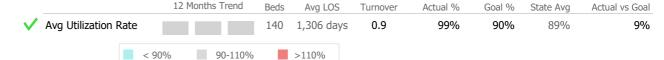
### **Data Submission Quality**

Data Entry	Actual	State Avg
Valid NOMS Data	86%	88%
On-Time Periodic	Actual	State Avg
6 Month Updates	0%	17%
Diagnosis	Actual	State Avg
✓ Valid Axis I Diagnosis	99%	99%

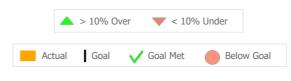
### Discharge Outcomes



#### **Bed Utilization**







<sup>\*</sup> State Avg based on 10 Active Acute Psychiatric Programs

# **Program Activity**

Measure	Actual	1 Yr Ago	Variance %	
Unique Clients	38	26	46% 🔺	•
Admits	1	-		
Discharges	5	-		
Bed Days	3,280	2,392	37% ▲	

### **Data Submission Quality**

Data Entry	Actual	State Avg
Valid NOMS Data	83%	88%
On-Time Periodic	Actual	State Avg
6 Month Updates	0%	17%
Diagnosis	Actual	State Avg
✓ Valid Axis I Diagnosis	100%	99%

### **Discharge Outcomes**



#### **Bed Utilization**







<sup>\*</sup> State Avg based on 10 Active Acute Psychiatric Programs

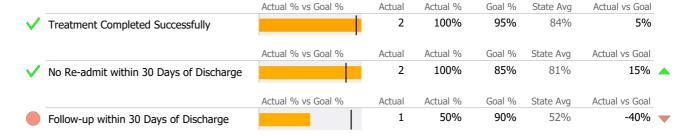
# **Program Activity**

Measure	Actual	1 Yr Ago	Variance %	
Unique Clients	14	13	8%	
Admits	1	1	0%	
Discharges	2	2	0%	
Bed Days	1,233	1,069	15%	•

### **Data Submission Quality**

Data Entry	Actual S	Actual State Avg	
Valid NOMS Data	80%	88%	
On-Time Periodic	Actual	State Avg	
6 Month Updates	0%	17%	
Diagnosis	Actual	State Avg	
✓ Valid Axis I Diagnosis	100%	99%	

### Discharge Outcomes



#### **Bed Utilization**





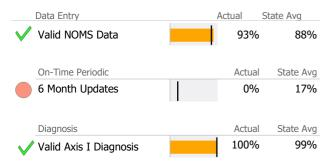


<sup>\*</sup> State Avg based on 10 Active Acute Psychiatric Programs

### **Program Activity**

Measure	Actual	1 Yr Ago	Variance %	
Unique Clients	24	23	4%	
Admits	5	5	0%	
Discharges	3	5	-40%	•
Bed Days	1,876	1,629	15%	•

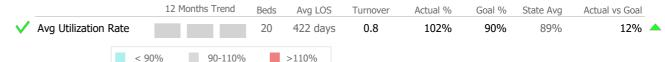
### **Data Submission Quality**



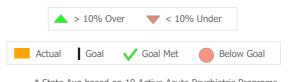
### **Discharge Outcomes**



#### **Bed Utilization**







<sup>\*</sup> State Avg based on 10 Active Acute Psychiatric Programs