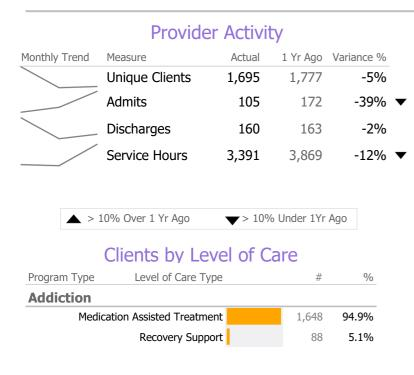
Connecticut Dept of Mental Health and Addiction Services
Provider Quality Dashboard

Reporting Period: July 2023 - September 2023 (Data as of Dec 26, 2023)





Gender Age # State Avg # % State Avg 1,054 62% 58% 18-25 17 1% 8% Male 26-34 Female 635 38% 42% 293 17% 18% 33% Transgender 0% 35-44 564 24% 45-54 23% 19% 384 55-64 307 18% 20% **Race** # % State Avg 65+ 8% 130 11% 1,439 85% White/Caucasian 60% Other **Ethnicity** 122 7% 12% # % State Avg 7% 17% Black/African American 120 Non-Hispanic 1,299 77% 66% 0% 1% Asian 6 Hisp-Puerto Rican 166 10% 11% Am. Indian/Native Alaskan 0% 1% Hispanic-Other 8% 10% 130 Hawaiian/Other Pacific Islander 3 0% 0% Unknown | 99 6% 13% Unknown 1 0% 8% Hispanic-Mexican 0% 1% 1 Multiple Races 1% Hispanic-Cuban 0%

▲ > 10% Over State Avg

▼ > 10% Under State Avg

Unique Clients State Avg

Dnbry MM 1.3 051723

Connecticut Counseling Centers Inc.

Addiction - Medication Assisted Treatment - Methadone Maintenance

Connecticut Dept of Mental Health and Addiction Services Program Quality Dashboard

Reporting Period: July 2023 - September 2023 (Data as of Dec 26, 2023)

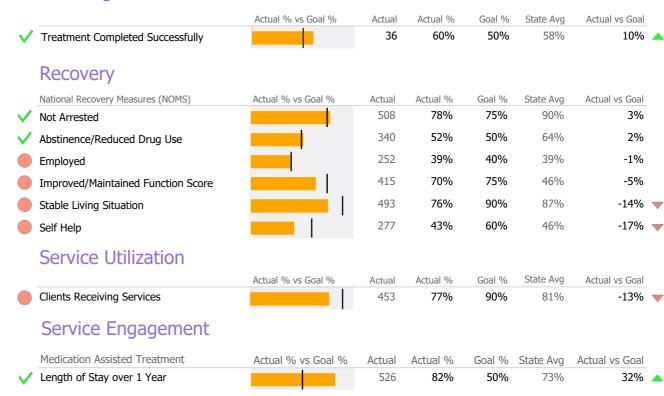
Program Activity

Measure	Actual	1 Yr Ago	Variance %	
Unique Clients	643	700	-8%	
Admits	43	62	-31%	•
Discharges	60	63	-5%	
Service Hours	1,391	992	40%	•

Data Submission Quality

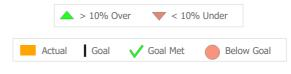
Data Entry	Actual	State Avg
✓ Valid NOMS Data	100	% 99%
✓ Valid TEDS Data	100	% 99%
	•	
On-Time Periodic	Acti	ual State Avg
6 Month Updates	74	% 81%
Diagnosis	Actu	ual State Avg
✓ Valid Axis I Diagnosis	100	% 100%

Discharge Outcomes



Data Submitted to DMHAS by Month

	Ju	l Aug	Sep	% Months Submitted	
Admissions				100%	
Discharges				100%	
Services				100%	
	1 or	more Reco	rds Sub	omitted to DMHAS	



^{*} State Avg based on 37 Active Methadone Maintenance Programs

Reporting Period: July 2023 - September 2023 (Data as of Dec 26, 2023)

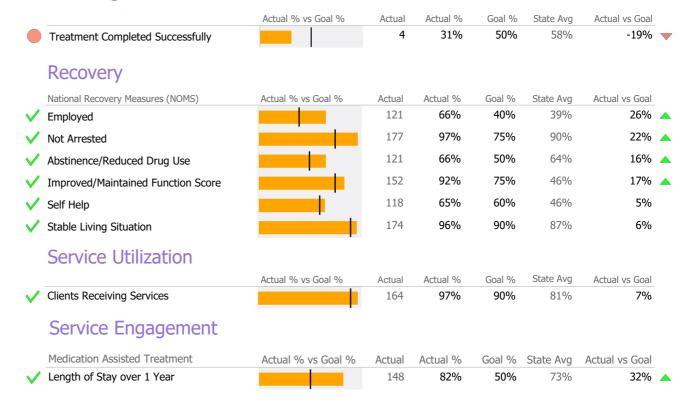
Program Activity

Measure	Actual	1 Yr Ago	Variance %	
Unique Clients	180	193	-7%	
Admits	10	11	-9%	
Discharges	13	16	-19%	•
Service Hours	745	498	50%	•

Data Submission Quality

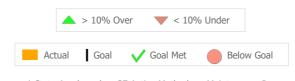
Data Entry	Actual	State Avg
Valid NOMS Data	100%	99%
✓ Valid TEDS Data	100%	99%
On-Time Periodic	Actual	State Avg
6 Month Updates	97%	81%
Diagnosis	Actual	State Avg
✓ Valid Axis I Diagnosis	100%	100%

Discharge Outcomes



Data Submitted to DMHAS by Month

Data	Jul	Aug	Sep	% Months Submitted
Admissions				100%
Discharges				100%
Services				100%
	1 or mor	e Record	ls Sub	omitted to DMHAS



^{*} State Avg based on 37 Active Methadone Maintenance Programs

Reporting Period: July 2023 - September 2023 (Data as of Dec 26, 2023)

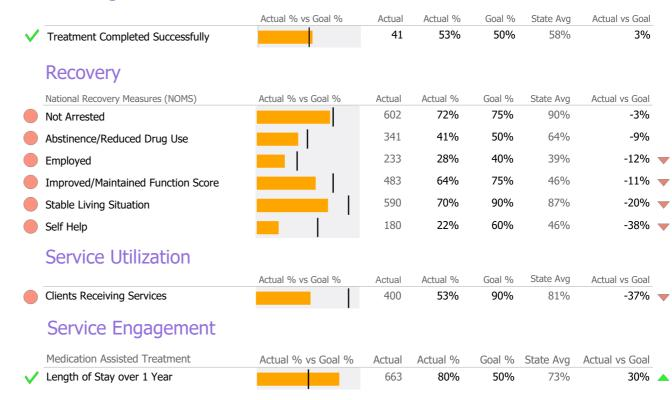
Program Activity

Measure	Actual	1 Yr Ago	Variance %	
Unique Clients	830	859	-3%	
Admits	49	69	-29%	•
Discharges	77	79	-3%	
Service Hours	1,212	2,342	-48%	•

Data Submission Quality


Data Entry	Actual	State Avg
✓ Valid NOMS Data	100%	99%
✓ Valid TEDS Data	100%	99%
On-Time Periodic	Actual	State Avg
6 Month Updates	61%	81%
Diagnosis	Actual	State Avg
✓ Valid Axis I Diagnosis	100%	100%

Discharge Outcomes



Data Submitted to DMHAS by Month

	Jul	Aug	Sep	% Months Submitted
Admissions				100%
Discharges				100%
Services				100%
	1 or more	e Records	s Sub	mitted to DMHAS



^{*} State Avg based on 37 Active Methadone Maintenance Programs