Satisfied %

(Based on 258 FY23 Surveys)

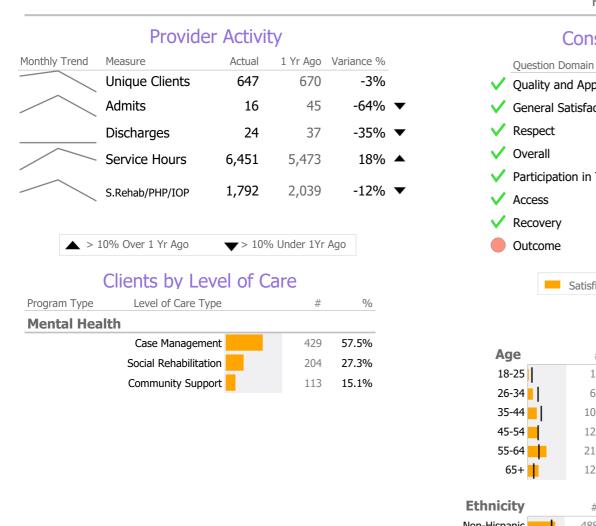
Goal %

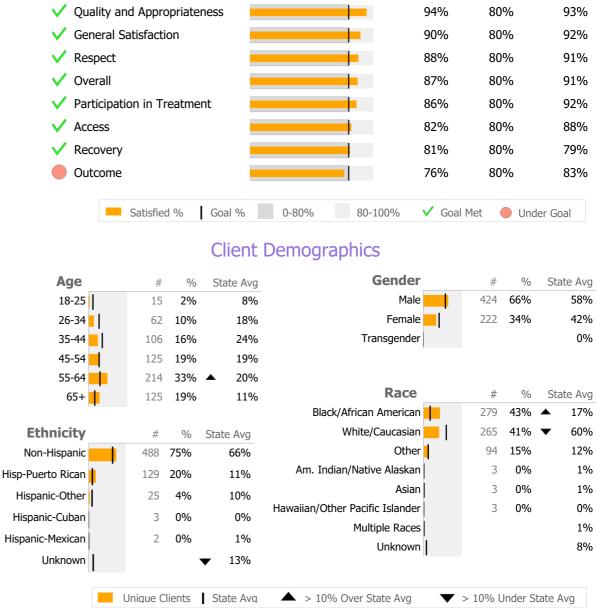
State Avg

Reporting Period: July 2023 - September 2023 (Data as of Dec 26, 2023)

Satisfied % vs Goal%

Consumer Satisfaction Survey





BOS 134

Chrysalis Center Inc.

Mental Health - Case Management - Supportive Housing - Scattered Site

Connecticut Dept of Mental Health and Addiction Services Program Quality Dashboard

Reporting Period: July 2023 - September 2023 (Data as of Dec 26, 2023)

Program Activity

Measure	Actual	1 Yr Ago	Variance %	
Unique Clients	55	53	4%	
Admits	-	1	-100%	•
Discharges	1	-		
Service Hours	471	386	22%	•

Recovery

	National Recovery Measures (NOMS)	Actual % vs Goal %	Actual	Actual %	Goal %	State Avg	Actual vs Goal
	Stable Living Situation		46	84%	85%	85%	-1%
	Service Utilization						
		Actual % vs Goal %	Actual	Actual %	Goal %	State Avg	Actual vs Goal
/	Clients Receiving Services		52	96%	90%	87%	6%

Data Submission Quality

Data Entry	Actual	State Avg
✓ Valid NOMS Data	1009	% 98%
On-Time Periodic	Actu	al State Avg
6 Month Updates	669	6 75%

Data Submitted to DMHAS by Month Jul Aug Sep Month Months Submitted





BOS 193 Units Hartford Suburbs

Chrysalis Center Inc.

Mental Health - Case Management - Supportive Housing - Scattered Site

Connecticut Dept of Mental Health and Addiction Services Program Quality Dashboard

Reporting Period: July 2023 - September 2023 (Data as of Dec 26, 2023)

Program Activity

Measure	Actual	1 Yr Ago	Variance %	
Unique Clients	20	22	-9%	
Admits	-	-		
Discharges	-	1	-100% ▼	
Service Hours	219	145	51% 🔺	

Recovery

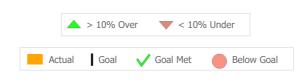


Data Submission Quality

Data Entry	Actual	State Avg
✓ Valid NOMS Data	100%	98%
On-Time Periodic	Actua	al State Avg
6 Month Updates	95%	75%

Data Submitted to DMHAS by Month





BOS 193 Units Meriden

Chrysalis Center Inc.

Mental Health - Case Management - Supportive Housing - Scattered Site

Connecticut Dept of Mental Health and Addiction Services Program Quality Dashboard

Reporting Period: July 2023 - September 2023 (Data as of Dec 26, 2023)

Program Activity

Measure	Actual	1 Yr Ago	Variance %
Unique Clients	13	14	-7%
Admits	-	-	
Discharges	-	-	
Service Hours	47	109	-57% 🔻

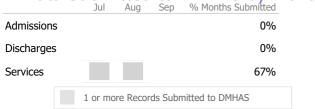
Recovery

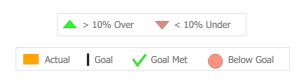
/	Clients Receiving Services		13	100%	90%	87%	10%	
		Actual % vs Goal %	Actual	Actual %	Goal %	State Avg	Actual vs Goal	
	Service Utilization							
	Stable Living Situation		8	62%	85%	85%	-23%	_
	National Recovery Measures (NOMS)	Actual % vs Goal %	Actual	Actual %	Goal %	State Avg	Actual vs Goal	

Data Submission Quality

Data Entry	Actu	ual S	tate Avg
✓ Valid NOMS Data		100%	98%
On-Time Periodic		Actual	State Avg
6 Month Updates		23%	75%

Data Submitted to DMHAS by Month





BOS 193 Units New Britain

Chrysalis Center Inc.

Mental Health - Case Management - Supportive Housing - Scattered Site

Connecticut Dept of Mental Health and Addiction Services
Program Quality Dashboard

Reporting Period: July 2023 - September 2023 (Data as of Dec 26, 2023)

Program Activity

Measure	Actual	1 Yr Ago	Variance %	
Unique Clients	28	29	-3%	
Admits	-	1	-100%	•
Discharges	-	1	-100%	•
Service Hours	285	74		


Recovery

/	Clients Receiving Services		28	100%	90%	87%	10%	
		Actual % vs Goal %	Actual	Actual %	Goal %	State Avg	Actual vs Goal	
	Service Utilization							
/	Stable Living Situation		27	96%	85%	85%	11%	_
	National Recovery Measures (NOMS)	Actual % vs Goal %	Actual	Actual %	Goal %	State Avg	Actual vs Goal	

Data Submission Quality

Data Entry	Actual	State Avg
✓ Valid NOMS Data	100%	% 98%
On-Time Periodic	Actua	al State Avg
6 Month Updates	68%	6 75%

Data Submitted to DMHAS by Month





Connecticut Dept of Mental Health and Addiction Services
Program Quality Dashboard

Mental Health - Case Management - Supportive Housing - Scattered Site

Reporting Period: July 2023 - September 2023 (Data as of Dec 26, 2023)

Program Activity

Measure	Actual	1 Yr Ago	Variance %	
Unique Clients	16	17	-6%	
Admits	-	1	-100%	•
Discharges	-	1	-100%	•
Service Hours	190	147	29%	•

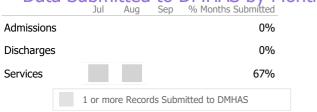
Recovery

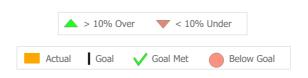
	National Recovery Measures (NOMS)	Actual % vs Goal %	Actual	Actual %	Goal %	State Avg	Actual vs Goal
V	Stable Living Situation		15	94%	85%	85%	9%
	Service Utilization						
		Actual % vs Goal %	Actual	Actual %	Goal %	State Avg	Actual vs Goal
. /	Clients Receiving Services		16	100%	90%	87%	10%

Data Submission Quality

Data Entry	Actual	State Avg
Valid NOMS Data	N/A	98%
On-Time Periodic	Actual	State Avg
6 Month Updates	0%	75%

Data Submitted to DMHAS by Month





Community Integration Services

Chrysalis Center Inc.

Mental Health - Case Management - Supportive Housing - Scattered Site

Connecticut Dept of Mental Health and Addiction Services Program Quality Dashboard

Reporting Period: July 2023 - September 2023 (Data as of Dec 26, 2023)

Program Activity

Measure	Actual	1 Yr Ago	Variance %
Unique Clients	24	26	-8%
Admits	-	-	
Discharges	1	1	0%
Service Hours	108	138	-22% 🔻

Recovery

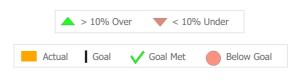
	National Recovery Measures (NOMS)	Actual % VS Goal %	Actual	Actual %	Goal %	State Avg	Actual Vs Goal	
V	Stable Living Situation		23	96%	85%	85%	11%	_
	Service Utilization							
		Actual % vs Goal %	Actual	Actual %	Goal %	State Avg	Actual vs Goal	
V	Clients Receiving Services		22	96%	90%	87%	6%	

Data Submission Quality

Data Entry	Actual S	State Avg
Valid NOMS Data	97%	98%
On-Time Periodic	Actual	State Avg
6 Month Updates	48%	75%

Data Submitted to DMHAS by Month





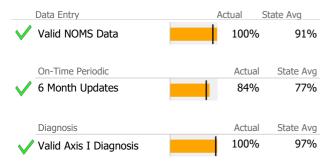
Connecticut Dept of Mental Health and Addiction Services Program Quality Dashboard

Reporting Period: July 2023 - September 2023 (Data as of Dec 26, 2023)

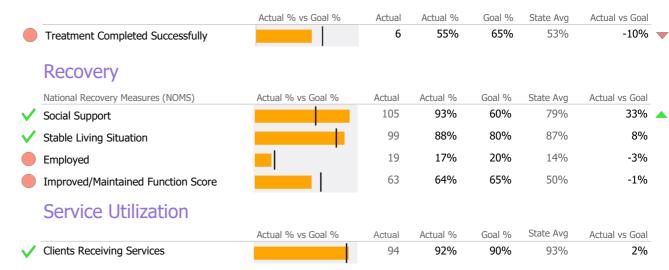
Program Activity

Measure	Actual	1 Yr Ago	Variance %	
Unique Clients	113	109	4%	
Admits	8	7	14%	•
Discharges	11	13	-15%	•
Service Hours	1,062	876	21%	•

Data Submission Quality

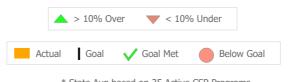


Discharge Outcomes



Data Submitted to DMHAS by Month





^{*} State Avg based on 35 Active CSP Programs

Cosgrove Commons 294

Chrysalis Center Inc.

Mental Health - Case Management - Supportive Housing - Development

Connecticut Dept of Mental Health and Addiction Services Program Quality Dashboard

Reporting Period: July 2023 - September 2023 (Data as of Dec 26, 2023)

Program Activity

Measure	Actual	1 Yr Ago	Variance %	
Unique Clients	23	23	0%	
Admits	-	3	-100%	•
Discharges	-	1	-100%	•
Service Hours	389	211	85%	•

Recovery

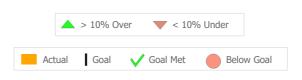
	National Recovery Measures (NOMS)	Actual % vs Goal %	Actual	Actual %	Goal %	State Avg	Actual vs Goal
V	Stable Living Situation		21	91%	85%	91%	6%
	Service Utilization						
		Actual % vs Goal %	Actual	Actual %	Goal %	State Avg	Actual vs Goal
. /	Clients Receiving Services		23	100%	90%	94%	10%

Data Submission Quality

Data Entry	Actual	State Avg
✓ Valid NOMS Data	100%	99%
On-Time Periodic	Actual	State Avg
6 Month Updates	91%	79%

Data Submitted to DMHAS by Month





* State Avg based on 68 Active Supportive Housing - Development Programs

FUSE 602557

Chrysalis Center Inc.

Mental Health - Case Management - Supportive Housing - Scattered Site

Connecticut Dept of Mental Health and Addiction Services
Program Quality Dashboard

Reporting Period: July 2023 - September 2023 (Data as of Dec 26, 2023)

Program Activity

Measure	Actual	1 Yr Ago	Variance %	
Unique Clients	24	28	-14%	\blacksquare
Admits	-	1	-100%	•
Discharges	-	1	-100%	•
Service Hours	219	58		

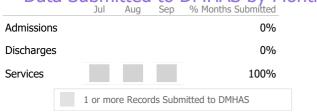
Recovery

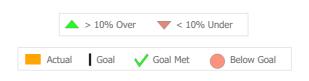


Data Submission Quality

Data Entry	Actual	State Avg
Valid NOMS Data	90%	6 98%
On-Time Periodic	Actua	al State Avg
6 Month Updates	42%	6 75%

Data Submitted to DMHAS by Month





Hudson View Commons

Chrysalis Center Inc.

Mental Health - Case Management - Supportive Housing - Development

Connecticut Dept of Mental Health and Addiction Services Program Quality Dashboard

Reporting Period: July 2023 - September 2023 (Data as of Dec 26, 2023)

93%

90%

94%

3%

Program Activity

Measure	Actual	1 Yr Ago	Variance %
Unique Clients	14	14	0%
Admits	1	-	
Discharges	-	-	
Service Hours	84	154	-45% ▼

Recovery

Clients Receiving Services

	National Recovery Measures (NOMS)	Actual % vs Goal %	Actual	Actual %	Goal %	State Avg	Actual vs Goal	
V	Stable Living Situation		14	100%	85%	91%	15%	_
	Service Utilization							
		Actual % vs Goal %	Actual	Actual %	Goal %	State Avg	Actual vs Goal	

13

Data Submission Quality

Data Entry	Actual	State Avg
✓ Valid NOMS Data	1000	% 99%
On-Time Periodic	Actu	al State Avg
6 Month Updates	770	% 79%

Data Submitted to DMHAS by Month





^{*} State Avg based on 68 Active Supportive Housing – Development Programs

Legion Court

Chrysalis Center Inc.

Mental Health - Case Management - Supportive Housing - Development

Connecticut Dept of Mental Health and Addiction Services
Program Quality Dashboard

Reporting Period: July 2023 - September 2023 (Data as of Dec 26, 2023)

Program Activity

Measure	Actual	1 Yr Ago	Variance %
Unique Clients	7	7	0%
Admits	-	-	
Discharges	-	-	
Service Hours	14	63	-78%

R	ec	O	ve	ry
---	----	---	----	----

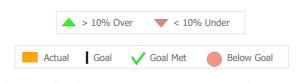
	Clients Receiving Services	Actual 70 VS Goal 70	Actual	86%	90%	94%	-4%	
		Actual % vs Goal %	Actual	Actual %	Goal %	State Avg	Actual vs Goal	
	Service Utilization							
V	Stable Living Situation		7	100%	85%	91%	15%	_
	National Recovery Measures (NOMS)	Actual % vs Goal %	Actual	Actual %	Goal %	State Avg	Actual vs Goal	

Data Submission Quality

Data Entry	Actual S	State Avg
✓ Valid NOMS Data	100%	99%
On-Time Periodic	Actual	State Avg
6 Month Updates	57%	79%

Data Submitted to DMHAS by Month





st State Avg based on 68 Active Supportive Housing – Development Programs

Liberty Gardens

Chrysalis Center Inc.

Mental Health - Case Management - Supportive Housing - Development

Connecticut Dept of Mental Health and Addiction Services
Program Quality Dashboard

Reporting Period: July 2023 - September 2023 (Data as of Dec 26, 2023)

Program Activity

Measure	Actual	1 Yr Ago	Variance %	
Unique Clients	10	9	11%	•
Admits	-	1	-100%	•
Discharges	-	1	-100%	•
Service Hours	32	63	-48%	•

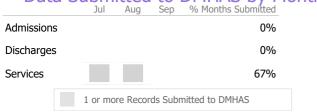
Recovery

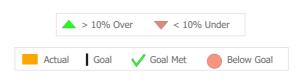


Data Submission Quality

Data Entry	Actual	State Avg
✓ Valid NOMS Data	100%	99%
On-Time Periodic	Actual	State Avg
6 Month Updates	50%	79%

Data Submitted to DMHAS by Month





* State Avg based on 68 Active Supportive Housing – Development Programs

Next Steps Supp. Housing602552

Chrysalis Center Inc.

Mental Health - Case Management - Supportive Housing - Scattered Site

Connecticut Dept of Mental Health and Addiction Services Program Quality Dashboard

Reporting Period: July 2023 - September 2023 (Data as of Dec 26, 2023)

Program Activity

Measure	Actual	1 Yr Ago	Variance %
Unique Clients	8	8	0%
Admits	-	-	
Discharges	-	-	
Service Hours	63	79	-21% 🔻

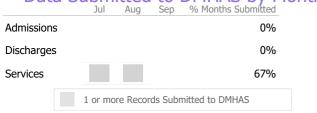
Recovery

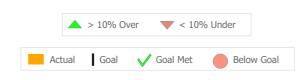
/	Clients Receiving Services		8	100%	90%	87%	10%	
		Actual % vs Goal %	Actual	Actual %	Goal %	State Avg	Actual vs Goal	
	Service Utilization							
\	Stable Living Situation		8	100%	85%	85%	15%	<u> </u>
	National Recovery Measures (NOMS)	Actual % vs Goal %	Actual	Actual %	Goal %	State Avg	Actual vs Goal	

Data Submission Quality

Data Entry	Actual	State Avg
Valid NOMS Data	90%	98%
On-Time Periodic	Actua	l State Avg
√ 6 Month Updates	75%	75%

Data Submitted to DMHAS by Month





Oxoboxy Lofts

Chrysalis Center Inc.

Mental Health - Case Management - Supportive Housing - Development

Connecticut Dept of Mental Health and Addiction Services Program Quality Dashboard

N/A 🔻

Reporting Period: July 2023 - September 2023 (Data as of Dec 26, 2023)

N/A

90%

94%

N/A

Program Activity

Measure	Actual	1 Yr Ago	Variance %
Unique Clients	0		
Admits	-	-	
Discharges	-	-	
Service Hours	_	_	

Recove	ry
--------	----

Clients Receiving Services

National Recovery Measures (NOMS)	Actual % vs Goal %	Actual	Actual %	Goal %	State Avg	Actual vs Goal
Stable Living Situation		N/A	N/A	85%	91%	-85%
Service Utilization						
	Actual % vs Goal %	Actual	Actual %	Goal %	State Avg	Actual vs Goal

Data Submission Quality

Data Entry	Actual State Avg
Valid NOMS Data	N/A 99%
On-Time Periodic	Actual State Avg
6 Month Updates	N/A 79%

Data Submitted to DMHAS by Month





* State Avg based on 68 Active Supportive Housing - Development Programs

Patriot's Landing 553

Chrysalis Center Inc.

Mental Health - Case Management - Supportive Housing - Development

Connecticut Dept of Mental Health and Addiction Services
Program Quality Dashboard

Reporting Period: July 2023 - September 2023 (Data as of Dec 26, 2023)

Program Activity

Measure	Actual	1 Yr Ago	Variance %	
Unique Clients	6	5	20%	•
Admits	-	-		
Discharges	1	1	0%	
Service Hours	15	23	-35%	•

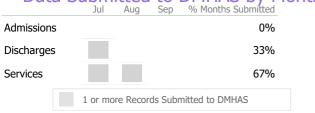
Recovery

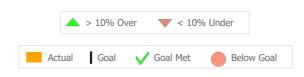
/	Clients Receiving Services		5	100%	90%	94%	10%	
		Actual % vs Goal %	Actual	Actual %	Goal %	State Avg	Actual vs Goal	
	Service Utilization							
/	Stable Living Situation		6	100%	85%	91%	15%	_
	National Recovery Measures (NOMS)	Actual % vs Goal %	Actual	Actual %	Goal %	State Avg	Actual vs Goal	

Data Submission Quality

Data Entry	Ac	tual	State Avg
✓ Valid NOMS Data		100%	99%
On-Time Periodic		Actual	State Avg
6 Month Updates		67%	79%

Data Submitted to DMHAS by Month





* State Avg based on 68 Active Supportive Housing – Development Programs

Project HEARRT 602551

Chrysalis Center Inc.

Mental Health - Case Management - Supportive Housing - Scattered Site


Connecticut Dept of Mental Health and Addiction Services
Program Quality Dashboard

Reporting Period: July 2023 - September 2023 (Data as of Dec 26, 2023)

Program Activity

Measure	Actual	1 Yr Ago	Variance %	
Unique Clients	121	141	-14%	•
Admits	1	12	-92%	•
Discharges	3	2	50%	•
Service Hours	828	603	37%	•

Recovery



Data Submission Quality

Data Entry	Actual	State Avg
✓ Valid NOMS Data	999	% 98%
On-Time Periodic	Actu	al State Avg
6 Month Updates	719	% 75%

Data Submitted to DMHAS by Month





Recovery Empowerment Svs602284

Chrysalis Center Inc.

Mental Health - Social Rehabilitation - Social Rehabilitation

Connecticut Dept of Mental Health and Addiction Services Program Quality Dashboard

Reporting Period: July 2023 - September 2023 (Data as of Dec 26, 2023)

Program Activity

Measure	Actual	1 Yr Ago	Variance %	
Unique Clients	204	202	1%	
Admits	3	16	-81%	•
Discharges	5	12	-58%	•
Service Hours	2,003	1,981	1%	
Social Rehab/PHP/IOP Days	1,792	2,039	-12%	•

Service Utilization



Data Submitted to DMHAS by Month Jul Aug Sep Month Months Submitted





SHP VSS 602555

Chrysalis Center Inc.

Mental Health - Case Management - Supportive Housing - Scattered Site

Connecticut Dept of Mental Health and Addiction Services Program Quality Dashboard

Reporting Period: July 2023 - September 2023 (Data as of Dec 26, 2023)

Program Activity

Measure	Actual	1 Yr Ago	Variance %	
Unique Clients	25	26	-4%	
Admits	-	-		
Discharges	-	2	-100%	•
Service Hours	28	126	-77%	•

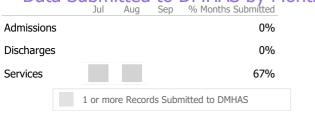
Recovery

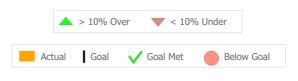
N	lational Recovery Measures (NOMS)	Actual % vs Goal %	Actual	Actual %	Goal %	State Avg	Actual vs Goal	
	Stable Living Situation		25	100%	85%	85%	15%	•
9	Service Utilization							
		Actual % vs Goal %	Actual	Actual %	Goal %	State Avg	Actual vs Goal	
	Clients Receiving Services		15	60%	90%	87%	-30%	_

Data Submission Quality

Data Entry	Actual State Avg
✓ Valid NOMS Data	100% 98%
On-Time Periodic	Actual State Avg
6 Month Updates	38% 75%

Data Submitted to DMHAS by Month





Victory Gardens 295

Chrysalis Center Inc.

Mental Health - Case Management - Supportive Housing - Development

Connecticut Dept of Mental Health and Addiction Services Program Quality Dashboard

Reporting Period: July 2023 - September 2023 (Data as of Dec 26, 2023)

Program Activity

Measure	Actual	1 Yr Ago	Variance %	
Unique Clients	35	34	3%	
Admits	3	2	50%	•
Discharges	2	-		
Service Hours	393	239	64%	•

Recovery

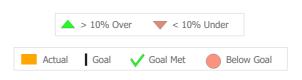
	National Recovery Measures (NOMS)	Actual % vs Goal %	Actual	Actual %	Goal %	State Avg	Actual vs Goal
V	Stable Living Situation		33	94%	85%	91%	9%
	Service Utilization						
		Actual % vs Goal %	Actual	Actual %	Goal %	State Avg	Actual vs Goal
/	Clients Receiving Services		33	100%	90%	94%	10%

Data Submission Quality

Data Entry	Actual State Avg			
✓ Valid NOMS Data	100%	6 99%		
On-Time Periodic	Actua	al State Avg		
6 Month Updates	97%	6 79%		

Data Submitted to DMHAS by Month





* State Avg based on 68 Active Supportive Housing – Development Programs