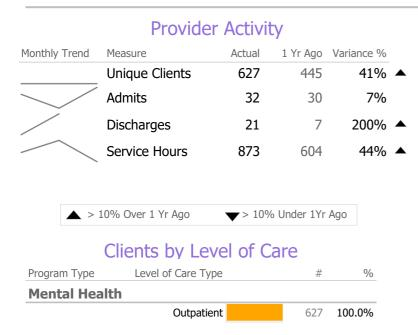
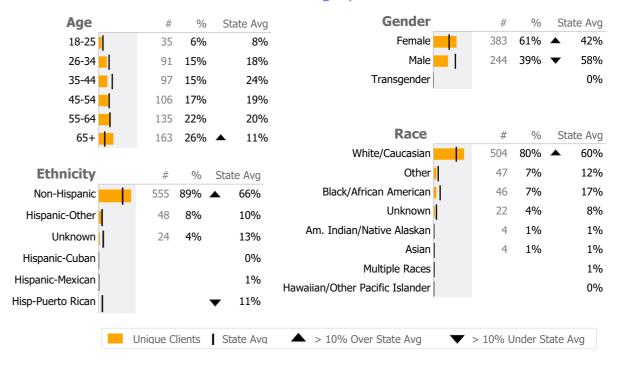
Reporting Period: July 2023 - September 2023 (Data as of Dec 26, 2023)





Client Demographics



326 Washington St. OP 401-210

Backus Hospital

Mental Health - Outpatient - Standard Outpatient

Connecticut Dept of Mental Health and Addiction Services Program Quality Dashboard

Reporting Period: July 2023 - September 2023 (Data as of Dec 26, 2023)

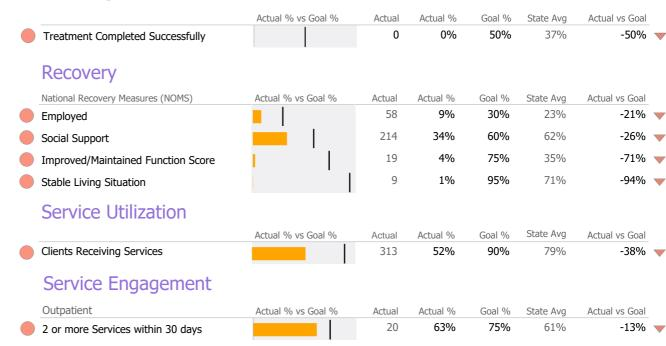
Program Activity

Measure	Actual	1 Yr Ago	Variance %	
Unique Clients	627	445	41%	•
Admits	32	30	7%	
Discharges	21	7	200%	•
Service Hours	873	604	44%	•

Data Submission Quality

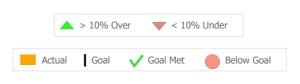
Data Entry	Actual S	State Avg
Valid NOMS Data	44%	91%
On-Time Periodic	Actual	State Avg
6 Month Updates	37%	55%
Diagnosis	Actual	State Avg
✓ Valid Axis I Diagnosis	99%	97%

Discharge Outcomes



Data Submitted to DMHAS by Month

	Ju	Jul	Aug	Sep	% Months Submitted	Offici		
Admissions					100%			
Discharges					67%			
Services					100%			
	1 or more Records Submitted to DMHAS							



^{*} State Avg based on 75 Active Standard Outpatient Programs