
Reporting Period: July 2022 - June 2023 (Data as of Sep 25, 2023)

Provider Activity Actual 1 Yr Ago Variance % Monthly Trend Measure **Unique Clients** 293 303 -3% Admits 57 43 33% 🔺 60 67 Discharges -10% Service Hours 2,377 4% 2,283 ▲ > 10% Over 1 Yr Ago > 10% Under 1Yr Ago Clients by Level of Care Program Type Level of Care Type % **Mental Health** 293 100.0% Outpatient



Client Demographics



Outpatient Services

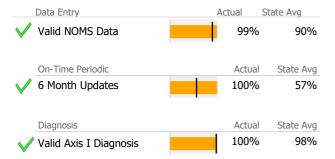
Yale University-Behavioral Health Mental Health - Outpatient - Standard Outpatient Connecticut Dept of Mental Health and Addiction Services Program Quality Dashboard

Reporting Period: July 2022 - June 2023 (Data as of Sep 25, 2023)

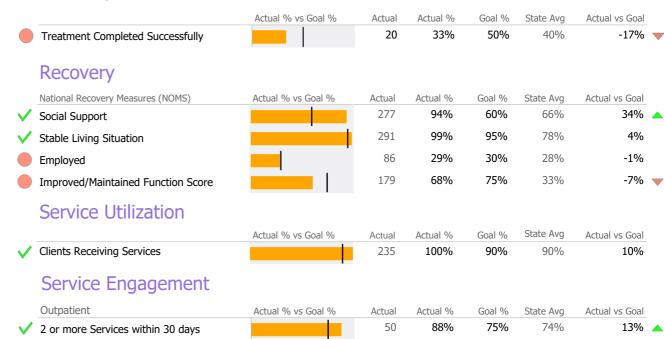
Program Activity

Measure	Actual	1 Yr Ago	Variance %	
Unique Clients	293	303	-3%	
Admits	57	43	33%	•
Discharges	60	67	-10%	
Service Hours	2,377	2,283	4%	

Data Submission Quality

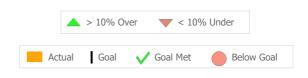


Discharge Outcomes





	Jul	Aug	Sep	Oct	Nov	Dec	Jan	Feb	Mar	Apr	May	Jun	% Months Submitted
Admissions													100%
Discharges													100%
Services													100%
	1 or m	ore Reco	rds Subn	nitted to	DMHAS								



^{*} State Avg based on 72 Active Standard Outpatient Programs