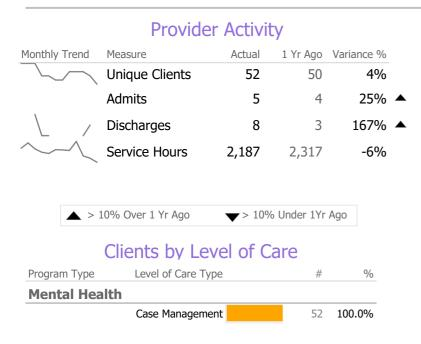
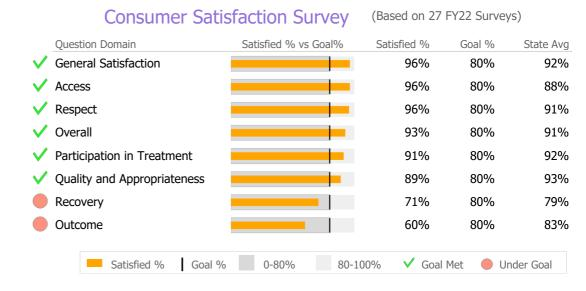
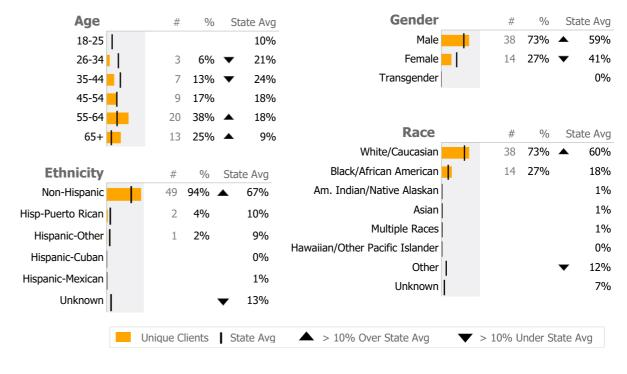
Reporting Period: July 2022 - June 2023 (Data as of Sep 25, 2023)





Client Demographics



Liberty Commons 314290

St. Vincent DePaul Place Middletown Inc.

Mental Health - Case Management - Supportive Housing - Development

Connecticut Dept of Mental Health and Addiction Services Program Quality Dashboard

Reporting Period: July 2022 - June 2023 (Data as of Sep 25, 2023)

Program Activity

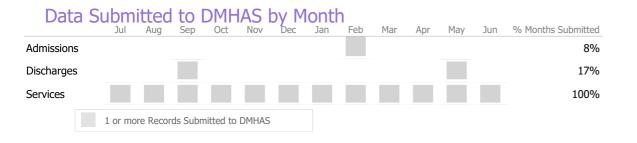
Measure	Actual	1 Yr Ago	Variance %
Unique Clients	22	21	5%
Admits	1	2	-50% ▼
Discharges	4	-	
Service Hours	926	966	-4%

Recovery

	National Recovery Measures (NOMS)	Actual % vs Goal %	Actual	Actual %	Goal %	State Avg	Actual vs Goal
V	Stable Living Situation		22	100%	85%	94%	15%
	Service Utilization						
		Actual % vs Goal %	Actual	Actual %	Goal %	State Avg	Actual vs Goal
V	Clients Receiving Services		18	100%	90%	98%	10%

Data Submission Quality







^{*} State Avg based on 66 Active Supportive Housing – Development Programs

St. Vincent DePaul Middletown

St. Vincent DePaul Place Middletown Inc.

Mental Health - Case Management - Supportive Housing - Scattered Site

Connecticut Dept of Mental Health and Addiction Services Program Quality Dashboard

Reporting Period: July 2022 - June 2023 (Data as of Sep 25, 2023)

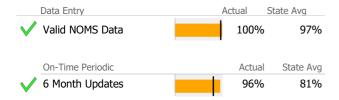
Program Activity

Measure	Actual	1 Yr Ago	Variance %
Unique Clients	30	29	3%
Admits	4	2	100% 🔺
Discharges	4	3	33% 🔺
Service Hours	1,260	1,351	-7%

Recovery

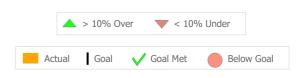
	National Recovery Measures (NOMS)	Actual % vs Goal %	Actual	Actual %	Goal %	State Avg	Actual vs Goal
V	Stable Living Situation		26	87%	85%	86%	2%
	Service Utilization						
		Actual % vs Goal %	Actual	Actual %	Goal %	State Avg	Actual vs Goal
/	Clients Receiving Services		26	100%	90%	97%	10%

Data Submission Quality



Data Submitted to DMHAS by Month





^{*} State Avg based on 118 Active Supportive Housing – Scattered Site Programs