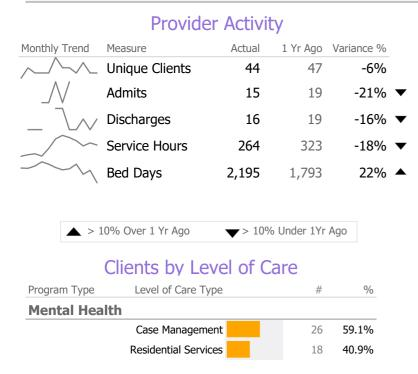
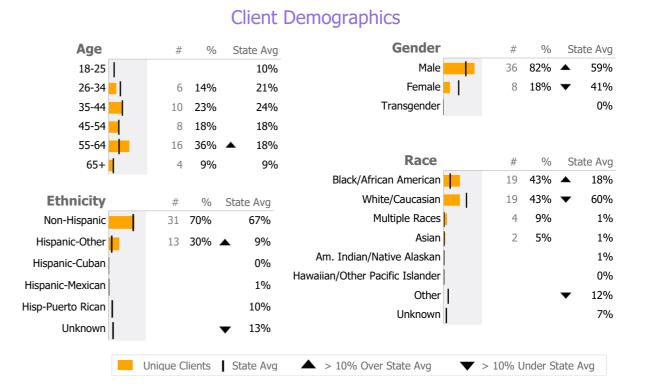
Reporting Period: July 2022 - June 2023 (Data as of Sep 25, 2023)





Survey Data Not Available

#### **ODFC 0285**

Pacific House (formerly Shelter for the Homeless)

Mental Health - Case Management - Supportive Housing - Scattered Site

Connecticut Dept of Mental Health and Addiction Services Program Quality Dashboard

Reporting Period: July 2022 - June 2023 (Data as of Sep 25, 2023)

# **Program Activity**

Measure	Actual	1 Yr Ago	Variance %
Unique Clients	24	25	-4%
Admits	3	3	0%
Discharges	3	5	<b>-40%</b> ▼
Service Hours	83	169	-51% 🔻

## Recovery

	National Recovery Measures (NOMS)	Actual % vs Goal %	Actual	Actual %	Goal %	State Avg	Actual vs Goal
<b>V</b>	Stable Living Situation		23	96%	85%	86%	11%
	Service Utilization						
		Actual % vs Goal %	Actual	Actual %	Goal %	State Avg	Actual vs Goal
<b>V</b>	Clients Receiving Services		21	100%	90%	97%	10%

## **Data Submission Quality**

Data Entry	Actual S	State Avg
Valid NOMS Data	92%	97%
On-Time Periodic	Actual	State Avg
√ 6 Month Updates	100%	81%

# \_\_\_

# Data Submitted to DMHAS by Month





\* State Avg based on 118 Active Supportive Housing – Scattered Site Programs

#### **ODFC 0324**

Pacific House (formerly Shelter for the Homeless)

Mental Health - Case Management - Supportive Housing - Scattered Site

Connecticut Dept of Mental Health and Addiction Services
Program Quality Dashboard

Goal %

State Avg

Actual vs Goal

Reporting Period: July 2022 - June 2023 (Data as of Sep 25, 2023)

Actual %

# **Program Activity**

Measure	Actual	1 Yr Ago	Variance %
Unique Clients	2	2	0%
Admits	-	2	-100% 🔻
Discharges	-	-	
Service Hours	6	5	10%

#### Recovery

National Recovery Measures (NOMS)

	Stable Living Situation		0	0%	85%	86%	-85%
	Service Utilization						
		Actual % vs Goal %	Actual	Actual %	Goal %	State Avg	Actual vs Goal
./	Clients Receiving Services		2	100%	90%	97%	10%

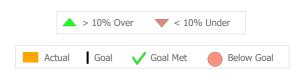
Actual % vs Goal %

## **Data Submission Quality**

Data Entry	Actual State Avg
Valid NOMS Data	93% 97%
On-Time Periodic	Actual State Avg
6 Month Updates	100% 81%

## Data Submitted to DMHAS by Month





<sup>\*</sup> State Avg based on 118 Active Supportive Housing – Scattered Site Programs

#### **Parkview South**

Pacific House (formerly Shelter for the Homeless)
Mental Health - Residential Services - Transitional

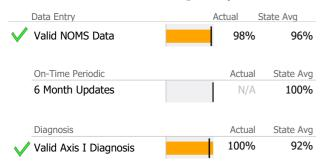
Connecticut Dept of Mental Health and Addiction Services Program Quality Dashboard

Reporting Period: July 2022 - June 2023 (Data as of Sep 25, 2023)

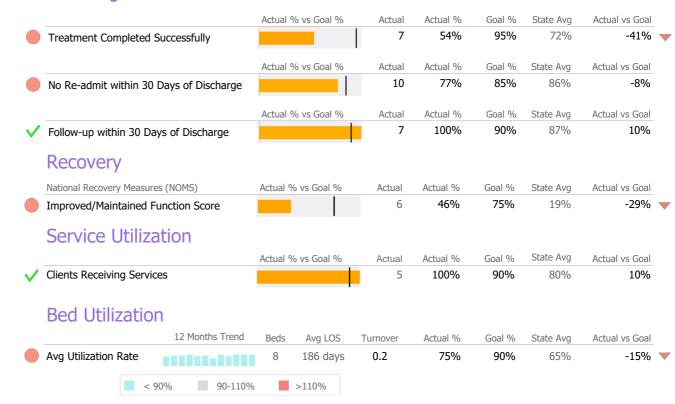
# **Program Activity**

Measure	Actual	1 Yr Ago	Variance %	
Unique Clients	18	20	-10%	
Admits	12	14	-14%	•
Discharges	13	14	-7%	
Service Hours	175	149	17%	•
Bed Days	2,195	1,793	22%	•

# **Data Submission Quality**

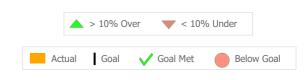


#### Discharge Outcomes



Data Submitted to DMHAS by Month





<sup>\*</sup> State Avg based on 8 Active Transitional Programs