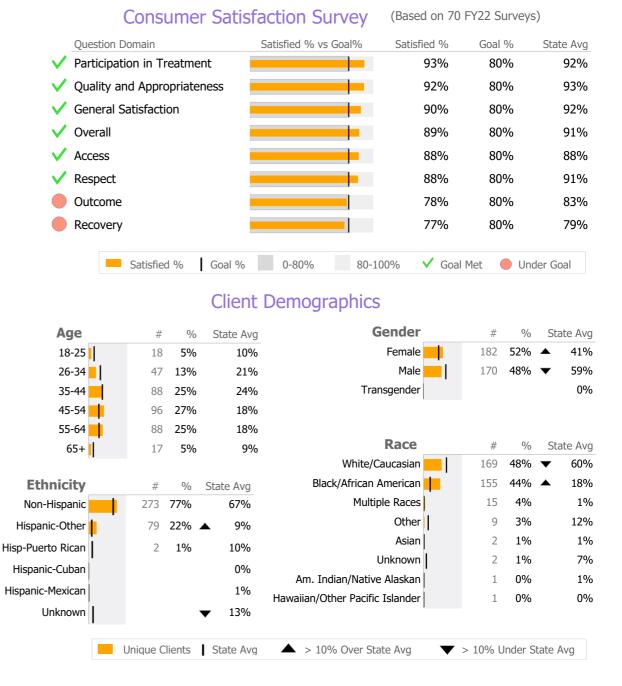
Connecticut Dept of Mental Health and Addiction Services
Provider Quality Dashboard

Reporting Period: July 2022 - June 2023 (Data as of Sep 25, 2023)

Provider Activity Monthly Trend Actual 1 Yr Ago Variance % Measure **Unique Clients** 354 293 21% 🔺 Admits 248 190 31% Discharges 222 -30% ▼ 156 Service Hours 671 **-49%** ▼ 1,322 **Bed Days** 16,407 12,899 27% ▲ > 10% Over 1 Yr Ago > 10% Under 1Yr Ago Clients by Loyal of Caro

C	lients by Level (or Car	e	
Program Type	Level of Care Type		#	%
Addiction				
	Residential Services		123	34.2%
	Case Management		59	16.4%
Mental Healt	h			
	Case Management		118	32.8%
	Crisis Services		34	9.4%
	Residential Services		26	7.2%



ARPA PSH

Discharges

Services

Mercy Housing and Shelter Corporation

Mental Health - Case Management - Supportive Housing - Scattered Site

Connecticut Dept of Mental Health and Addiction Services Program Quality Dashboard

97%

10%

Reporting Period: July 2022 - June 2023 (Data as of Sep 25, 2023)

100%

Program Activity

Measure	Actual	1 Yr Ago	Variance %
Unique Clients	3		
Admits	3	-	
Discharges	-	-	
Service Hours	9	_	

Recovery

Clients Receiving Services

		Actual % vs Goal %	Actual	Actual %	Goal %	State Avg	Actual vs Goal	
	Service Utilization							
\	Stable Living Situation		3	100%	85%	86%	15%	4
	National Recovery Measures (NOMS)	Actual % vs Goal %	Actual	Actual %	Goal %	State Avg	Actual vs Goal	

Data Submission Quality

Data Entry	Actual	State Avg
✓ Valid NOMS Data	100%	97%
On-Time Periodic	Actual	State Avg
6 Month Updates	N/A	81%







* State Avg based on 118 Active Supportive Housing – Scattered Site Programs

25%

17%

BOS 193 Units Middletown

Mercy Housing and Shelter Corporation

Mental Health - Case Management - Supportive Housing - Scattered Site

Connecticut Dept of Mental Health and Addiction Services Program Quality Dashboard

Goal %

State Avg

Actual vs Goal

Reporting Period: July 2022 - June 2023 (Data as of Sep 25, 2023)

Actual %

Program Activity

Measure	Actual	1 Yr Ago	Variance %	
Unique Clients	15	17	-12% ▼	,
Admits	1	1	0%	
Discharges	1	3	-67% ▼	,
Service Hours	149	195	-24% 🔻	

Recovery

National Recovery Measures (NOMS)

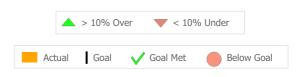
V	Stable Living Situation		13	87%	85%	86%	2%
	Service Utilization						
		Actual % vs Goal %	Actual	Actual %	Goal %	State Avg	Actual vs Goal
	Clients Receiving Services		14	100%	90%	97%	10%

Actual % vs Goal %

Data Submission Quality

Data Entry	Actual	State Avg
Valid NOMS Data	96%	97%
On-Time Periodic	Actua	l State Avg
6 Month Updates	100%	81%





^{*} State Avg based on 118 Active Supportive Housing – Scattered Site Programs

Community Respite 615201

Mercy Housing and Shelter Corporation

Mental Health - Crisis Services - Respite Bed

Connecticut Dept of Mental Health and Addiction Services Program Quality Dashboard

Reporting Period: July 2022 - June 2023 (Data as of Sep 25, 2023)

Program Activity

Measure	Actual	1 Yr Ago	Variance %	
Unique Clients	34	30	13%	•
Admits	30	22	36%	•
Discharges	26	26	0%	
Bed Days	2,645	2,074	28%	•

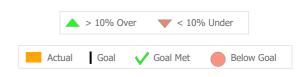
Discharge Outcomes



Bed Utilization



	Jul	Aug	Sep	Oct	Nov	Dec	Jan	Feb	Mar	Apr	May	Jun	% Months Submitted
Admissions													100%
Discharges													83%
1 or more Records Submitted to DMHAS													



^{*} State Avg based on 11 Active Respite Bed Programs

Friendship Day Center

Mercy Housing and Shelter Corporation

Addiction - Case Management - Outreach & Engagement

Connecticut Dept of Mental Health and Addiction Services Program Quality Dashboard

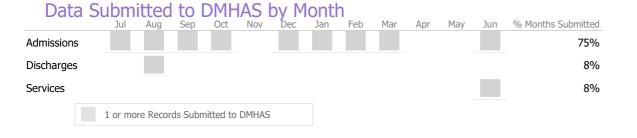
Reporting Period: July 2022 - June 2023 (Data as of Sep 25, 2023)

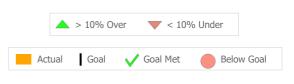
Program Activity

Measure	Actual	1 Yr Ago	Variance %
Unique Clients	59		
Admits	60	-	
Discharges	1	-	
Service Hours	22	-	

Service Engagement







^{*} State Avg based on 25 Active Outreach & Engagement Programs

Hartford Supportive Housing 9 203

Mercy Housing and Shelter Corporation

Mental Health - Case Management - Supportive Housing - Scattered Site

Connecticut Dept of Mental Health and Addiction Services Program Quality Dashboard

Reporting Period: July 2022 - June 2023 (Data as of Sep 25, 2023)

Program Activity

Measure	Actual	1 Yr Ago	Variance %	
Unique Clients	10	10	0%	
Admits	2	1	100%	•
Discharges	3	2	50%	•
Service Hours	35	117	-70%	•

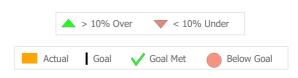
Recovery

	Clients Receiving Services	7,00001 70 0001 70	6	86%	90%	97%	-4%
		Actual % vs Goal %	Actual	Actual %	Goal %	State Avg	Actual vs Goal
	Service Utilization						
V	Stable Living Situation		9	90%	85%	86%	5%
	National Recovery Measures (NOMS)	Actual % vs Goal %	Actual	Actual %	Goal %	State Avg	Actual vs Goal

Data Submission Quality

Data Entry	Actual	State Avg
✓ Valid NOMS Data	97%	97%
On-Time Periodic	Actua	l State Avg
6 Month Updates	100%	81%





^{*} State Avg based on 118 Active Supportive Housing – Scattered Site Programs

Homeless Outreach 615294

Mercy Housing and Shelter Corporation

Mental Health - Case Management - Outreach & Engagement

Connecticut Dept of Mental Health and Addiction Services Program Quality Dashboard

Reporting Period: July 2022 - June 2023 (Data as of Sep 25, 2023)

Program Activity

Measure	Actual	1 Yr Ago	Variance %	
Unique Clients	45	40	13%	•
Admits	30	24	25%	•
Discharges	5	25	-80%	•
Service Hours	52	44	16%	•

Service Engagement







^{*} State Avg based on 48 Active Outreach & Engagement Programs

Mercy Housing and Shelter Corporation

Addiction - Residential Services - AIDS Residential

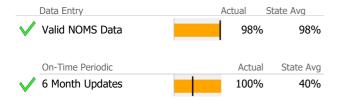
Connecticut Dept of Mental Health and Addiction Services Program Quality Dashboard

Reporting Period: July 2022 - June 2023 (Data as of Sep 25, 2023)

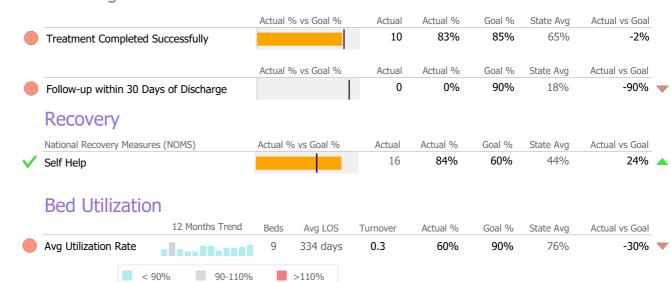
Program Activity

Measure	Actual	1 Yr Ago	Variance %	
Unique Clients	19	15	27%	•
Admits	11	6	83%	•
Discharges	12	7	71%	•
Bed Days	1,968	2,930	-33%	•

Data Submission Quality



Discharge Outcomes









^{*} State Avg based on 3 Active AIDS Residential Programs

Middletown Supportive Housing HUD 22

Mercy Housing and Shelter Corporation

Mental Health - Case Management - Supportive Housing - Scattered Site

Connecticut Dept of Mental Health and Addiction Services Program Quality Dashboard

Reporting Period: July 2022 - June 2023 (Data as of Sep 25, 2023)

Program Activity

Measure	Actual	1 Yr Ago	Variance %	
Unique Clients	22	26	-15%	•
Admits	-	4	-100%	•
Discharges	4	4	0%	
Service Hours	193	221	-13%	•

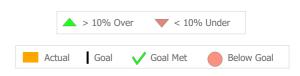
Recovery

	National Recovery Measures (NOMS)	Actual % vs Goal %	Actual	Actual %	Goal %	State Avg	Actual vs Goal
V	Stable Living Situation		21	95%	85%	86%	10%
	Service Utilization						
		Actual % vs Goal %	Actual	Actual %	Goal %	State Avg	Actual vs Goal
1	Clients Receiving Services		18	100%	90%	97%	10%

Data Submission Quality

Data Entry	Actual	State Avg
✓ Valid NOMS Data	97%	97%
On-Time Periodic	Actua	l State Avg
6 Month Updates	100%	81%





^{*} State Avg based on 118 Active Supportive Housing – Scattered Site Programs

Next Step Supportive Hsg615551

Mercy Housing and Shelter Corporation

Mental Health - Case Management - Supportive Housing - Scattered Site

Connecticut Dept of Mental Health and Addiction Services Program Quality Dashboard

Reporting Period: July 2022 - June 2023 (Data as of Sep 25, 2023)

Program Activity

Measure	Actual	1 Yr Ago	Variance %	
Unique Clients	17	20	-15%	•
Admits	-	1	-100%	•
Discharges	1	3	-67%	•
Service Hours	134	241	-44%	•


Recovery

	National Recovery Measures (NOMS)	Actual % vs Goal %	Actual	Actual %	Goal %	State Avg	Actual vs Goal
V	Stable Living Situation		16	94%	85%	86%	9%
	Service Utilization						
		Actual % vs Goal %	Actual	Actual %	Goal %	State Avg	Actual vs Goal
V	Clients Receiving Services		16	100%	90%	97%	10%

Data Submission Quality

Data Entry	Actual	State Avg
✓ Valid NOMS Data	97%	97%
On-Time Periodic	Actua	al State Avg
6 Month Updates	94%	81%





^{*} State Avg based on 118 Active Supportive Housing – Scattered Site Programs

Next Step Supportive Hsg615553

Mercy Housing and Shelter Corporation

Mental Health - Case Management - Supportive Housing - Scattered Site

Connecticut Dept of Mental Health and Addiction Services
Program Quality Dashboard

Goal %

State Avg

Actual vs Goal

Reporting Period: July 2022 - June 2023 (Data as of Sep 25, 2023)

Actual %

Program Activity

Measure	Actual	1 Yr Ago	Variance %	
Unique Clients	7	9	-22%	lacktriangle
Admits	-	1	-100%	•
Discharges	1	2	-50%	•
Service Hours	78	66	17%	•

Recovery

National Recovery Measures (NOMS)

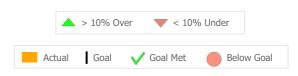
	radional recovery readal co (recrib)	/ totalai /0 /0 00 ai /0	, 10001	, 1000001 70	000.70	014107119	7100001 70 0001
V	Stable Living Situation		7	100%	85%	86%	15%
	Service Utilization						
		Actual % vs Goal %	Actual	Actual %	Goal %	State Avg	Actual vs Goal
V	Clients Receiving Services		6	100%	90%	97%	10%

Actual % vs Goal %

Data Submission Quality

Data Entry	Actual	State Avg
Valid NOMS Data	90%	97%
On-Time Periodic	Actua	I State Avg
√ 6 Month Updates	83%	81%





^{*} State Avg based on 118 Active Supportive Housing – Scattered Site Programs

Recovery House 903737

Mercy Housing and Shelter Corporation

Addiction - Residential Services - Recovery House

Connecticut Dept of Mental Health and Addiction Services Program Quality Dashboard

Reporting Period: July 2022 - June 2023 (Data as of Sep 25, 2023)

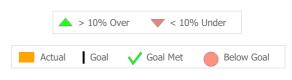
Program Activity

Measure	Actual	1 Yr Ago	Variance %	
Unique Clients	105	97	8%	
Admits	93	84	11%	•
Discharges	93	86	8%	
Bed Days	5,301	4,883	9%	

Discharge Outcomes



	Jul	Aug	Sep	Oct	Nov	Dec	Jan	Feb	Mar	Apr	May	Jun	% Months Submitted
Admissions													100%
Discharges													100%
	1 or more Records Submitted to DMHAS												



^{*} State Avg based on 12 Active Recovery House Programs

The Haven at Charter Oak

Mercy Housing and Shelter Corporation

Mental Health - Residential Services - MH Intensive Res. Rehabilitation

Connecticut Dept of Mental Health and Addiction Services Program Quality Dashboard

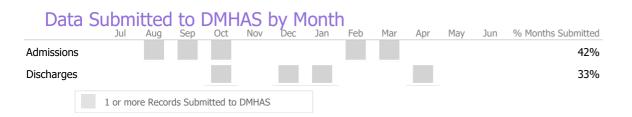
Reporting Period: July 2022 - June 2023 (Data as of Sep 25, 2023)

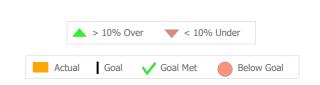
Program Activity Discharge Outcomes Measure Actual 1 Yr Ago Variance % Actual % vs Goal % Actual Actual % Goal % State Ava Actual vs Goal **Unique Clients** 12 0 0% 75% 68% -75% Treatment Completed Successfully 14 Admits Actual % vs Goal % Goal % State Avg Actual vs Goal Actual Actual % 5 Discharges 5 100% 85% 80% 15% No Re-admit within 30 Days of Discharge 2,491 **Bed Days** Actual % vs Goal % Actual % Goal % State Avg Actual vs Goal Actual Follow-up within 30 Days of Discharge N/A N/A 90% 75% N/A **Data Submission Quality** Recovery Data Entry Actual State Avg National Recovery Measures (NOMS) Actual % vs Goal % Actual Actual % Goal % State Ava Actual vs Goal Valid NOMS Data 97% 98% 0 0% 75% 37% -75% Improved/Maintained Function Score On-Time Periodic Actual State Avg **Bed Utilization** 6 Month Updates 0% 77% 12 Months Trend Avg LOS Beds Turnover Actual % Goal % State Avg Actual vs Goal Avg Utilization Rate 226 days 68% 90% 92% -22% State Avg 0.3 Diagnosis Actual I.III IIIII 100% 97% Valid Axis I Diagnosis

< 90%

90-110%

>110%





^{*} State Avg based on 35 Active MH Intensive Res. Rehabilitation Programs

The Residence 615250

Mercy Housing and Shelter Corporation

Mental Health - Residential Services - Supervised Apartments

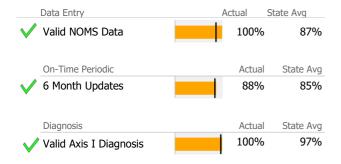
Connecticut Dept of Mental Health and Addiction Services Program Quality Dashboard

Reporting Period: July 2022 - June 2023 (Data as of Sep 25, 2023)

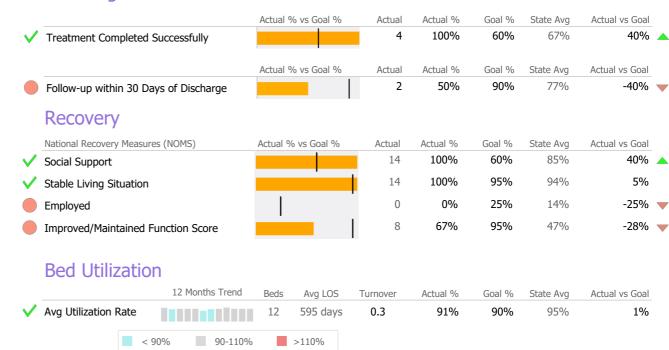
Program Activity

Measure	Actual	1 Yr Ago	Variance %	
Unique Clients	14	15	-7%	
Admits	4	6	-33% ▼	
Discharges	4	5	-20% 🔻	
Bed Days	4,002	3,012	33% 🔺	

Data Submission Quality

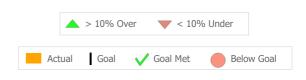


Discharge Outcomes





Discharges 1 or more Records Submitted to DMHAS



^{*} State Avg based on 85 Active Supervised Apartments Programs

33%

25%