Mental Health

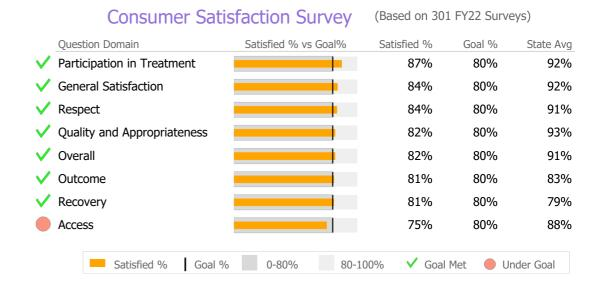
Reporting Period: July 2022 - June 2023 (Data as of Sep 25, 2023)

Provider Activity Monthly Trend Actual 1 Yr Ago Variance % Measure **Unique Clients** 2,107 8% 1,949 Admits 1,317 1,249 5% -10% Discharges 1,006 1,118 Service Hours 12% 🔺 8,681 7,723 **Bed Days** 21,258 19,501 9% 3,090 **-49%** ▼ 1,569 S.Rehab/PHP/IOP > 10% Over 1 Yr Ago → > 10% Under 1Yr Ago Clients by Level of Care Program Type Level of Care Type % **Addiction** Medication Assisted Treatment 1,374 54.7% Outpatient 425 16.9% Residential Services 353 14.0% TOP 152 6.0% Recovery Support 96 3.8%

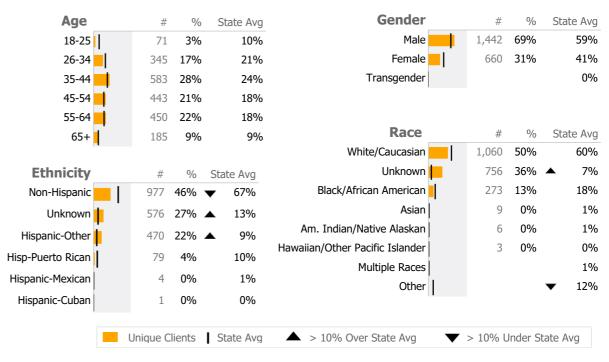
Outpatient

114

4.5%



Client Demographics



Bridgeport IOP Clinic 942350

Liberation Programs

Addiction - IOP - Standard IOP

Connecticut Dept of Mental Health and Addiction Services Program Quality Dashboard

Reporting Period: July 2022 - June 2023 (Data as of Sep 25, 2023)

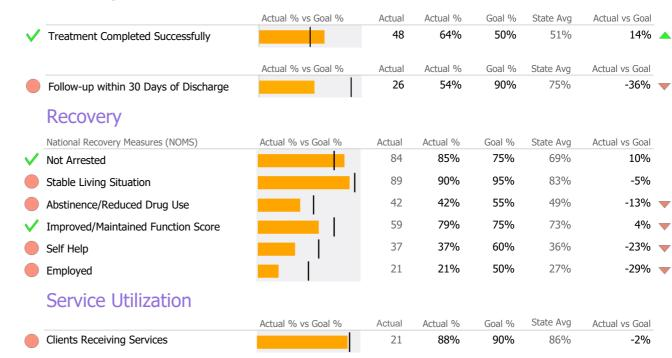
Program Activity

Measure	Actual	1 Yr Ago	Variance %	
Unique Clients	83	76	9%	
Admits	88	78	13%	•
Discharges	75	77	-3%	
Service Hours	226	58		
Social Rehab/PHP/IOP Days	886	2,915	-70%	▼

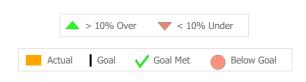
Data Submission Quality

Data Entry	Ac	tual	State Avg
✓ Valid NOMS Data		91%	90%
Valid TEDS Data		86%	91%
	•		
On-Time Periodic		Actual	State Avg
6 Month Updates		N/A	0%
Diagnosis		Actual	State Avg
✓ Valid Axis I Diagnosis		100%	99%
•			

Discharge Outcomes







^{*} State Avg based on 59 Active Standard IOP Programs

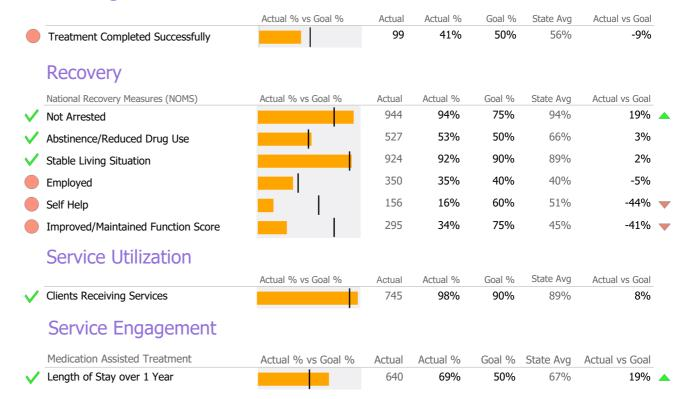
Program Activity

Measure	Actual	1 Yr Ago	Variance %	
Unique Clients	929	985	-6%	
Admits	314	355	-12%	•
Discharges	241	389	-38%	•
Service Hours	4,347	4,195	4%	

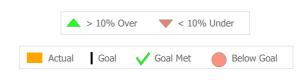
Data Submission Quality

Data Entry	Actual	State Avg
Valid NOMS Data	879	% 98%
Valid TEDS Data	909	% 99%
	•	
On-Time Periodic	Actu	al State Avg
✓ 6 Month Updates	809	% 77%
Diagnosis	Actu	al State Avg
✓ Valid Axis I Diagnosis	1000	% 100%

Discharge Outcomes







^{*} State Avg based on 37 Active Methadone Maintenance Programs

Reporting Period: July 2022 - June 2023 (Data as of Sep 25, 2023)

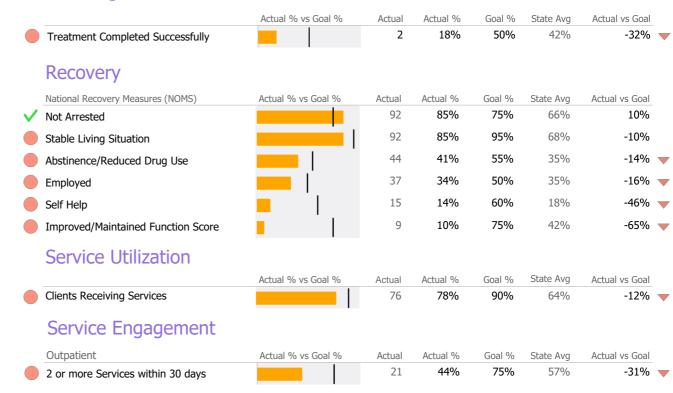
Program Activity

Measure	Actual	1 Yr Ago	Variance %	
Unique Clients	108	106	2%	
Admits	48	81	-41%	•
Discharges	11	51	-78%	•
Service Hours	314	361	-13%	•

Data Submission Quality

Data Entry	Actual	State Avg
✓ Valid NOMS Data	94%	85%
✓ Valid TEDS Data	90%	74%
On-Time Periodic	Actual	State Avg
6 Month Updates	4%	14%
Diagnosis	Actual	State Avg
Valid Axis I Diagnosis	97%	99%

Discharge Outcomes







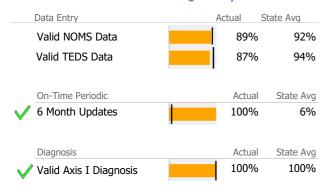
^{*} State Avg based on 105 Active Standard Outpatient Programs

Reporting Period: July 2022 - June 2023 (Data as of Sep 25, 2023)

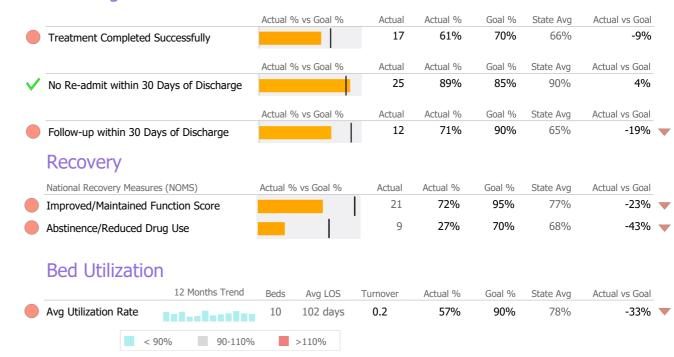
Program Activity

Measure	Actual	1 Yr Ago	Variance %	
Unique Clients	29	29	0%	
Admits	24	27	-11%	•
Discharges	28	24	17%	•
Bed Days	2,088	2,003	4%	

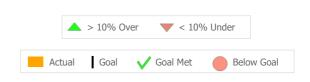
Data Submission Quality



Discharge Outcomes







^{*} State Avg based on 23 Active Intermediate/Long Term Res.Tx 3.5 Programs

Reporting Period: July 2022 - June 2023 (Data as of Sep 25, 2023)

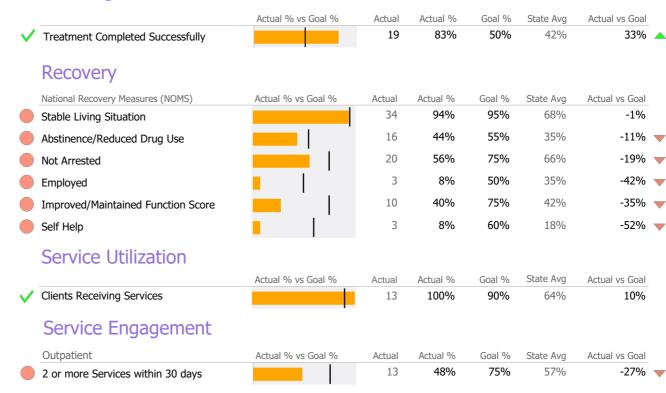
Program Activity

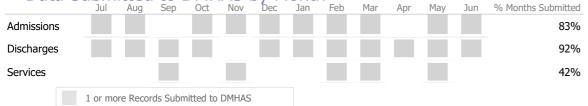
Measure	Actual	1 Yr Ago	Variance %	
Unique Clients	36	29	24%	•
Admits	27	15	80%	•
Discharges	23	20	15%	•
Service Hours	58	109	-46%	•

Data Submission Quality

Data Entry	Actual S	State Avg
Valid NOMS Data	84%	85%
Valid TEDS Data	56%	74%
On-Time Periodic	Actual	State Avg
✓ 6 Month Updates	100%	14%
Diagnosis	Actual	State Avg
Valid Axis I Diagnosis	94%	99%

Discharge Outcomes







^{*} State Avg based on 105 Active Standard Outpatient Programs

Reporting Period: July 2022 - June 2023 (Data as of Sep 25, 2023)

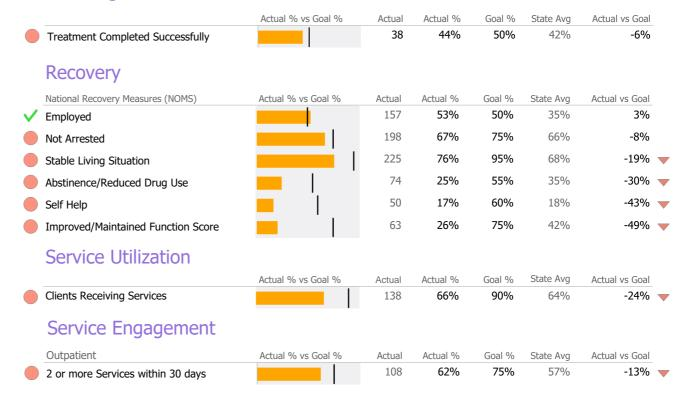
Program Activity

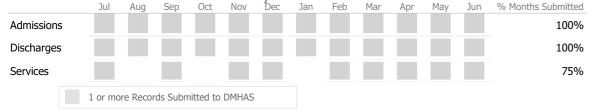
Measure	Actual	1 Yr Ago	Variance %	
Unique Clients	282	210	34%	•
Admits	182	165	10%	
Discharges	87	110	-21%	•
Service Hours	1,296	726	78%	•

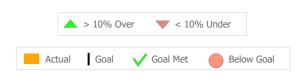
Data Submission Quality

Data Entry		Actual	State Avg
✓ Valid NOMS Data		87%	85%
✓ Valid TEDS Data		77%	74%
On-Time Periodic		Actual	State Avg
6 Month Updates		3%	14%
	•		
Diagnosis		Actual	State Avg
Valid Axis I Diagnosis		97%	99%

Discharge Outcomes







^{*} State Avg based on 105 Active Standard Outpatient Programs

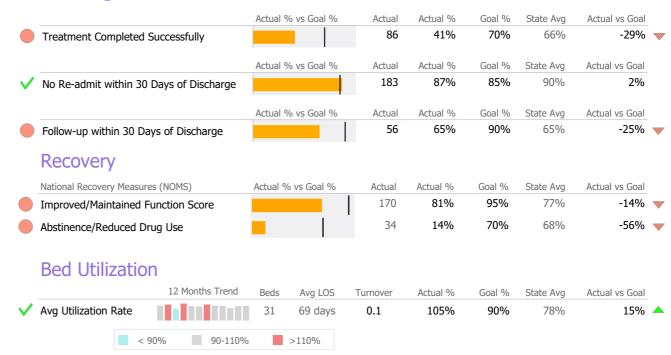
Program Activity

Measure	Actual	1 Yr Ago	Variance %	
Unique Clients	213	172	24%	•
Admits	216	164	32%	•
Discharges	210	161	30%	•
Bed Days	11,864	10,683	11%	•

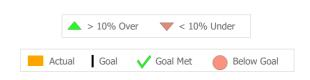
Data Submission Quality

Data Entry	Actual	State Avg
Valid NOMS Data	87%	92%
Valid TEDS Data	88%	94%
On-Time Periodic	Actual	State Avg
6 Month Updates	N/A	6%
Diagnosis	Actual	State Avg
Valid Axis I Diagnosis	99%	100%

Discharge Outcomes







^{*} State Avg based on 23 Active Intermediate/Long Term Res.Tx 3.5 Programs

Liberation House CSSD 10036C

Liberation Programs

Addiction - Residential Services - Intermediate/Long Term Res.Tx 3.5

Connecticut Dept of Mental Health and Addiction Services Program Quality Dashboard

Reporting Period: July 2022 - June 2023 (Data as of Sep 25, 2023)

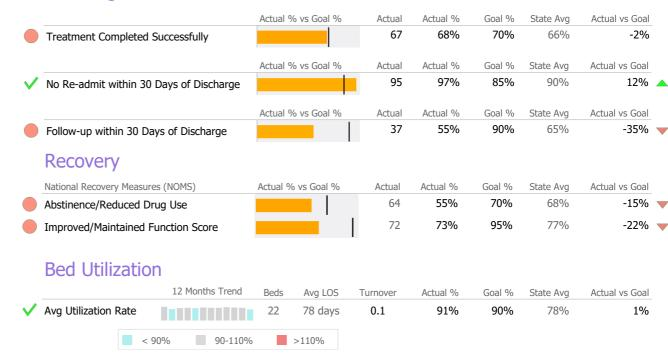
Program Activity

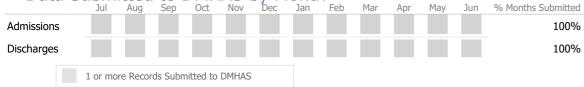
Measure	Actual	1 Yr Ago	Variance %	
Unique Clients	116	93	25%	•
Admits	96	78	23%	•
Discharges	98	72	36%	•
Bed Days	7,306	6,815	7%	

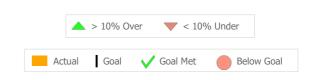
Data Submission Quality

Data Entry	Actual	State Avg
Valid NOMS Data	88%	92%
Valid TEDS Data	79%	94%
On-Time Periodic	Actua	I State Avg
6 Month Updates	N/A	6%
Diagnosis	Actua	I State Avg
Valid Axis I Diagnosis	97%	100%

Discharge Outcomes







^{*} State Avg based on 23 Active Intermediate/Long Term Res.Tx 3.5 Programs

Reporting Period: July 2022 - June 2023 (Data as of Sep 25, 2023)

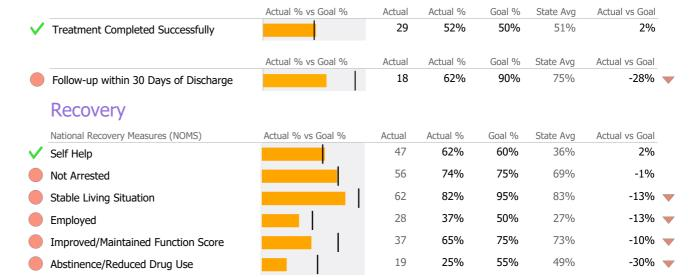
Program Activity

Measure	Actual	1 Yr Ago	Variance %
Unique Clients	71	4	1675% 🔺
Admits	76	4	1800% 🔺
Discharges	56	4	1300% 🔺
Social Rehab/PHP/IOP Days	683	175	290%

Data Submission Quality

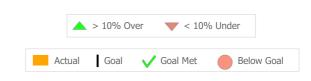
Data Entry		Actual	State Avg
Valid NOMS Data		89%	90%
Valid TEDS Data		85%	6 91%
On-Time Periodic		Actua	al State Avg
6 Month Updates		0%	6 0%
	'		
Diagnosis		Actua	State Avg
Valid Axis I Diagnos	is	94%	99%

Discharge Outcomes









^{*} State Avg based on 59 Active Standard IOP Programs

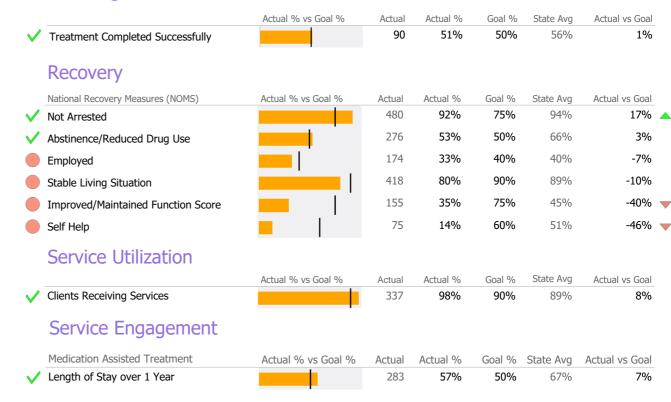
Program Activity

Measure	Actual	1 Yr Ago	Variance %	
Unique Clients	496	503	-1%	
Admits	186	228	-18%	•
Discharges	176	208	-15%	•
Service Hours	2,440	2,275	7%	

Data Submission Quality

Data Entry	Actual	State Avg
Valid NOMS Data	860	% 98%
Valid TEDS Data	899	% 99%
On-Time Periodic	Actu	al State Avg
6 Month Updates	789	% 77%
Diagnosis	Actu	al State Avg
Valid Axis I Diagnosis	990	% 100%

Discharge Outcomes







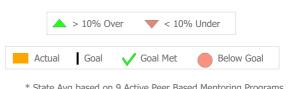
^{*} State Avg based on 37 Active Methadone Maintenance Programs

Reporting Period: July 2022 - June 2023 (Data as of Sep 25, 2023)

Program Activity

Measure	Actual	1 Yr Ago	Variance %	
Unique Clients	96	98	-2%	
Admits	-	-		
Discharges	1	2	-50%	•
Service Hours	_	_		





* State Avg based on 9 Active Peer Based Mentoring Programs

Program Activity Discharge Outcomes Measure 1 Yr Ago Variance % Actual % vs Goal % Actual Actual % Goal % State Ava Actual vs Goal **Unique Clients** N/A N/A 50% 37% N/A Treatment Completed Successfully Admits Recovery Discharges National Recovery Measures (NOMS) Actual % vs Goal % Actual Actual % Goal % State Avg Actual vs Goal Service Hours N/A N/A 55% 52% -55% -Abstinence/Reduced Drug Use 50% 32% -50% N/A N/A **Employed Data Submission Quality** 75% -75% -Improved/Maintained Function Score N/A N/A 26% Data Entry Actual State Avg 75% 75% -75% -N/A N/A Not Arrested Valid NOMS Data N/A 90% N/A N/A 60% 18% -60% Self Help Valid TEDS Data N/A 81% N/A N/A 95% 71% -95% -Stable Living Situation Service Utilization On-Time Periodic State Avg Actual 6 Month Updates N/A 41% State Avg Actual % vs Goal % Actual Actual % Goal % Actual vs Goal Clients Receiving Services N/A N/A 90% 62% N/A 🔻



Stamford Integrated Services

Liberation Programs

Mental Health - Outpatient - Standard Outpatient

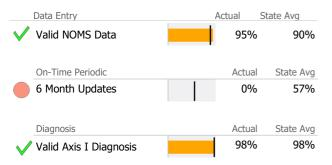
Connecticut Dept of Mental Health and Addiction Services Program Quality Dashboard

Reporting Period: July 2022 - June 2023 (Data as of Sep 25, 2023)

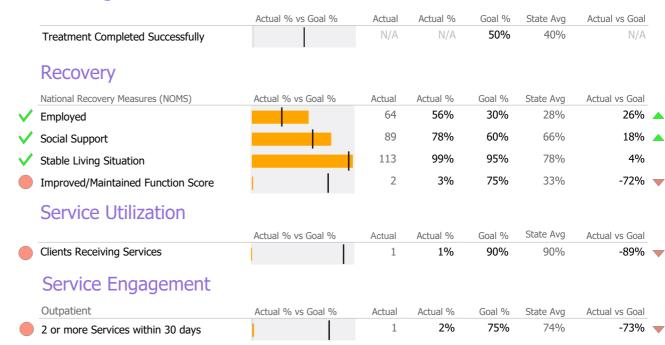
Program Activity

Measure	Actual	1 Yr Ago	Variance %	
Unique Clients	114	54	111%	•
Admits	60	54	11%	•
Discharges	-	-		
Service Hours		-		

Data Submission Quality

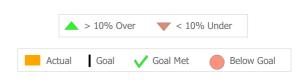


Discharge Outcomes









^{*} State Avg based on 72 Active Standard Outpatient Programs