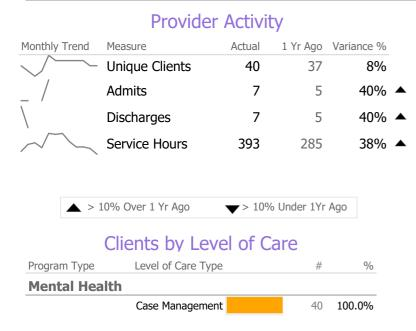
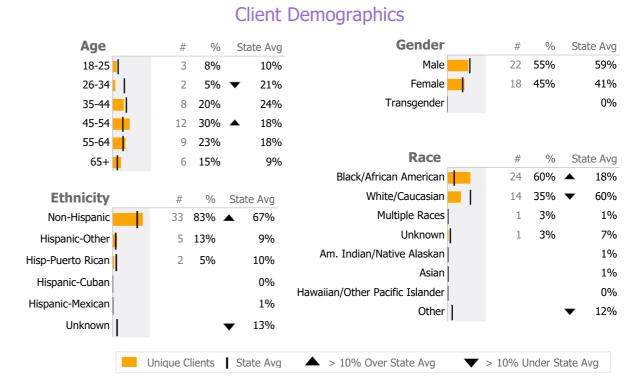
Reporting Period: July 2022 - June 2023 (Data as of Sep 25, 2023)





Survey Data Not Available

Leeway Canterbury Gardens

Leeway Inc.

Mental Health - Case Management - Supportive Housing - Development

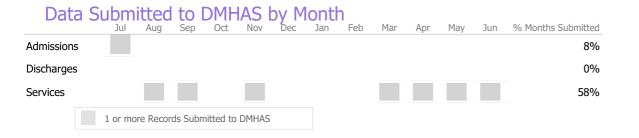
Connecticut Dept of Mental Health and Addiction Services Program Quality Dashboard

Reporting Period: July 2022 - June 2023 (Data as of Sep 25, 2023)

Program Activity Recovery National Recovery Measures (NOMS) Actual % vs Goal % Actual Actual % Goal % State Ava Actual vs Goal 1 Yr Ago Measure Actual Variance % 22% 85% -63% -Stable Living Situation **Unique Clients** 9 0% Service Utilization Admits Discharges -100% Actual % vs Goal % State Avg Actual vs Goal Actual Actual % Goal % Clients Receiving Services 90% 98% -46% 3 22 Service Hours -85%

Data Submission Quality

Data Entry	Actual	State Avg
Valid NOMS Data	80%	99%
On-Time Periodic	Actua	al State Avg
6 Month Updates	09/	85%





^{*} State Avg based on 66 Active Supportive Housing – Development Programs

Leeway Putnam

Leeway Inc.

Mental Health - Case Management - Supportive Housing - Development

Connecticut Dept of Mental Health and Addiction Services
Program Quality Dashboard

Reporting Period: July 2022 - June 2023 (Data as of Sep 25, 2023)

Program Activity

Measure	Actual	1 Yr Ago	Variance %	
Unique Clients	19	18	6%	
Admits	3	3	0%	
Discharges	4	2	100%	•
Service Hours	316	207	53%	_

Recovery

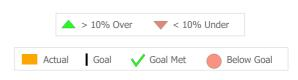
	National Recovery Measures (NOMS)	Actual % vs Goal %	Actual	Actual %	Goal %	State Avg	Actual vs Goal
V	Stable Living Situation		17	89%	85%	94%	4%
	Service Utilization						
		Actual % vs Goal %	Actual	Actual %	Goal %	State Avg	Actual vs Goal
1	Clients Receiving Services		14	93%	90%	98%	3%

Data Submission Quality

Data Entry	Actual	State Avg
Valid NOMS Data	969	% 99%
On-Time Periodic	Actu	al State Avg
6 Month Updates	400	% 85%

Data Submitted to DMHAS by Month





* State Avg based on 66 Active Supportive Housing – Development Programs

Leeway Scattered Sites

Leeway Inc.

Mental Health - Case Management - Supportive Housing - Scattered Site

Connecticut Dept of Mental Health and Addiction Services
Program Quality Dashboard


Reporting Period: July 2022 - June 2023 (Data as of Sep 25, 2023)

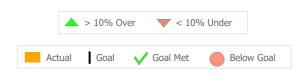
Program Activity Recovery National Recovery Measures (NOMS) Actual % vs Goal % Actual % Goal % State Avg Actual vs Goal Actual Measure 1 Yr Ago Variance % 20% 85% 86% -65% -Stable Living Situation 5 **Unique Clients** 5 0% Service Utilization -100% Admits Discharges State Ava Actual % vs Goal % Actual Actual % Goal % Actual vs Goal Clients Receiving Services 5 100% 90% 97% 10% 10 Service Hours 18 **-45% **

Data Submission Quality

Data Entry	Actual	State Avg
Valid NOMS Data	87%	6 97%
On-Time Periodic	Actua	al State Avg
6 Month Updates	40%	6 81%

1 or more Records Submitted to DMHAS





^{*} State Avg based on 118 Active Supportive Housing – Scattered Site Programs

Leeway Welton 552

Leeway Inc.

Mental Health - Case Management - Supportive Housing - Development

Connecticut Dept of Mental Health and Addiction Services Program Quality Dashboard

Reporting Period: July 2022 - June 2023 (Data as of Sep 25, 2023)

Program Activity

Measure	Actual	1 Yr Ago	Variance %	
Unique Clients	7	6	17%	•
Admits	3	1	200%	•
Discharges	3	2	50%	•
Service Hours	64	39	65%	•

Recovery

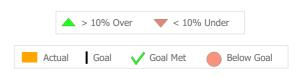
	National Recovery Measures (NOMS)	Actual % vs Goal %	Actual	Actual %	Goal %	State Avg	Actual vs Goal
V	Stable Living Situation		7	100%	85%	94%	15% 🔺
	Service Utilization						
		Actual % vs Goal %	Actual	Actual %	Goal %	State Avg	Actual vs Goal
/	Clients Receiving Services		4	100%	90%	98%	10%

Data Submission Quality

Data Entry	Actual	State Avg
Valid NOMS Data	989	% 99%
On-Time Periodic	Actu	al State Avg
6 Month Updates	679	% 85%

Data Submitted to DMHAS by Month





^{*} State Avg based on 66 Active Supportive Housing – Development Programs