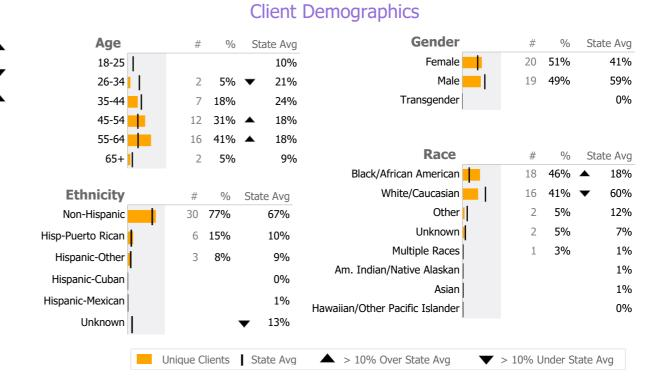
Reporting Period: July 2022 - June 2023 (Data as of Sep 25, 2023)

Provider Activity 1 Yr Ago Variance % Monthly Trend Actual Measure **Unique Clients** 39 31 26% 🔺 -18% ▼ Admits 9 11 Discharges 2 1 100% Service Hours 164 1% 164 **Bed Days** 0% 1,460 1,460 > 10% Under 1Yr Ago ▲ > 10% Over 1 Yr Ago Clients by Level of Care Program Type Level of Care Type % **Mental Health** Case Management 35 89.7% Residential Services 4 10.3%



Survey Data Not Available

2022 PSH

Hands on Hartford

Mental Health - Case Management - Supportive Housing - Scattered Site

Connecticut Dept of Mental Health and Addiction Services Program Quality Dashboard

Reporting Period: July 2022 - June 2023 (Data as of Sep 25, 2023)

Program Activity

Measure	Actual	1 Yr Ago	Variance %	
Unique Clients	18	11	64%	•
Admits	8	11	-27%	•
Discharges	-	1	-100%	•
Service Hours	53	28	88%	•

Recovery

National Recovery Measures (NOMS)	Actual % vs Goal %	Actual	Actual %	Goal %	State Avg	Actual vs Goal
Stable Living Situation		14	78%	85%	86%	-7%
Service Utilization						
	Actual % vs Goal %	Actual	Actual %	Goal %	State Avg	Actual vs Goal
Clients Receiving Services		16	89%	90%	97%	-1%

Data Submission Quality

Data Entry	Actual	State Avg	
✓ Valid NOMS Data	98%	97%	
On-Time Periodic	Actual	State Avg	
6 Month Updates	82%	81%	

Data Entry Actual







^{*} State Avg based on 118 Active Supportive Housing – Scattered Site Programs

Next Step

Hands on Hartford

Mental Health - Case Management - Supportive Housing - Scattered Site

Connecticut Dept of Mental Health and Addiction Services Program Quality Dashboard

Goal %

State Avg

Actual vs Goal

Reporting Period: July 2022 - June 2023 (Data as of Sep 25, 2023)

Actual %

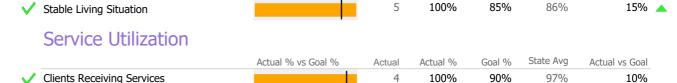
Actual

Program Activity

Measure	Actual	1 Yr Ago	Variance %
Unique Clients	5	5	0%
Admits	-	-	
Discharges	1	-	
Service Hours	35	38	-7%

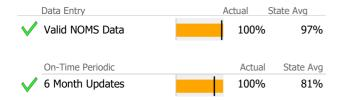
Recovery

National Recovery Measures (NOMS)



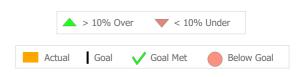
Actual % vs Goal %

Data Submission Quality



Data Submitted to DMHAS by Month





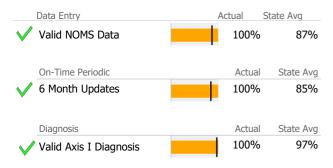
^{*} State Avg based on 118 Active Supportive Housing – Scattered Site Programs

Reporting Period: July 2022 - June 2023 (Data as of Sep 25, 2023)

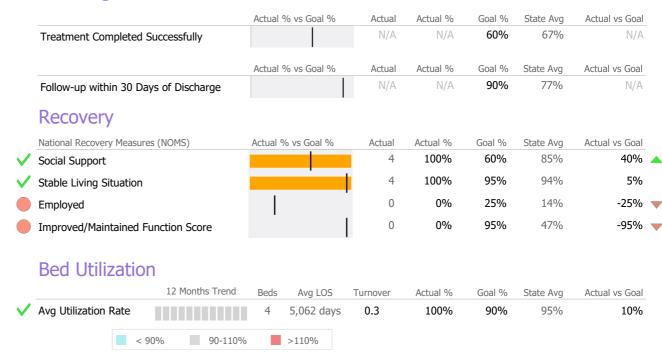
Program Activity

Measure	Actual	1 Yr Ago	Variance %
Unique Clients	4	4	0%
Admits	-	-	
Discharges	-	-	
Bed Days	1,460	1,460	0%

Data Submission Quality

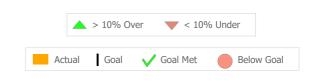


Discharge Outcomes



Data Submitted to DMHAS by Month





^{*} State Avg based on 85 Active Supervised Apartments Programs

Social Innovation Fund

Hands on Hartford

Mental Health - Case Management - Supportive Housing - Scattered Site

Connecticut Dept of Mental Health and Addiction Services Program Quality Dashboard

Reporting Period: July 2022 - June 2023 (Data as of Sep 25, 2023)

Program Activity Recovery

Measure	Actual	1 Yr Ago	Variance %
Unique Clients	12	11	9%
Admits	1	-	
Discharges	1	-	
Service Hours	76	97	-22% 🔻

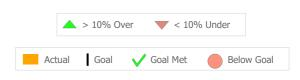
	•						
	National Recovery Measures (NOMS)	Actual % vs Goal %	Actual	Actual %	Goal %	State Avg	Actual vs Goal
	Stable Living Situation		10	83%	85%	86%	-2%
	Service Utilization						
		Actual % vs Goal %	Actual	Actual %	Goal %	State Avg	Actual vs Goal
V	Clients Receiving Services		10	91%	90%	97%	1%

Data Submission Quality

Data Entry	Actual	State Avg	
✓ Valid NOMS Data	99%	97%	
On-Time Periodic	Actua	ol State Avg	
6 Month Updates	82%	81%	







* State Avg based on 118 Active Supportive Housing – Scattered Site Programs