Connecticut Dept of Mental Health and Addiction Services
Provider Quality Dashboard

Reporting Period: July 2022 - June 2023 (Data as of Sep 25, 2023)

Provider Activity Measure Monthly Trend Actual 1 Yr Ago Variance % **Unique Clients** 0% 2,067 2,076 Admits 599 643 -7% Discharges 605 605 0% Service Hours 16,180 9% 14,847 ▲ > 10% Over 1 Yr Ago > 10% Under 1Yr Ago Clients by Level of Care Program Type Level of Care Type % **Addiction** Medication Assisted Treatment 1,997 94.0% Recovery Support 128 6.0%



Gender Age # % State Avg % State Avg 64% 2% Male 1,314 59% 18-25 36 10% Female 746 36% 41% 26-34 459 22% 21% Transgender 0% 33% 35-44 682 24% 21% 45-54 431 18% 55-64 331 16% 18% **Race** % State Avg 65+ 128 6% 9% White/Caucasian 1,740 84% 60% **Ethnicity** Other 159 8% 12% # % State Avg Black/African American 148 7% 18% Non-Hispanic 1,565 76% 67% Am. Indian/Native Alaskan 6 0% 1% Hisp-Puerto Rican 216 10% 10% Asian 5 0% 1% Hispanic-Other 9% 162 8% Hawaiian/Other Pacific Islander 0% 0% Unknown 6% 13% 122 Unknown 0% 7% Hispanic-Mexican 2 0% 1% Multiple Races 0% 1% Hispanic-Cuban 0% Unique Clients State Avg ▲ > 10% Over State Avg ▼ > 10% Under State Avg

Dnbry MM 1.3 051723

Connecticut Counseling Centers Inc.

Addiction - Medication Assisted Treatment - Methadone Maintenance

Connecticut Dept of Mental Health and Addiction Services Program Quality Dashboard

Reporting Period: July 2022 - June 2023 (Data as of Sep 25, 2023)

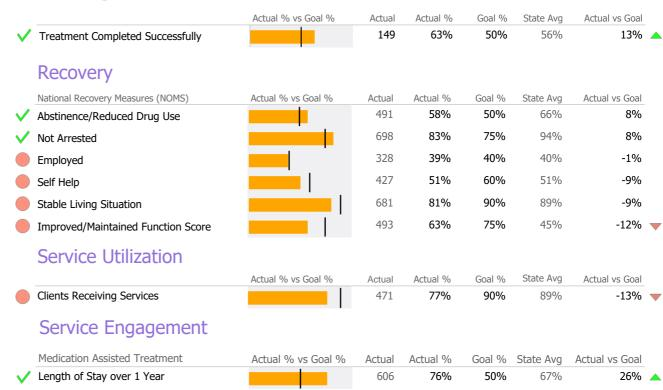
Program Activity

Measure	Actual	1 Yr Ago	Variance %
Unique Clients	794	840	-5%
Admits	203	233	-13% 🔻
Discharges	236	265	-11% 🔻
Service Hours	4,169	4,112	1%

Data Submission Quality

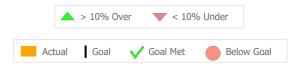
Data Entry	Actual	State Avg
✓ Valid NOMS Data	100	98%
✓ Valid TEDS Data	100	99%
	•	
On-Time Periodic	Act	ual State Avg
6 Month Updates	75	5% 77%
Diagnosis	Act	ual State Avg
✓ Valid Axis I Diagnosis	100	100%

Discharge Outcomes



Data Submitted to DMHAS by Month

	Jul	Aug	Sep	Oct	Nov	Dec	Jan	Feb	Mar	Apr	May	Jun	% Months Submitted
Admissions													100%
Discharges													100%
Services													100%
	1 or mo	re Record	ls Subm	itted to	DMHAS	;							



^{*} State Avg based on 37 Active Methadone Maintenance Programs

Reporting Period: July 2022 - June 2023 (Data as of Sep 25, 2023)

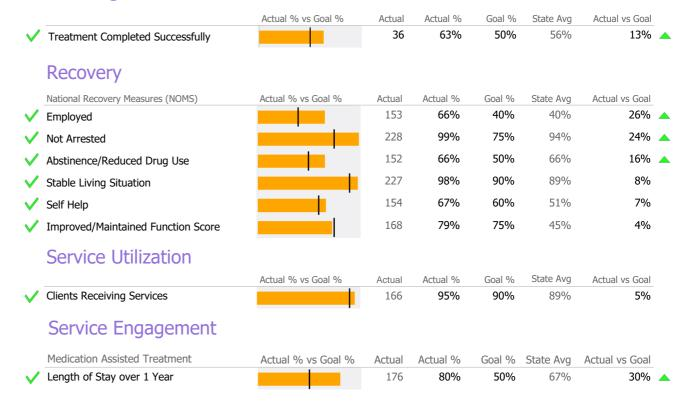
Program Activity

Measure	Actual	1 Yr Ago	Variance %	
Unique Clients	220	237	-7%	
Admits	48	61	-21%	•
Discharges	57	64	-11%	•
Service Hours	2,522	2,968	-15%	•

Data Submission Quality

Data Entry	Actual	State Avg
✓ Valid NOMS Data	100%	98%
✓ Valid TEDS Data	100%	99%
	•	
On-Time Periodic	Actual	State Avg
6 Month Updates	96%	77%
	•	
Diagnosis	Actual	State Avg
✓ Valid Axis I Diagnosis	100%	100%

Discharge Outcomes



Data Submitted to DMHAS by Month





^{*} State Avg based on 37 Active Methadone Maintenance Programs

Connecticut Dept of Mental Health and Addiction Services Program Quality Dashboard

Reporting Period: July 2022 - June 2023 (Data as of Sep 25, 2023)

Program Activity

Measure	Actual	1 Yr Ago	Variance %	
Unique Clients	128	36	256%	•
Admits	94	35	169%	•
Discharges	44	1	4300%	•
Service Hours	196	-		

Data Submitted to DMHAS by Month

Jul Aug Sep Oct Nov Dec Jan Feb Mar Apr May Jun % Months Submitted

Admissions

Discharges

Services

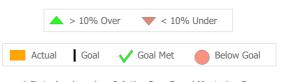
DMHAS by Month

Feb Mar Apr May Jun % Months Submitted

75%

92%





^{*} State Avg based on 9 Active Peer Based Mentoring Programs

Reporting Period: July 2022 - June 2023 (Data as of Sep 25, 2023)

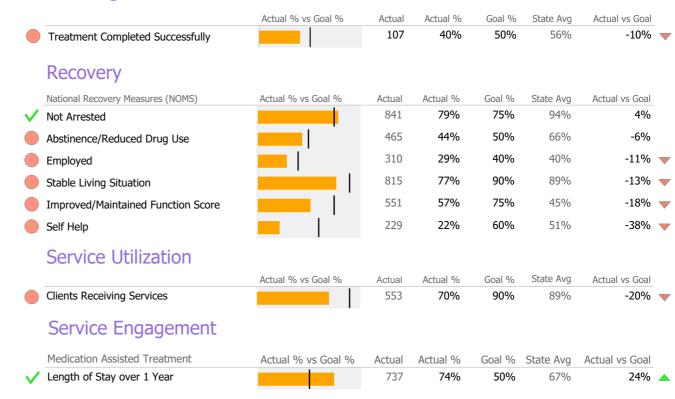
Program Activity

Measure	Actual	1 Yr Ago	Variance %	
Unique Clients	999	998	0%	
Admits	254	314	-19%	•
Discharges	267	275	-3%	
Service Hours	9,293	7,741	20%	•

Data Submission Quality

Data Entry	Actual	State Avg
✓ Valid NOMS Data	99%	98%
✓ Valid TEDS Data	100%	99%
	•	
On-Time Periodic	Actua	l State Avg
6 Month Updates	64%	77%
Diagnosis	Actua	l State Avg
✓ Valid Axis I Diagnosis	100%	100%

Discharge Outcomes



Data Submitted to DMHAS by Month

	Ju	l Aug	Sep	Oct	Nov	Dec	Jan	Feb	Mar	Apr	May	Jun	% Months Submitted
Admissions													100%
Discharges													100%
Services													100%
	1 or	more Reco	rds Subn	nitted to	DMHAS								



^{*} State Avg based on 37 Active Methadone Maintenance Programs