
Reporting Period: July 2022 - June 2023 (Data as of Sep 25, 2023)

Provider Activity 1 Yr Ago Variance % Monthly Trend Actual Measure **Unique Clients** 129 120 8% Admits 29 30 -3% Discharges 26 21 24% Service Hours 1,671 12% 🔺 1,486 ▲ > 10% Over 1 Yr Ago > 10% Under 1Yr Ago Clients by Level of Care Program Type Level of Care Type % **Mental Health** Case Management 129 100.0%



Client Demographics



ARPA-SHP

Central CT Coast YMCA

Mental Health - Case Management - Supportive Housing - Scattered Site

Connecticut Dept of Mental Health and Addiction Services Program Quality Dashboard

Reporting Period: July 2022 - June 2023 (Data as of Sep 25, 2023)

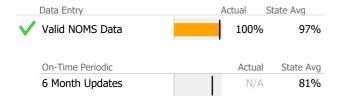
Program Activity

| Measure | Actual | 1 Yr Ago | Variance % |
|----------------|--------|----------|------------|
| Unique Clients | 7 | | |
| Admits | 7 | - | |
| Discharges | - | - | |
| Service Hours | 37 | _ | |

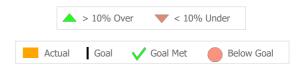
Recovery

| | National Recovery Measures (NOMS) | Actual % vs Goal % | Actual | Actual % | Goal % | State Avg | Actual vs Goal |
|----------|-----------------------------------|--------------------|--------|----------|--------|-----------|----------------|
| V | Stable Living Situation | | 7 | 100% | 85% | 86% | 15% |
| | Service Utilization | | | | | | |
| | | Actual % vs Goal % | Actual | Actual % | Goal % | State Avg | Actual vs Goal |
| V | Clients Receiving Services | | 7 | 100% | 90% | 97% | 10% |

Data Submission Quality







* State Avg based on 118 Active Supportive Housing – Scattered Site Programs

Bridgeport Housing First

Central CT Coast YMCA

Mental Health - Case Management - Supportive Housing - Scattered Site

Connecticut Dept of Mental Health and Addiction Services
Program Quality Dashboard

Goal %

State Ava

Actual vs Goal

Reporting Period: July 2022 - June 2023 (Data as of Sep 25, 2023)

Actual %

Program Activity

| Measure | Actual | 1 Yr Ago | Variance % | |
|----------------|--------|----------|------------|---|
| Unique Clients | 7 | 6 | 17% | • |
| Admits | 2 | 2 | 0% | |
| Discharges | 4 | 1 | 300% | • |
| Service Hours | 18 | 35 | -48% | • |

Recovery

National Recovery Measures (NOMS)

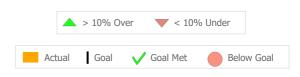
| | 114101141 11666161 1 16464165 (116116) | / totalai /0 /0 00 ai /0 | , ,,,,,,,,,,,,,,,,,,,,,,,,,,,,,,,,,,,,, | 7 10 00 01 70 | 0001 70 | 010107119 | 7100001 10 0001 |
|----------|--|--------------------------|---|---------------|---------|-----------|-----------------|
| V | Stable Living Situation | | 6 | 86% | 85% | 86% | 1% |
| | Service Utilization | | | | | | |
| | | Actual % vs Goal % | Actual | Actual % | Goal % | State Avg | Actual vs Goal |
| V | Clients Receiving Services | | 3 | 100% | 90% | 97% | 10% |

Actual % vs Goal %

Data Submission Quality

| Data Entry | Actual | State Avg |
|-------------------|--------|-----------|
| ✓ Valid NOMS Data | 100% | 97% |
| On-Time Periodic | Actual | State Avg |
| 6 Month Updates | 100% | 81% |





^{*} State Avg based on 118 Active Supportive Housing – Scattered Site Programs

Crescent Apartments

Central CT Coast YMCA

Mental Health - Case Management - Supportive Housing - Development

Connecticut Dept of Mental Health and Addiction Services Program Quality Dashboard

Goal %

State Avg

Actual vs Goal

Reporting Period: July 2022 - June 2023 (Data as of Sep 25, 2023)

Actual %

Program Activity

| Measure | Actual | 1 Yr Ago | Variance % | |
|----------------|--------|----------|------------|---|
| Unique Clients | 23 | 24 | -4% | |
| Admits | 6 | 5 | 20% | • |
| Discharges | 4 | 7 | -43% | • |
| Service Hours | 355 | 354 | 0% | |

Recovery

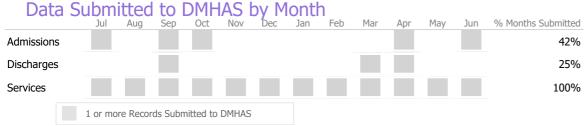
National Recovery Measures (NOMS)

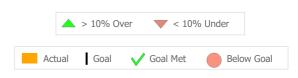
| V | Stable Living Situation | | 23 | 100% | 85% | 94% | 15% |
|----------|----------------------------|--------------------|--------|----------|--------|-----------|----------------|
| | Service Utilization | | | | | | |
| | | Actual % vs Goal % | Actual | Actual % | Goal % | State Avg | Actual vs Goal |
| V | Clients Receiving Services | | 19 | 100% | 90% | 98% | 10% |

Actual % vs Goal %

Data Submission Quality

| Data Entry | Actual | State Avg |
|-------------------|--------|-------------|
| ✓ Valid NOMS Data | 100% | 99% |
| On-Time Periodic | Actua | I State Avg |
| 6 Month Updates | 100% | 85% |





* State Avg based on 66 Active Supportive Housing - Development Programs

Fairfield Apartments

Central CT Coast YMCA

Mental Health - Case Management - Supportive Housing - Development

Connecticut Dept of Mental Health and Addiction Services Program Quality Dashboard

Reporting Period: July 2022 - June 2023 (Data as of Sep 25, 2023)

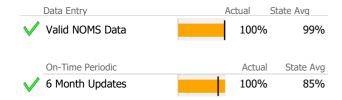
Program Activity

| Measure | Actual | 1 Yr Ago | Variance % | |
|----------------|--------|----------|------------|--|
| Unique Clients | 22 | 21 | 5% | |
| Admits | 5 | 4 | 25% 🔺 | |
| Discharges | 5 | 4 | 25% 🔺 | |
| Service Hours | 326 | 329 | -1% | |

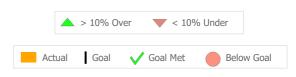
Recovery

| | National Recovery Measures (NOMS) | Actual % vs Goal % | Actual | Actual % | Goal % | State Avg | Actual vs Goal |
|----------|-----------------------------------|--------------------|--------|----------|--------|-----------|----------------|
| ✓ | Stable Living Situation | | 22 | 100% | 85% | 94% | 15% |
| | Service Utilization | | | | | | |
| | | Actual % vs Goal % | Actual | Actual % | Goal % | State Avg | Actual vs Goal |
| / | Clients Receiving Services | | 17 | 100% | 90% | 98% | 10% |

Data Submission Quality







^{*} State Avg based on 66 Active Supportive Housing – Development Programs

Franklin Apartments

Central CT Coast YMCA

Mental Health - Case Management - Supportive Housing - Development

Connecticut Dept of Mental Health and Addiction Services
Program Quality Dashboard

Reporting Period: July 2022 - June 2023 (Data as of Sep 25, 2023)

Program Activity

| Measure | Actual | 1 Yr Ago | Variance % | |
|----------------|--------|----------|------------|---|
| Unique Clients | 28 | 29 | -3% | |
| Admits | 5 | 7 | -29% | • |
| Discharges | 5 | 6 | -17% | • |
| Service Hours | 421 | 276 | 52% | • |


Recovery



Data Submission Quality

| Data Entry | Actual | State Avg |
|-------------------|--------|-------------|
| ✓ Valid NOMS Data | 100% | 99% |
| On-Time Periodic | Actua | l State Avg |
| 6 Month Updates | 95% | 85% |





^{*} State Avg based on 66 Active Supportive Housing – Development Programs

Mental Health - Case Management - Supportive Housing – Scattered Site

Connecticut Dept of Mental Health and Addiction Services
Program Quality Dashboard

Reporting Period: July 2022 - June 2023 (Data as of Sep 25, 2023)

Program Activity

| Measure | Actual | 1 Yr Ago | Variance % | |
|----------------|--------|----------|------------|---|
| Unique Clients | 9 | 7 | 29% | • |
| Admits | 2 | 5 | -60% | • |
| Discharges | 6 | - | | |
| Service Hours | 34 | 48 | -29% | • |

Recovery

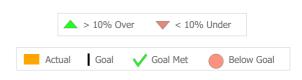
| 1 | Clients Receiving Services | | 3 | 100% | 90% | 97% | 10% |
|---|-----------------------------------|--------------------|--------|----------|--------|-----------|----------------|
| | | Actual % vs Goal % | Actual | Actual % | Goal % | State Avg | Actual vs Goal |
| | Service Utilization | | | | | | |
| | Stable Living Situation | | 7 | 78% | 85% | 86% | -7% |
| | National Recovery Measures (NOMS) | Actual % vs Goal % | Actual | Actual % | Goal % | State Avg | Actual vs Goal |

Data Submission Quality

| Data Entry | Actual | State Avg |
|-------------------|--------|-------------|
| ✓ Valid NOMS Data | 100% | 97% |
| On-Time Periodic | Actua | l State Avg |
| 6 Month Updates | 100% | 81% |

Data Submitted to DMHAS by Month





* State Avg based on 118 Active Supportive Housing – Scattered Site Programs

ODFC 0324

Central CT Coast YMCA

Mental Health - Case Management - Supportive Housing - Scattered Site

Connecticut Dept of Mental Health and Addiction Services
Program Quality Dashboard

Goal %

State Avg

Actual vs Goal

Reporting Period: July 2022 - June 2023 (Data as of Sep 25, 2023)

Actual %

Program Activity

| Measure | Actual | 1 Yr Ago | Variance % | |
|----------------|--------|----------|------------|---|
| Unique Clients | 1 | 1 | 0% | |
| Admits | - | 1 | -100% | • |
| Discharges | - | - | | |
| Service Hours | 7 | 5 | 50% | • |

Recovery

National Recovery Measures (NOMS)

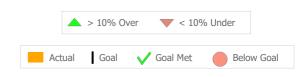
| / | Stable Living Situation | | 1 | 100% | 85% | 86% | 15% |
|----------|----------------------------|--------------------|--------|----------|--------|-----------|----------------|
| | Service Utilization | | | | | | |
| | | Actual % vs Goal % | Actual | Actual % | Goal % | State Avg | Actual vs Goal |
| V | Clients Receiving Services | | 1 | 100% | 90% | 97% | 10% |

Actual % vs Goal %

Data Submission Quality

| Data Entry | Actual | State Avg |
|-------------------|--------|-------------|
| ✓ Valid NOMS Data | 100% | 97% |
| On-Time Periodic | Actua | l State Avg |
| 6 Month Updates | 100% | 81% |





^{*} State Avg based on 118 Active Supportive Housing – Scattered Site Programs

Tax Credit Apartments

Central CT Coast YMCA

Mental Health - Case Management - Supportive Housing - Development

Connecticut Dept of Mental Health and Addiction Services Program Quality Dashboard

Reporting Period: July 2022 - June 2023 (Data as of Sep 25, 2023)

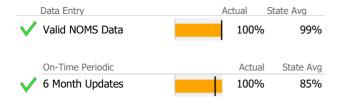
Program Activity

| Measure | Actual | 1 Yr Ago | Variance % | |
|----------------|--------|----------|---------------|---|
| Unique Clients | 32 | 33 | -3% | |
| Admits | 2 | 6 | -67% ▼ | • |
| Discharges | 2 | 3 | -33% ▼ | • |
| Service Hours | 472 | 441 | 7% | |

Recovery


| | National Recovery Measures (NOMS) | Actual % vs Goal % | Actual | Actual % | Goal % | State Avg | Actual vs Goal |
|----------|-----------------------------------|--------------------|--------|----------|--------|-----------|----------------|
| ✓ | Stable Living Situation | | 32 | 100% | 85% | 94% | 15% |
| | Service Utilization | | | | | | |
| | | Actual % vs Goal % | Actual | Actual % | Goal % | State Avg | Actual vs Goal |
| / | Clients Receiving Services | | 30 | 100% | 90% | 98% | 10% |

Data Submission Quality



Data Submitted to DMHAS by Month





* State Avg based on 66 Active Supportive Housing – Development Programs