Reporting Period: July 2022 - June 2023 (Data as of Sep 25, 2023)

Provider Activity Client Demographics Actual 1 Yr Ago Variance % Monthly Trend Measure Gender Age # State Avg State Avg **Unique Clients** 4,222 3,741 13% 🔺 18-25 2,919 69% 59% 249 6% 10% Male 11% 🔺 Admits 5,432 4,872 Female 1,301 31% 41% 26-34 809 19% 21% Discharges 5,295 9% 4,872 Transgender 0% 35-44 1,165 28% 24% 45-54 891 21% 18% Service Hours **-11%** ▼ 4,525 5,070 55-64 848 20% 18% **Race** # % State Avg 65+ 249 6% 9% White/Caucasian 2,910 69% 60% ▲ > 10% Over 1 Yr Ago > 10% Under 1Yr Ago **Ethnicity** Other 12% 623 15% % State Avg 77% Black/African American 574 14% 18% Non-Hispanic 3,230 67% Clients by Level of Care Unknown 48 1% 7% Hisp-Puerto Rican 452 11% 10% Program Type Level of Care Type % Multiple Races 37 1% 1% Hispanic-Other 252 6% 9% Addiction Asian 13 0% 1% 5% Unknown 223 13% Recovery Support 4,088 96.6% Am. Indian/Native Alaskan 0% 10 1% Hispanic-Mexican 1% 1% 52 Hawaiian/Other Pacific Islander 0% 0% **Forensic SA** Hispanic-Cuban 13 0% 0% Recovery Support 142 3.4%

Survey Data Not Available

▲ > 10% Over State Avg

> 10% Under State Avg

Unique Clients State Avg

Connecticut Dept of Mental Health and Addiction Services Program Quality Dashboard

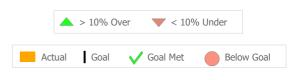
Reporting Period: July 2022 - June 2023 (Data as of Sep 25, 2023)

Program Activity

Measure	Actual	1 Yr Ago	Variance %
Unique Clients	4,088	3,738	9%
Admits	5,293	4,872	9%
Discharges	5,293	4,872	9%
Service Hours	4,280	5,070	-16% 🔻

Data Submitted to DMHAS by Month

	Jul	Aug	Sep	Oct	Nov	Dec	Jan	Feb	Mar	Apr	May	Jun	% Months Submitted
Admissions													100%
Discharges													100%
Services													100%
	1 or m	ore Recor	ds Subr	nitted to	DMHAS	5							

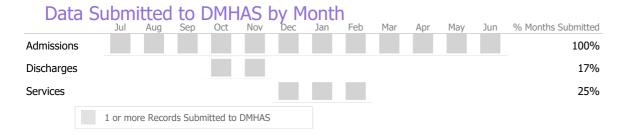


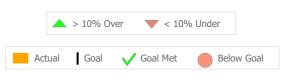
^{*} State Avg based on 9 Active Peer Based Mentoring Programs

Reporting Period: July 2022 - June 2023 (Data as of Sep 25, 2023)

Program Activity

Measure	Actual	1 Yr Ago	Variance %	
Unique Clients	142	3	4633%	•
Admits	139	-		
Discharges	2	-		
Service Hours	245	-		





* State Avg based on 1 Active Peer Based Mentoring Programs