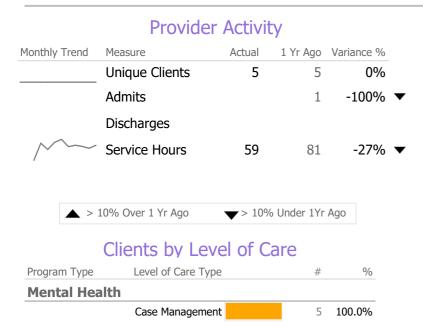
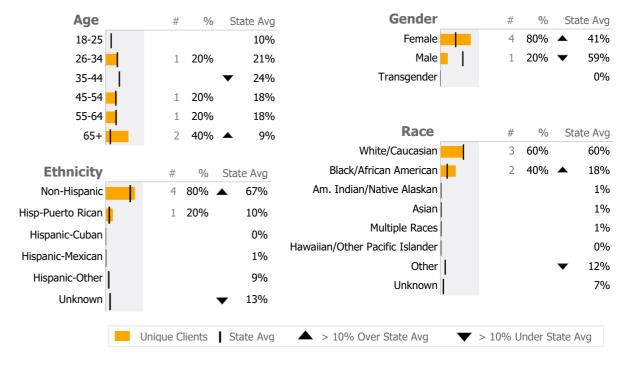
Reporting Period: July 2022 - June 2023 (Data as of Sep 25, 2023)





## **Client Demographics**



#### **Supportive Housing**

Beth El Center Inc.

Mental Health - Case Management - Supportive Housing - Development

Connecticut Dept of Mental Health and Addiction Services Program Quality Dashboard

Reporting Period: July 2022 - June 2023 (Data as of Sep 25, 2023)

100%

90%

98%

10%

# **Program Activity**

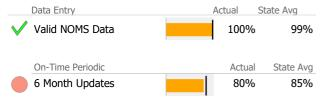
Measure	Actual	1 Yr Ago	Variance %
Unique Clients	5	5	0%
Admits	-	1	<b>-100% ▼</b>
Discharges	-	-	
Service Hours	59	81	-27% <b>▼</b>

### Recovery

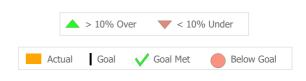
Clients Receiving Services

	National Recovery Measures (NOMS)	Actual % vs Goal %	Actual	Actual %	Goal %	State Avg	Actual vs Goal
<b>\</b>	Stable Living Situation		5	100%	85%	94%	15%
	Service Utilization						
		Actual % vs Coal %	Actual	Actual 0/-	Coal 9/-	State Avo	Actual vs Coal

### **Data Submission Quality**







\* State Avg based on 66 Active Supportive Housing - Development Programs