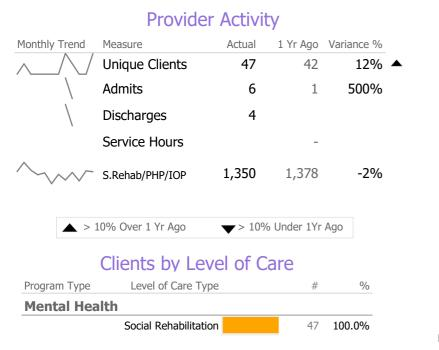
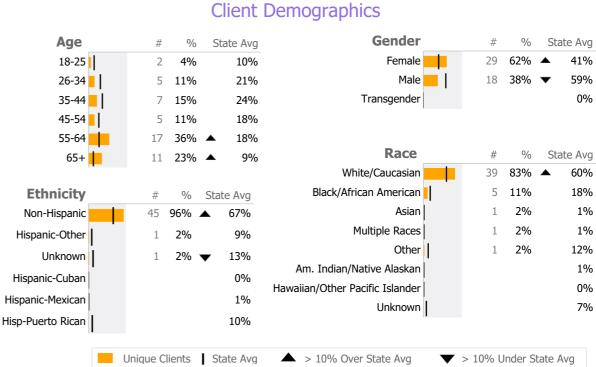
Reporting Period: July 2022 - June 2023 (Data as of Sep 25, 2023)





Survey Data Not Available

Arts for Mental Health

Artreach Inc.

Mental Health - Social Rehabilitation - Social Rehabilitation

Connecticut Dept of Mental Health and Addiction Services Program Quality Dashboard

Reporting Period: July 2022 - June 2023 (Data as of Sep 25, 2023)

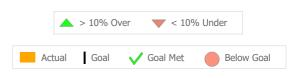
Program Activity

Measure	Actual	1 Yr Ago	Variance %	
Unique Clients	47	42	12%	•
Admits	6	1	500%	•
Discharges	4	-		
Service Hours	-	-		
Social Rehab/PHP/IOP Days	1,350	1,378	-2%	

Service Utilization







^{*} State Avg based on 34 Active Social Rehabilitation Programs