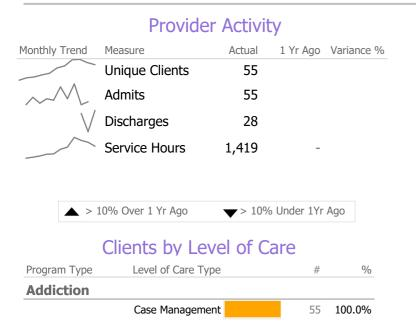
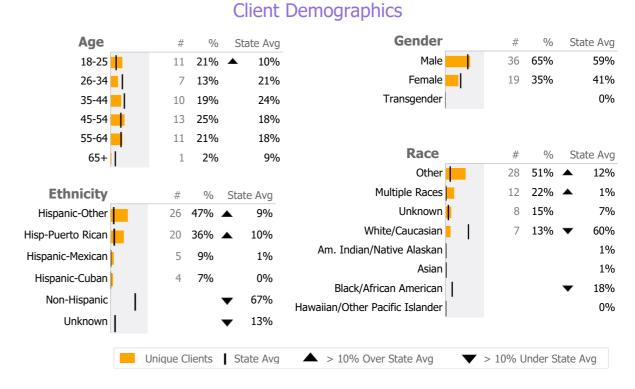
Reporting Period: July 2022 - June 2023 (Data as of Sep 25, 2023)





Survey Data Not Available

Latino Outreach

Apex

Addiction - Case Management - Outreach & Engagement

Connecticut Dept of Mental Health and Addiction Services Program Quality Dashboard

Reporting Period: July 2022 - June 2023 (Data as of Sep 25, 2023)

Program Activity

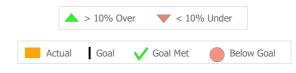
Measure	Actual	1 Yr Ago	Variance %
Unique Clients	55		
Admits	55	-	
Discharges	28	-	
Service Hours	1,419	-	

Service Engagement



Data Submitted to DMHAS by Month

						\sim ,							
	Jul	Aug	Sep	Oct	Nov	Dec	Jan	Feb	Mar	Apr	May	Jun	% Months Submitted
Admissions	5												83%
Discharges	5												25%
Services													75%
	1 or m	ore Recor	ds Subn	nitted to	DMHAS	5							



^{*} State Avg based on 25 Active Outreach & Engagement Programs