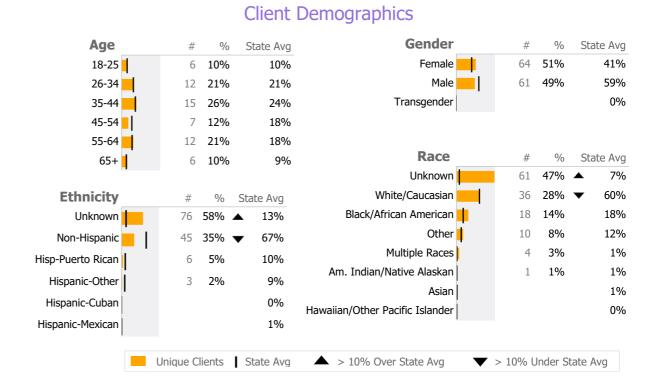
Reporting Period: July 2022 - June 2023 (Data as of Sep 25, 2023)

Provider Activity 1 Yr Ago Variance % Monthly Trend Measure Actual **Unique Clients** 130 111 17% 8% Admits 55 51 Discharges 80 35 129% Service Hours 20% 🔺 1,616 1,347 ▲ > 10% Over 1 Yr Ago > 10% Under 1Yr Ago Clients by Level of Care Program Type Level of Care Type % **Mental Health** Recovery Support 130 100.0%



Survey Data Not Available

Olmstead Program

Advocacy Unlimited

Mental Health - Recovery Support - Other

Connecticut Dept of Mental Health and Addiction Services

Program Quality Dashboard

Reporting Period: July 2022 - June 2023 (Data as of Sep 25, 2023)

Program Activity

Measure	Actual	1 Yr Ago	Variance %	
Unique Clients	11	10	10%	
Admits	4	4	0%	
Discharges	8	3	167%	•
Service Hours	12	19	-35%	•

Data Submitted to DMHAS by Month

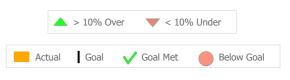
Jul Aug Sep Oct Nov Dec Jan Feb Mar Apr May Jun % Months Submitted

Admissions

Discharges

Services

1 or more Records Submitted to DMHAS



^{*} State Avg based on 1 Active Other Programs

Program Activity

Measure	Actual	1 Yr Ago	Variance %	
Unique Clients	120	102	18%	•
Admits	51	47	9%	
Discharges	72	32	125%	•
Service Hours	1,604	1,329	21%	•

Data Submitted to DMHAS by Month

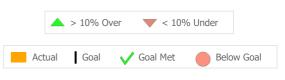
Jul Aug Sep Oct Nov Dec Jan Feb Mar Apr May Jun % Months Submitted

Admissions

Discharges

Services

1 or more Records Submitted to DMHAS



* State Avg based on 2 Active Peer Based Mentoring Programs