Reporting Period: July 2022 - June 2023 (Data as of Sep 25, 2023)

Provider Activity Monthly Trend Actual 1 Yr Ago Variance % Measure **Unique Clients** 1,264 -7% 1,355 Admits 796 846 -6% Discharges 803 887 -9% Service Hours 18,580 16,872 10% ▲ > 10% Over 1 Yr Ago > 10% Under 1Yr Ago Clients by Level of Care Program Type Level of Care Type % **Addiction**

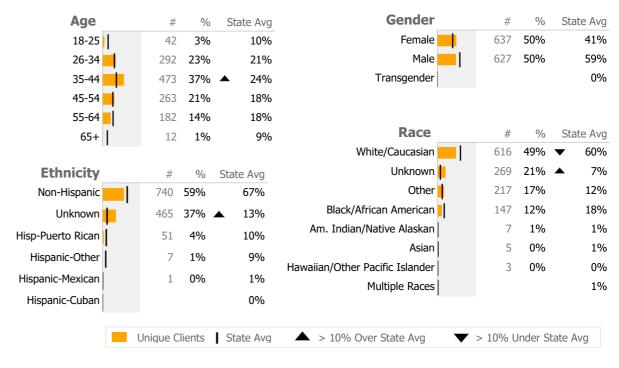
Case Management

1.264

100.0%



Client Demographics



ERSC-SA CM780724

Advanced Behavioral Health

Addiction - Case Management - Standard Case Management

Connecticut Dept of Mental Health and Addiction Services Program Quality Dashboard

Reporting Period: July 2022 - June 2023 (Data as of Sep 25, 2023)

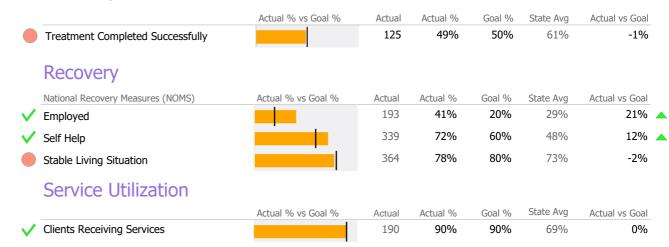
Program Activity

Measure	Actual	1 Yr Ago	Variance %	
Unique Clients	452	391	16%	•
Admits	266	198	34%	•
Discharges	257	196	31%	•
Service Hours	5,143	4,467	15%	•

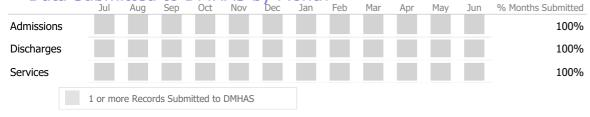
Data Submission Quality

Data Entry	Ad	ctual	State Avg
Valid NOMS Data		89%	94%
On-Time Periodic		Actual	State Avg
6 Month Updates		66%	38%

Discharge Outcomes



Data Submitted to DMHAS by Month





^{*} State Avg based on 13 Active Standard Case Management Programs

GAInten.Case Mgmt780725

Advanced Behavioral Health

Addiction - Case Management - Intensive Case Management

Connecticut Dept of Mental Health and Addiction Services Program Quality Dashboard

Reporting Period: July 2022 - June 2023 (Data as of Sep 25, 2023)

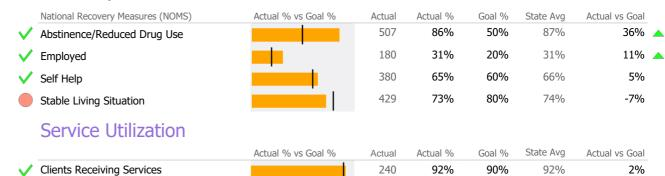
Program Activity

Measure	Actual	1 Yr Ago	Variance %	
Unique Clients	569	633	-10%	•
Admits	332	401	-17%	•
Discharges	326	413	-21%	•
Service Hours	12,084	11,355	6%	

Data Submission Quality

Data Entry	Actua	al St	ate Avg
✓ Valid NOMS Data		86%	86%
On-Time Periodic	A	Actual	State Avg
√ 6 Month Updates		69%	69%

Recovery



Data Submitted to DMHAS by Month

	Jul	Aug	Sep	Oct	Nov	Dec	Jan	Feb	Mar	Apr	May	Jun	% Months Submitted
Admissions													100%
Discharges													92%
Services													100%
	1 or n	nore Reco	rds Subn	nitted to	DMHAS	5							



^{*} State Avg based on 1 Active Intensive Case Management Programs

Connecticut Dept of Mental Health and Addiction Services Program Quality Dashboard

Reporting Period: July 2022 - June 2023 (Data as of Sep 25, 2023)

Program Activity

Measure	Actual	1 Yr Ago	Variance %
Unique Clients	217	220	-1%
Admits	194	180	8%
Discharges	178	180	-1%
Service Hours	1,353	1,050	29% 🔺

Service Engagement



Data Submitted to DMHAS by Month

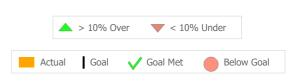
Jul Aug Sep Oct Nov Dec Jan Feb Mar Apr May Jun % Months Submitted

Admissions

Discharges

100%

1 or more Records Submitted to DMHAS



^{*} State Avg based on 25 Active Outreach & Engagement Programs

Womens Recovery Spec 780733

Advanced Behavioral Health

Addiction - Case Management - Standard Case Management

Connecticut Dept of Mental Health and Addiction Services Program Quality Dashboard

Reporting Period: July 2022 - June 2023 (Data as of Sep 25, 2023)

Program Activity

Measure	Actual	1 Yr Ago	Variance %	
Unique Clients	77	162	-52%	•
Admits	4	67	-94%	•
Discharges	42	98	-57%	•

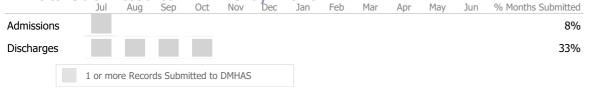
Data Submission Quality

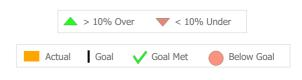
Data Entry	 Actual	State Avg
✓ Valid NOMS Data	95%	94%
On-Time Periodic	Actua	State Avg
6 Month Updates	0%	38%

Discharge Outcomes



Data Submitted to DMHAS by Month





* State Avg based on 13 Active Standard Case Management Programs