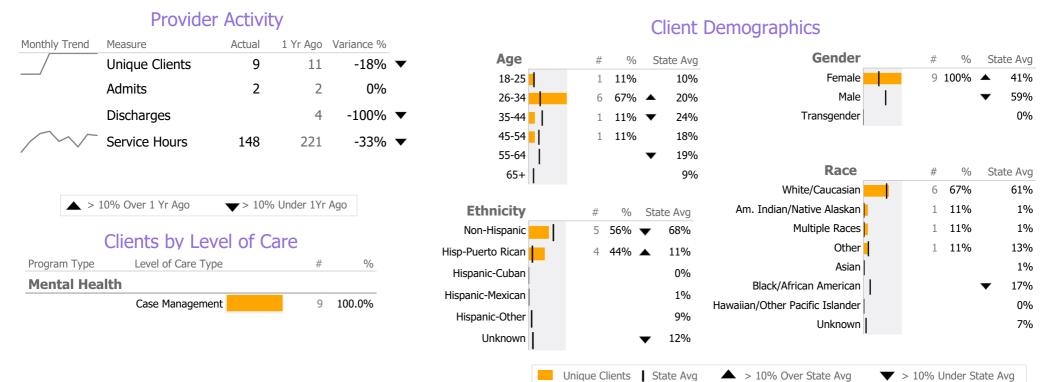
Connecticut Dept of Mental Health and Addiction Services
Provider Quality Dashboard

Reporting Period: July 2022 -March 2023 (Data as of Jul 03, 2023)



Survey Data Not Available

Thames River Supportive Housing

Thames River Community Services

Mental Health - Case Management - Supportive Housing - Scattered Site

Connecticut Dept of Mental Health and Addiction Services Program Quality Dashboard

Reporting Period: July 2022 - March 2023 (Data as of Jul 03, 2023)

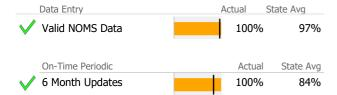
Program Activity

Measure	Actual	1 Yr Ago	Variance %	
Unique Clients	9	11	-18%	•
Admits	2	2	0%	
Discharges	-	4	-100%	•
Service Hours	148	221	-33%	•

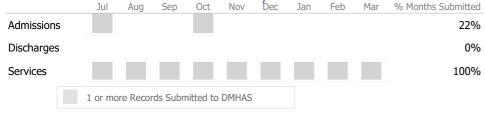
Recovery

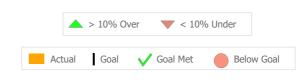
	National Recovery Measures (NOMS)	Actual % vs Goal %	Actual	Actual %	Goal %	State Avg	Actual vs Goal
V	Stable Living Situation		9	100%	85%	86%	15% 🔺
	Service Utilization						
		Actual % vs Goal %	Actual	Actual %	Goal %	State Avg	Actual vs Goal
V	Clients Receiving Services		9	100%	90%	97%	10%

Data Submission Quality



Data Submitted to DMHAS by Month





* State Avg based on 117 Active Supportive Housing – Scattered Site Programs