Connecticut Dept of Mental Health and Addiction Services Provider Quality Dashboard

100%

98%

98%

96%

95%

93%

88%

83%

Goal %

80%

80%

80%

80%

80%

80%

80%

80%

State Avg

92%

91%

93%

91%

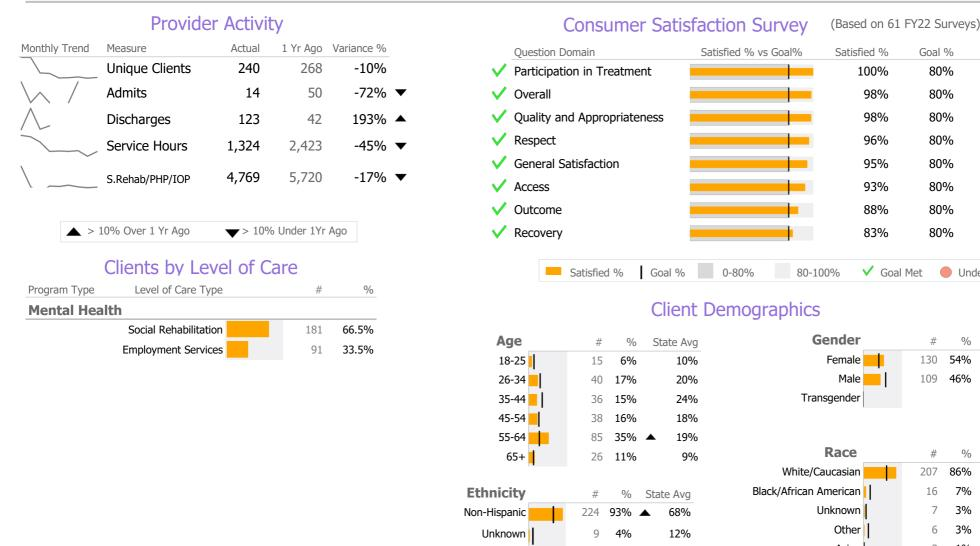
92%

88%

83%

79%

Reporting Period: July 2022 - March 2023 (Data as of Jul 03, 2023)



Social Rehab-Torrington

Prime Time House Inc.

Mental Health - Social Rehabilitation - Social Rehabilitation

Connecticut Dept of Mental Health and Addiction Services Program Quality Dashboard

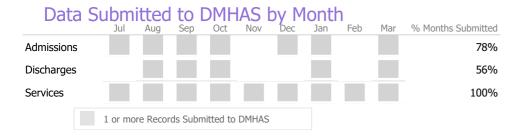
Reporting Period: July 2022 - March 2023 (Data as of Jul 03, 2023)

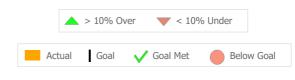
Program Activity

Measure	Actual	1 Yr Ago	Variance %	
Unique Clients	181	192	-6%	
Admits	13	18	-28%	•
Discharges	32	14	129%	•
Service Hours	1,180	1,480	-20%	•
Social Rehab/PHP/IOP Days	4,769	5,720	-17%	•

Service Utilization







^{*} State Avg based on 33 Active Social Rehabilitation Programs