
Reporting Period: July 2022 -March 2023 (Data as of Jul 03, 2023)

Provider Activity Monthly Trend Measure Actual 1 Yr Ago Variance % **Unique Clients** 27 32 -16% ▼ Admits 4 10 -60% ▼ Discharges 6 133% 14 Service Hours 180 -52% ▼ 374 ▲ > 10% Over 1 Yr Ago > 10% Under 1Yr Ago Clients by Level of Care Program Type Level of Care Type % Addiction 27 100.0% Outpatient



Client Demographics



420 Post Road SA OP 790200

Positive Directions

Addiction - Outpatient - Standard Outpatient

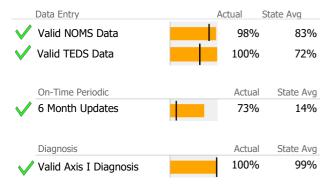
Connecticut Dept of Mental Health and Addiction Services Program Quality Dashboard

Reporting Period: July 2022 - March 2023 (Data as of Jul 03, 2023)

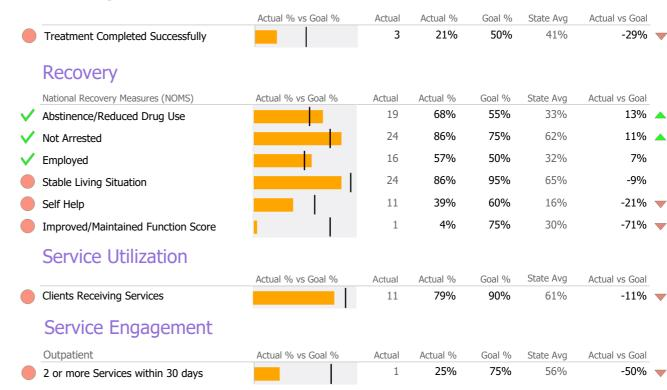
Program Activity

Measure	Actual	1 Yr Ago	Variance %	
Unique Clients	27	32	-16%	lacktriangle
Admits	4	10	-60%	•
Discharges	14	6	133%	•
Service Hours	180	374	-52%	•

Data Submission Quality

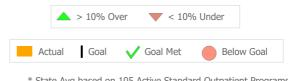


Discharge Outcomes



Data Submitted to DMHAS by Month





^{*} State Avg based on 105 Active Standard Outpatient Programs