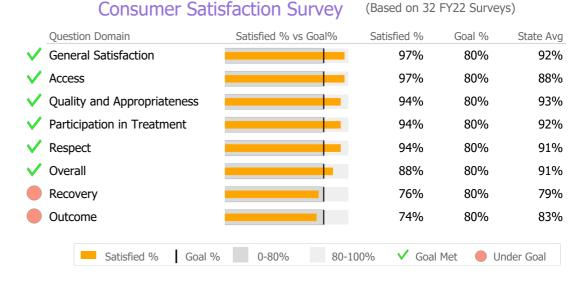
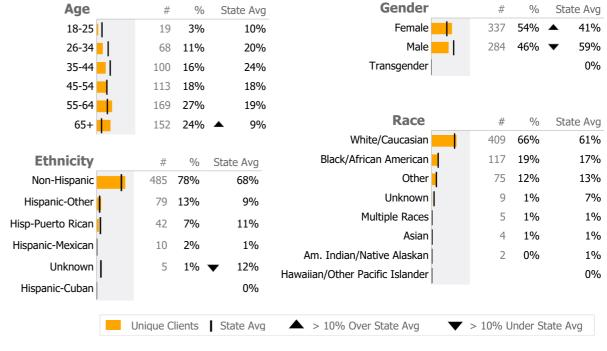
Reporting Period: July 2022 -March 2023 (Data as of Jul 03, 2023)

#### **Provider Activity** Monthly Trend Actual 1 Yr Ago Variance % Measure **Unique Clients** 621 640 -3% Admits 32 27 19% 🔺 37 62 **-40%** ▼ Discharges Service Hours -57% ▼ 1,313 3,081 ▲ > 10% Over 1 Yr Ago > 10% Under 1Yr Ago Clients by Level of Care Program Type Level of Care Type % **Mental Health** Outpatient 555 82.0% Community Support 122 18.0%



# Client Demographics



#### **Community Support Program**

Norwalk Hospital

Mental Health - Community Support - CSP

Connecticut Dept of Mental Health and Addiction Services Program Quality Dashboard

Reporting Period: July 2022 - March 2023 (Data as of Jul 03, 2023)

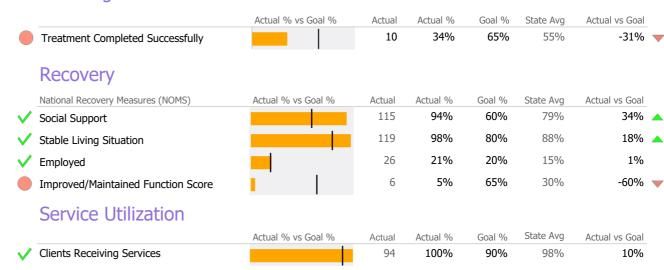
### **Program Activity**

| Measure        | Actual | 1 Yr Ago | Variance % |   |
|----------------|--------|----------|------------|---|
| Unique Clients | 122    | 124      | -2%        |   |
| Admits         | 31     | 23       | 35%        | • |
| Discharges     | 29     | 33       | -12%       | • |
| Service Hours  | 1.305  | 1.389    | -6%        |   |

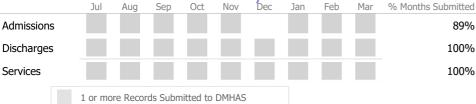
## **Data Submission Quality**

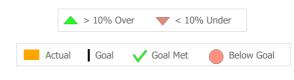
| Data Entry               | Ad | ctual  | State Avg |
|--------------------------|----|--------|-----------|
| ✓ Valid NOMS Data        |    | 100%   | 88%       |
| On-Time Periodic         |    | Actual | State Avg |
| 6 Month Updates          |    | 53%    | 86%       |
| Diagnosis                |    | Actual | State Avg |
| ✓ Valid Axis I Diagnosis |    | 100%   | 97%       |

### **Discharge Outcomes**



Data Submitted to DMHAS by Month





<sup>\*</sup> State Avg based on 36 Active CSP Programs

#### **Psychiatric Outpatient Clinic**

Norwalk Hospital

Mental Health - Outpatient - Standard Outpatient

## Connecticut Dept of Mental Health and Addiction Services Program Quality Dashboard

Reporting Period: July 2022 - March 2023 (Data as of Jul 03, 2023)

## **Program Activity**

| Measure        | Actual | 1 Yr Ago | Variance % |   |
|----------------|--------|----------|------------|---|
| Unique Clients | 555    | 587      | -5%        |   |
| Admits         | 1      | 4        | -75%       | • |
| Discharges     | 8      | 29       | -72%       | • |
| Service Hours  | 8      | 1,692    | -100%      | • |

## **Data Submission Quality**

| Data Entry             | Actual S | State Avg |
|------------------------|----------|-----------|
| ✓ Valid NOMS Data      | 99%      | 90%       |
| On-Time Periodic       | Actual   | State Avg |
| 6 Month Updates        | 13%      | 49%       |
| Diagnosis              | Actual   | State Avg |
| Valid Axis I Diagnosis | 100%     | 98%       |

1 or more Records Submitted to DMHAS

#### Discharge Outcomes

