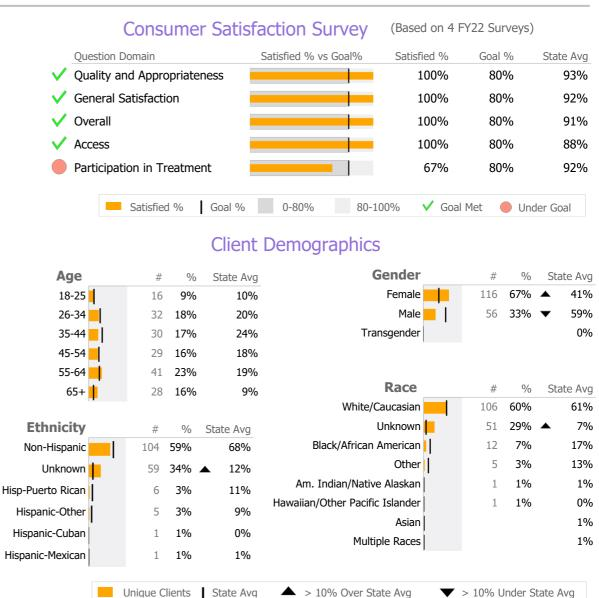
Connecticut Dept of Mental Health and Addiction Services
Provider Quality Dashboard

Reporting Period: July 2022 -March 2023 (Data as of Jul 03, 2023)

Provider Activity Monthly Trend Measure Actual 1 Yr Ago Variance % **Unique Clients** 176 224 **-21%** ▼ Admits 128 211 -39% ▼ Discharges 125 195 -36% ▼ Service Hours **-24%** ▼ 870 1,146 ▲ > 10% Over 1 Yr Ago > 10% Under 1Yr Ago Clients by Level of Care Program Type Level of Care Type % **Mental Health** Case Management 176 100.0%



Case Management Program

Middlesex Hospital Mental Health Clinic

Mental Health - Case Management - Standard Case Management

Connecticut Dept of Mental Health and Addiction Services Program Quality Dashboard

Reporting Period: July 2022 - March 2023 (Data as of Jul 03, 2023)

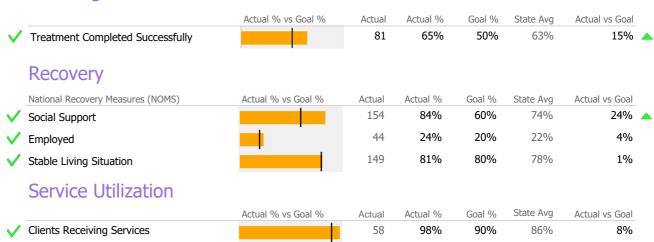
Program Activity

Measure	Actual	1 Yr Ago	Variance %	
Unique Clients	176	224	-21%	•
Admits	128	211	-39%	•
Discharges	125	195	-36%	•
Service Hours	870	1,146	-24%	•

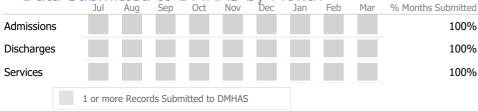
Data Submission Quality

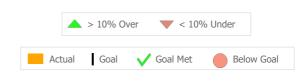
Data Entry	Actual	State Avg
Valid NOMS Data	89%	95%
On-Time Periodic	Actua	State Avg
6 Month Updates	63%	65%

Discharge Outcomes



Data Submitted to DMHAS by Month





^{*} State Avg based on 31 Active Standard Case Management Programs