Connecticut Dept of Mental Health and Addiction Services Provider Quality Dashboard

Reporting Period: July 2022 - March 2023 (Data as of Jul 03, 2023)


Provider Activity Actual 1 Yr Ago Variance % Monthly Trend Measure **Unique Clients** 118 108 9% Admits 30 14 114% 30 17 **76%** Discharges 45% 🔺 Service Hours 1,478 1,022 **Bed Days** 6,945 7,744 -10% ▲ > 10% Over 1 Yr Ago > 10% Under 1Yr Ago

Clients by Level of Care





Client Demographics



Atlantic Park Apartments

Inspirica Inc. (formerly St Luke's LifeWorks)

Mental Health - Case Management - Supportive Housing - Development

Connecticut Dept of Mental Health and Addiction Services Program Quality Dashboard

Reporting Period: July 2022 - March 2023 (Data as of Jul 03, 2023)

Program Activity

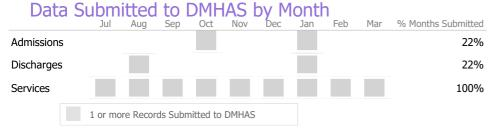
Measure	Actual	1 Yr Ago	Variance %	
Unique Clients	17	16	6%	
Admits	2	1	100%	•
Discharges	3	1	200%	•
Service Hours	63	66	-4%	

Recovery

	National Recovery Measures (NOMS)	Actual % vs Goal %	Actual	Actual %	Goal %	State Avg	Actual vs Goal
V	Stable Living Situation		17	100%	85%	94%	15% 🔺
	Service Utilization						
		Actual % vs Goal %	Actual	Actual %	Goal %	State Avg	Actual vs Goal
V	Clients Receiving Services		14	100%	90%	97%	10%

Data Submission Quality

Data Entry	Actual S	State Avg
Valid NOMS Data	84%	99%
On-Time Periodic	Actual	State Avg
6 Month Updates	0%	82%





^{*} State Avg based on 65 Active Supportive Housing - Development Programs

Colony Apartments

Inspirica Inc. (formerly St Luke's LifeWorks)

Mental Health - Case Management - Supportive Housing - Development

Connecticut Dept of Mental Health and Addiction Services Program Quality Dashboard

Reporting Period: July 2022 - March 2023 (Data as of Jul 03, 2023)

Program Activity

Measure	Actual	1 Yr Ago	Variance %	
Unique Clients	17	18	-6%	
Admits	2	3	-33%	•
Discharges	1	3	-67%	•
Service Hours	48	86	-45%	•

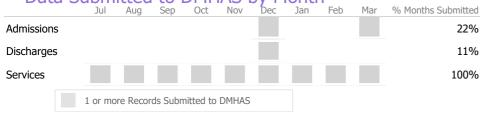
Recovery

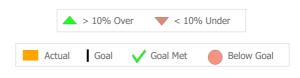
National Recovery Measures (NC	OMS) Actual % vs Goal %	Actual	Actual %	Goal %	State Avg	Actual vs Goal
✓ Stable Living Situation		16	94%	85%	94%	9%
Service Utilizatio	n					
	Actual % vs Goal %	Actual	Actual %	Goal %	State Avg	Actual vs Goa
Clients Receiving Services		9	56%	90%	97%	-34%

Data Submission Quality

Data Entry	Actual	State Avg
Valid NOMS Data	95%	99%
On-Time Periodic	Actua	l State Avg
6 Month Updates	0%	82%

Data Submitted to DMHAS by Month





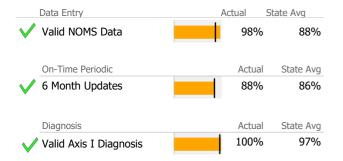
^{*} State Avg based on 65 Active Supportive Housing – Development Programs

Reporting Period: July 2022 - March 2023 (Data as of Jul 03, 2023)

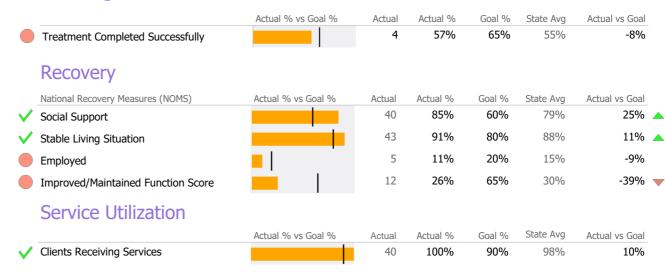
Program Activity

Measure	Actual	1 Yr Ago	Variance %	
Unique Clients	47	40	18%	•
Admits	10	3	233%	•
Discharges	7	4	75%	•
Service Hours	1,368	871	57%	•

Data Submission Quality

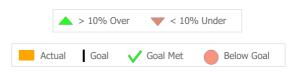


Discharge Outcomes







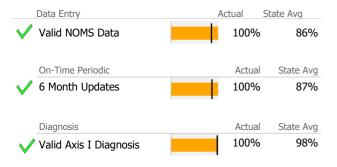


Reporting Period: July 2022 - March 2023 (Data as of Jul 03, 2023)

Program Activity

Measure	Actual	1 Yr Ago	Variance %	
Unique Clients	17	16	6%	
Admits	5	3	67%	•
Discharges	6	4	50%	•
Bed Days	3,100	3,412	-9%	

Data Submission Quality



Discharge Outcomes









^{*} State Avg based on 83 Active Supervised Apartments Programs

Gilead Jail Div Respite 120251

Inspirica Inc. (formerly St Luke's LifeWorks)

Forensic MH - Crisis Services - Respite Bed

Connecticut Dept of Mental Health and Addiction Services Program Quality Dashboard

Reporting Period: July 2022 - March 2023 (Data as of Jul 03, 2023)

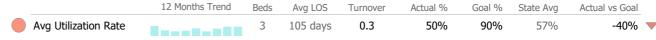
Program Activity

Measure	Actual	1 Yr Ago	Variance %	
Unique Clients	5	4	25%	•
Admits	4	2	100%	•
Discharges	4	2	100%	•
Bed Days	414	419	-1%	

Discharge Outcomes

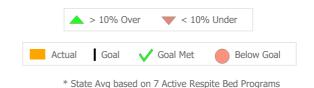


Bed Utilization



< 90% 90-110% >110%





McKinney Res. Aids 460832

Inspirica Inc. (formerly St Luke's LifeWorks)

Addiction - Residential Services - AIDS Residential

Connecticut Dept of Mental Health and Addiction Services Program Quality Dashboard

Reporting Period: July 2022 - March 2023 (Data as of Jul 03, 2023)

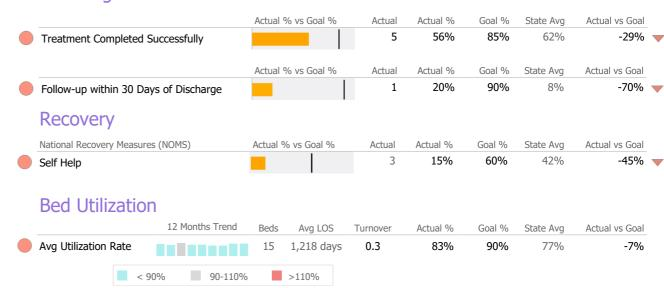
Program Activity

Measure	Actual	1 Yr Ago	Variance %	
Unique Clients	20	16	25%	•
Admits	7	2	250%	•
Discharges	9	3	200%	•
Bed Days	3,431	3,913	-12%	•

Data Submission Quality

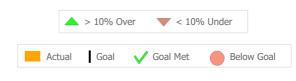
Data Entry	Actual	State Avg
✓ Valid NOMS Data	989	% 98%
On-Time Periodic	Actu	al State Avg
6 Month Updates	719	% 40%

Discharge Outcomes



Data Submitted to DMHAS by Month





^{*} State Avg based on 3 Active AIDS Residential Programs