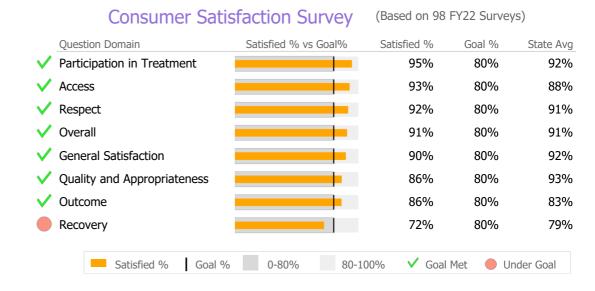
Connecticut Dept of Mental Health and Addiction Services
Provider Quality Dashboard

%

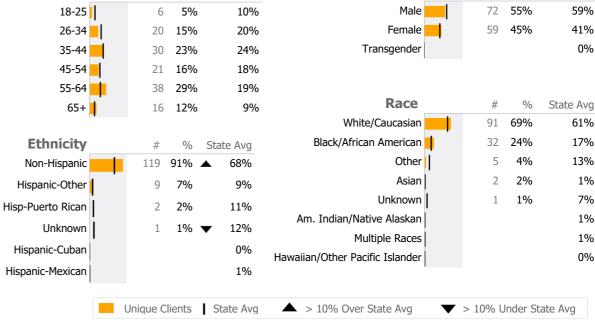
State Avg

Reporting Period: July 2022 -March 2023 (Data as of Jul 03, 2023)

Provider Activity 1 Yr Ago Variance % Monthly Trend Actual Measure **Unique Clients** 131 136 -4% Admits 12 12 0% 10 12 **-17%** ▼ Discharges Service Hours -6% 3,004 3,206 ▲ > 10% Over 1 Yr Ago > 10% Under 1Yr Ago Clients by Level of Care Program Type Level of Care Type % **Mental Health** Case Management 131 100.0%



% State Avg Gender 6 5% 10% Male



Age

Melissa's Project - Region 2 - 524301

Guardian Ad Litem

Mental Health - Case Management - Standard Case Management

Connecticut Dept of Mental Health and Addiction Services Program Quality Dashboard

Reporting Period: July 2022 - March 2023 (Data as of Jul 03, 2023)

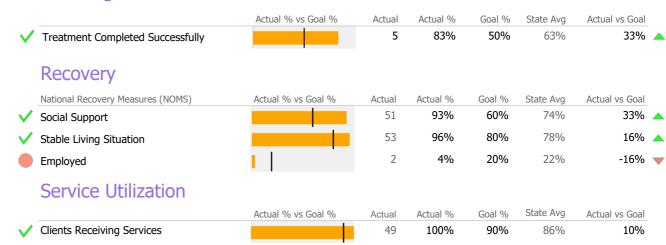
Program Activity

Measure	Actual	1 Yr Ago	Variance %	
Unique Clients	55	54	2%	
Admits	7	5	40% 🗸	•
Discharges	6	4	50% 🗸	•
Service Hours	1.061	1.057	0%	

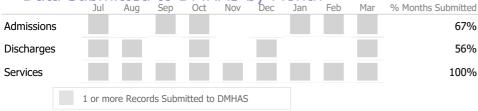
Data Submission Quality

Data Entry	Actual	State Avg
✓ Valid NOMS Data	100%	95%
On-Time Periodic	Actua	l State Avg
6 Month Updates	100%	65%

Discharge Outcomes



Data Submitted to DMHAS by Month





^{*} State Avg based on 31 Active Standard Case Management Programs

Mental Health - Case Management - Standard Case Management

Connecticut Dept of Mental Health and Addiction Services Program Quality Dashboard

Reporting Period: July 2022 - March 2023 (Data as of Jul 03, 2023)

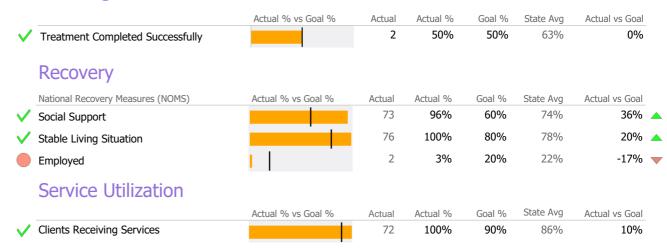
Program Activity

Measure	Actual	1 Yr Ago	Variance %	
Unique Clients	76	82	-7%	
Admits	5	7	-29% 🔻	•
Discharges	4	8	-50% 🔻	•
Service Hours	1,943	2,149	-10%	

Data Submission Quality

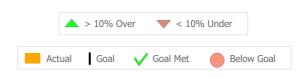
Data Entry	Actual	State Avg
✓ Valid NOMS Data	100%	6 95%
On-Time Periodic	Actua	al State Avg
6 Month Updates	94%	65%

Discharge Outcomes



Data Submitted to DMHAS by Month





^{*} State Avg based on 31 Active Standard Case Management Programs