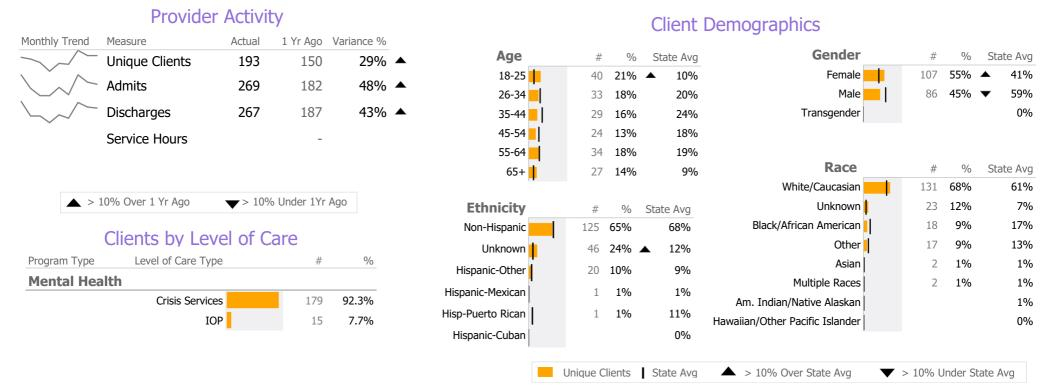
Reporting Period: July 2022 -March 2023 (Data as of Jul 03, 2023)



Survey Data Not Available

152 West St. IOP 506-220

Danbury Hospital

Mental Health - IOP - Standard IOP

Connecticut Dept of Mental Health and Addiction Services Program Quality Dashboard

Reporting Period: July 2022 - March 2023 (Data as of Jul 03, 2023)

Program Activity

Measure	Actual	1 Yr Ago	Variance %	
Unique Clients	15	16	-6%	
Admits	10	9	11%	•
Discharges	7	8	-13%	•
Service Hours	-	-		
Social Rehab/PHP/IOP Days	0	0		

Data Submission Quality

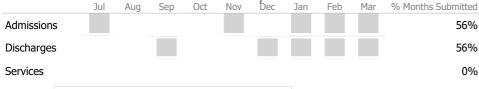
Data Entry	Actual	State Avg
✓ Valid NOMS Data	95%	93%
On-Time Periodic	Actual	State Avg
✓ 6 Month Updates	0%	0%
Diagnosis	Actual	State Avg
√ Valid Axis I Diagnosis	100%	100%

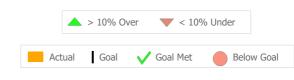
Discharge Outcomes



Data Submitted to DMHAS by Month

1 or more Records Submitted to DMHAS





^{*} State Avg based on 3 Active Standard IOP Programs

Mental Health - Crisis Services - Mobile Crisis Team

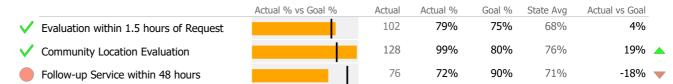
Connecticut Dept of Mental Health and Addiction Services
Program Quality Dashboard

Reporting Period: July 2022 - March 2023 (Data as of Jul 03, 2023)

Program Activity

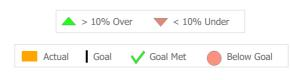
Measure	Actual	1 Yr Ago	Variance %	
Unique Clients	179	136	32%	•
Admits	259	173	50%	•
Discharges	260	179	45%	•

Crisis



Data Submitted to DMHAS by Month

Date	J 50	Jul	Aug	Sep	Oct	Nov	Dec	Jan	Feb	Mar	% Months Submitted
Admissions	5										100%
Discharges											100%
	1 or more Records Submitted to DMHAS										



^{*} State Avg based on 26 Active Mobile Crisis Team Programs