Community Renewal Team (CRT)

Hartford, CT

Connecticut Dept of Mental Health and Addiction Services
Provider Quality Dashboard

Reporting Period: July 2022 -March 2023 (Data as of Jul 03, 2023)

Provider Activity Actual

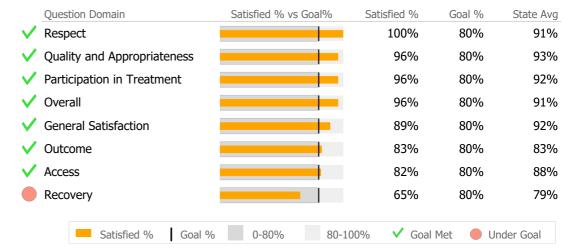




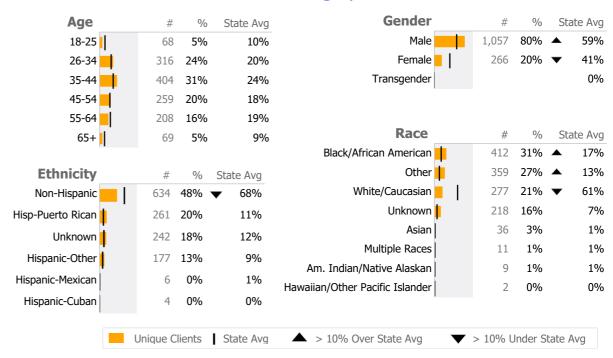
Clients by Level of Care

Level of Care Type		#	%
Outpatient		1,107	81.6%
Case Management		140	10.3%
Case Management		76	5.6%
Outpatient		30	2.2%
Crisis Services		3	0.2%
	Outpatient Case Management Case Management	Outpatient Case Management Case Management Outpatient	Outpatient 1,107 Case Management 140 Case Management 76 Outpatient 30

Consumer Satisfaction Survey (Based on 47 FY22 Surveys)



Client Demographics



Asian Family Service OP 627210

Community Renewal Team (CRT)

Mental Health - Outpatient - Standard Outpatient

Connecticut Dept of Mental Health and Addiction Services Program Quality Dashboard

Reporting Period: July 2022 - March 2023 (Data as of Jul 03, 2023)

Program Activity

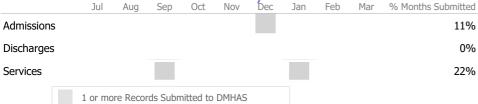
Measure	Actual	1 Yr Ago	Variance %	
Unique Clients	30	33	-9%	
Admits	1	7	-86%	•
Discharges	-	4	-100%	•
Service Hours	3	2	67%	•

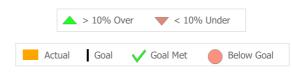
Data Submission Quality

Data Entry	Actual 5	State Avg
✓ Valid NOMS Data	100%	90%
On-Time Periodic	Actual	State Avg
6 Month Updates	0%	49%
Diagnosis	Actual	State Avg
✓ Valid Axis I Diagnosis	100%	98%

Discharge Outcomes

	Actual % vs Goal %	Actual	Actual %	Goal %	State Avg	Actual vs Goal	
Treatment Completed Successfully		N/A	N/A	50%	44%	N/A	
Recovery							
National Recovery Measures (NOMS)	Actual % vs Goal %	Actual	Actual %	Goal %	State Avg	Actual vs Goal	
Social Support		21	70%	60%	60%	10%	
Employed		7	23%	30%	25%	-7%	
Stable Living Situation		26	87%	95%	73%	-8%	
Improved/Maintained Function Score	1	0	0%	75%	25%	-75%	_
Service Utilization							
	Actual % vs Goal %	Actual	Actual %	Goal %	State Avg	Actual vs Goal	
Clients Receiving Services		2	7%	90%	82%	-83%	
Service Engagement							
Outpatient	Actual % vs Goal %	Actual	Actual %	Goal %	State Avg	Actual vs Goal	
2 or more Services within 30 days		0	0%	75%	78%	-75%	_





^{*} State Avg based on 71 Active Standard Outpatient Programs

CORP-Prison Off Re-entry703555

Community Renewal Team (CRT)

Forensic MH - Crisis Services - Respite Bed

Connecticut Dept of Mental Health and Addiction Services Program Quality Dashboard

Reporting Period: July 2022 - March 2023 (Data as of Jul 03, 2023)

Program Activity

Measure	Actual	1 Yr Ago	Variance %	
Unique Clients	3	2	50%	•
Admits	2	1	100%	•
Discharges	2	2	0%	
Service Hours	-	7	-100%	•
Bed Days	223	66	238%	•

Data Submission Quality

Data Entry Actual State Avg



Discharge Outcomes

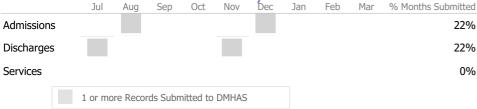
< 90%



>110%

90-110%







* State Avg based on 7 Active Respite Bed Programs

Homeless Outreach

Community Renewal Team (CRT)

Mental Health - Case Management - Outreach & Engagement

Connecticut Dept of Mental Health and Addiction Services Program Quality Dashboard

Reporting Period: July 2022 - March 2023 (Data as of Jul 03, 2023)

Program Activity

Measure	Actual	1 Yr Ago	Variance %	
Unique Clients	67	60	12%	•
Admits	27	36	-25%	•
Discharges	47	15	213%	•
Service Hours	47	89	-47%	•

Service Engagement



Data Submitted to DMHAS by Month

Jul Aug Sep Oct Nov Dec Jan Feb Mar % Months Submitted

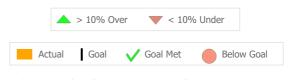
Admissions

Discharges

100%

Services

1 or more Records Submitted to DMHAS



^{*} State Avg based on 48 Active Outreach & Engagement Programs

Next Steps - Pilots

Community Renewal Team (CRT)

Mental Health - Case Management - Supportive Housing - Scattered Site

Connecticut Dept of Mental Health and Addiction Services Program Quality Dashboard

Reporting Period: July 2022 - March 2023 (Data as of Jul 03, 2023)

Program Activity

Measure	Actual	1 Yr Ago	Variance %	
Unique Clients	9	10	-10%	
Admits	1	2	-50%	•
Discharges	1	2	-50%	•
Service Hours	206	256	-19%	•

Recovery

	National Recovery Measures (NOMS)	Actual % vs Goal %	Actual	Actual %	Goal %	State Avg	Actual vs Goal
V	Stable Living Situation		9	100%	85%	86%	15%
	Service Utilization						
		Actual % vs Goal %	Actual	Actual %	Goal %	State Avg	Actual vs Goal
/	Clients Receiving Services		8	100%	90%	97%	10%

Data Submission Quality

Data Entry	Actual	State Avg
✓ Valid NOMS Data	100%	97%
On-Time Periodic	Actua	State Avg
6 Month Updates	88%	84%

Data Submitted to DMHAS by Month





* State Avg based on 117 Active Supportive Housing - Scattered Site Programs

Post-Release Transitional Forensic Case Management

Community Renewal Team (CRT)

Forensic SA - Case Management - Standard Case Management

Connecticut Dept of Mental Health and Addiction Services Program Quality Dashboard

Reporting Period: July 2022 - March 2023 (Data as of Jul 03, 2023)

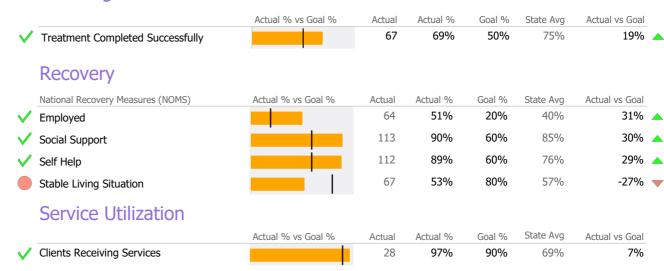
Program Activity

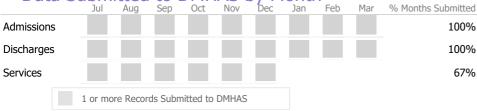
Measure	Actual	1 Yr Ago	Variance %	
Unique Clients	125	32	291%	•
Admits	95	24	296%	•
Discharges	97	21	362%	•
Service Hours	658	62		

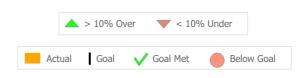
Data Submission Quality

Data Entry	Actual	State Avg
✓ Valid NOMS Data	100%	99%
On-Time Periodic	Actua	l State Avg
6 Month Updates	N/A	3%

Discharge Outcomes







^{*} State Avg based on 8 Active Standard Case Management Programs

Pre-Release Transitional Forensic Case Management

Community Renewal Team (CRT)

Forensic SA - Case Management - Standard Case Management

Connecticut Dept of Mental Health and Addiction Services Program Quality Dashboard

Reporting Period: July 2022 - March 2023 (Data as of Jul 03, 2023)

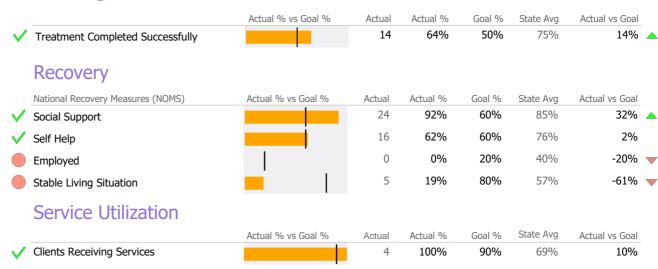
Program Activity

Measure	Actual	1 Yr Ago	Variance %	
Unique Clients	26	23	13%	•
Admits	22	20	10%	
Discharges	22	16	38%	•
Service Hours	32	20	61%	•

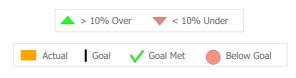
Data Submission Quality

Data Entry	Ad	ctual S	tate Avg
✓ Valid NOMS Data		99%	99%
On-Time Periodic		Actual	State Avg
6 Month Updates		N/A	3%

Discharge Outcomes







^{*} State Avg based on 8 Active Standard Case Management Programs

Connecticut Dept of Mental Health and Addiction Services Program Quality Dashboard

Reporting Period: July 2022 - March 2023 (Data as of Jul 03, 2023)

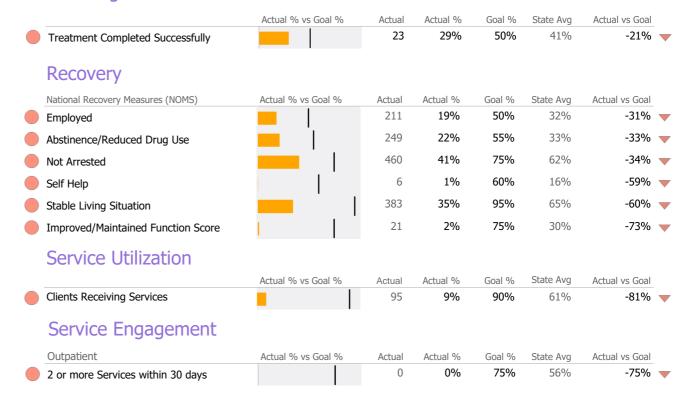
Program Activity

Measure	Actual	1 Yr Ago	Variance %	
Unique Clients	1,107	1,242	-11% 🔻	
Admits	121	416	-71% ▼	
Discharges	79	255	-69% ▼	
Service Hours	170	17		

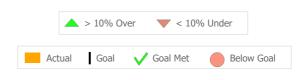
Data Submission Quality

Data Entry	Actual	State Avg
✓ Valid NOMS Data	99%	83%
✓ Valid TEDS Data	84%	72%
On-Time Periodic	Actual	State Avg
6 Month Updates	0%	14%
Diagnosis	Actual	State Avg
✓ Valid Axis I Diagnosis	100%	99%

Discharge Outcomes







^{*} State Avg based on 105 Active Standard Outpatient Programs