Community Health Center Inc.

Middletown, CT

Connecticut Dept of Mental Health and Addiction Services
Provider Quality Dashboard

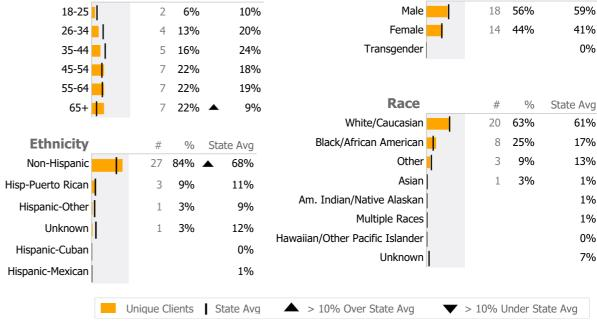
State Avg

Reporting Period: July 2022 -March 2023 (Data as of Jul 03, 2023)

Provider Activity Monthly Trend Measure Actual 1 Yr Ago Variance % **Unique Clients** 32 36 **-11%** ▼ Admits 5 7 **-29%** ▼ Discharges 5 **-44%** ▼ 9 15% 🔺 Service Hours 813 709 ▲ > 10% Over 1 Yr Ago > 10% Under 1Yr Ago Clients by Level of Care Program Type Level of Care Type % **Mental Health** Case Management 32 100.0%



Age # % State Avg Gender 18-25 2 6% 10% Male



Case Management 302294

Community Health Center Inc.

Mental Health - Case Management - Standard Case Management

Connecticut Dept of Mental Health and Addiction Services Program Quality Dashboard

Reporting Period: July 2022 - March 2023 (Data as of Jul 03, 2023)

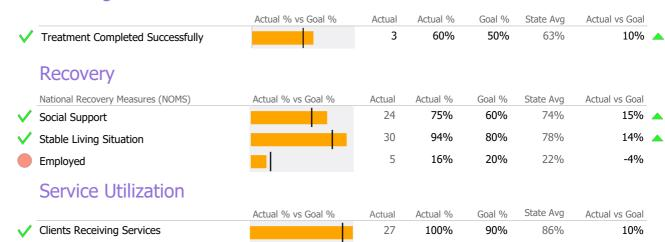
Program Activity

Measure	Actual	1 Yr Ago	Variance %	
Unique Clients	32	36	-11%	•
Admits	5	7	-29%	•
Discharges	5	9	-44%	•
Service Hours	813	709	15%	•

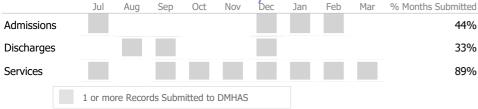
Data Submission Quality

Data Entry	Actual 9	State Avg
✓ Valid NOMS Data	98%	95%
On-Time Periodic	Actual	State Avg
6 Month Updates	100%	65%

Discharge Outcomes



Data Submitted to DMHAS by Month





^{*} State Avg based on 31 Active Standard Case Management Programs