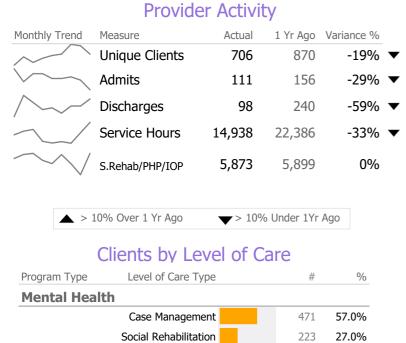
# Chrysalis Center Inc.

Hartford, CT

## Connecticut Dept of Mental Health and Addiction Services Provider Quality Dashboard

(Based on 495 FY22 Surveys)

Reporting Period: July 2022 - March 2023 (Data as of Jul 03, 2023)



Community Support

133

16.1%

	Question Domain	Satisfied % vs Goal%	Satisfied %	Goal %	State Avg
$\checkmark$	Quality and Appropriateness		98%	80%	93%
$\checkmark$	Overall		97%	80%	91%
$\checkmark$	General Satisfaction		97%	80%	92%
$\checkmark$	Respect		96%	80%	91%
$\checkmark$	Participation in Treatment		91%	80%	92%
$\checkmark$	Recovery		84%	80%	79%
	Outcome		78%	80%	83%
	Access		77%	80%	88%
	Satisfied % Goal %	0-80% 80-10	0% 🗸 🗸 Goal I	Met 🛛 🛑 Ur	ider Goal

Consumer Satisfaction Survey

## **Client Demographics**

State Ave	%	#	Gender	State Avg	%	#	Age
59%	64%	453	Male 🗾	10%	3%	18	18-25
41%	36%	252	Female	20%	10%	72	26-34
0%			Transgender	24%	18%	127	35-44 📕
				18%	20%	143	45-54
				<b>▲</b> 19%	34%	242	55-64
State Av	%	#	Race	9%	15%	104	65+
▲ 17%	43%	304	Black/African American				
▼ 61%	41%	291	White/Caucasian 📒 📔	State Avg	%	#	Ethnicity
13%	14%	102	Other <mark> </mark>	68%	75%	531	Non-Hispanic
19	1%	4	Am. Indian/Native Alaskan	11%	20%	143	Hisp-Puerto Rican
19	0%	2	Asian	9%	4%	27	Hispanic-Other
0%	0%	2	Hawaiian/Other Pacific Islander	0%	0%	3	Hispanic-Cuban
7%	0%	1	Unknown				
19			Multiple Races	1%	0%	2	Hispanic-Mexican
				✓ 12%	•		Unknown

## **BOS 134**

Chrysalis Center Inc. Mental Health - Case Management - Supportive Housing – Scattered Site Connecticut Dept of Mental Health and Addiction Services

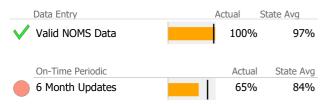
#### Program Quality Dashboard

Reporting Period: July 2022 - March 2023 (Data as of Jul 03, 2023)

## **Program Activity**

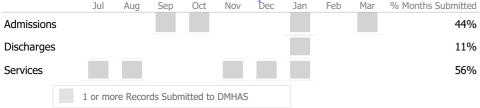
Measure	Actual	1 Yr Ago	Variance %	
Unique Clients	56	60	-7%	
Admits	6	8	-25%	•
Discharges	2	12	-83%	•
Service Hours	863	737	17%	

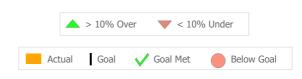
## Data Submission Quality



	Recovery							
	National Recovery Measures (NOMS)	Actual % vs Goal %	Actual	Actual %	Goal %	State Avg	Actual vs Goal	
$\checkmark$	Stable Living Situation		54	96%	85%	86%	11%	
	Service Utilization							
		Actual % vs Goal %	Actual	Actual %	Goal %	State Avg	Actual vs Goal	
$\checkmark$	Clients Receiving Services		54	100%	90%	97%	10%	

## Data Submitted to DMHAS by Month





\* State Avg based on 117 Active Supportive Housing – Scattered Site Programs

### **BOS 193 Units Hartford Suburbs**

Chrysalis Center Inc.

Mental Health - Case Management - Supportive Housing - Scattered Site

Connecticut Dept of Mental Health and Addiction Services


#### Program Quality Dashboard

Reporting Period: July 2022 - March 2023 (Data as of Jul 03, 2023)

## **Program Activity**

Measure	Actual	1 Yr Ago	Variance %
Unique Clients	23	24	-4%
Admits	1	1	0%
Discharges	3	2	50% 🔺
Service Hours	406	262	55% 🔺

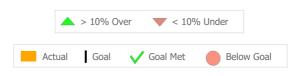
## Data Submission Quality



## Recovery

	· ·						
	National Recovery Measures (NOMS)	Actual % vs Goal %	Actual	Actual %	Goal %	State Avg	Actual vs Goal
$\checkmark$	Stable Living Situation		21	91%	85%	86%	6%
	Service Utilization						
		Actual % vs Goal %	Actual	Actual %	Goal %	State Avg	Actual vs Goal
$\checkmark$	Clients Receiving Services		20	100%	90%	97%	10%

#### Data Submitted to DMHAS by Month Jul Aug Sep Oct Nov Dec Jan Feb Mar % Months Submitted Admissions 11% 33% Discharges Services 22% 1 or more Records Submitted to DMHAS



\* State Avg based on 117 Active Supportive Housing – Scattered Site Programs

## **BOS 193 Units Meriden**

Chrysalis Center Inc.

Mental Health - Case Management - Supportive Housing - Scattered Site

Connecticut Dept of Mental Health and Addiction Services

#### Program Quality Dashboard

Reporting Period: July 2022 - March 2023 (Data as of Jul 03, 2023)

## **Program Activity**

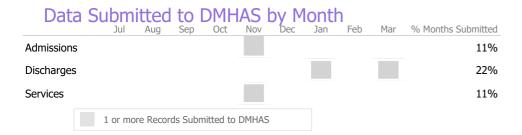
Measure	Actual	1 Yr Ago	Variance %
Unique Clients	15	16	-6%
Admits	1	1	0%
Discharges	2	1	100% 🔺
Service Hours	128	354	-64% 🔻

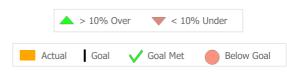
## Data Submission Quality

	Data Entry	Actual	State Avg
$\checkmark$	Valid NOMS Data	100%	97%
	On-Time Periodic	Actual	State Avg
	6 Month Updates	0%	84%

## Recovery

	· ·						
	National Recovery Measures (NOMS)	Actual % vs Goal %	Actual	Actual %	Goal %	State Avg	Actual vs Goal
$\checkmark$	Stable Living Situation		14	93%	85%	86%	8%
	Service Utilization						
		Actual % vs Goal %	Actual	Actual %	Goal %	State Avg	Actual vs Goal
$\checkmark$	Clients Receiving Services		13	100%	90%	97%	10%





\* State Avg based on 117 Active Supportive Housing – Scattered Site Programs

### **BOS 193 Units New Britain**

Chrysalis Center Inc.

Mental Health - Case Management - Supportive Housing - Scattered Site

Connecticut Dept of Mental Health and Addiction Services

#### Program Quality Dashboard

Reporting Period: July 2022 - March 2023 (Data as of Jul 03, 2023)

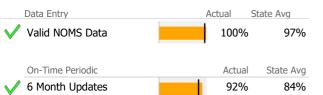
## **Program Activity**

Measure	Actual	1 Yr Ago	Variance %
Unique Clients	32	30	7%
Admits	4	9	-56% 🔻
Discharges	4	-	
Service Hours	331	443	-25% 🔻

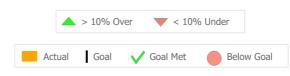
## Recovery

	National Recovery Measures (NOMS)	Actual % vs Goal %	Actual	Actual %	Goal %	State Avg	Actual vs Goal	
$\checkmark$	Stable Living Situation		31	97%	85%	86%	12%	
	Service Utilization							
		Actual % vs Goal %	Actual	Actual %	Goal %	State Avg	Actual vs Goal	
$\checkmark$	Clients Receiving Services		28	100%	90%	97%	10%	

# Data Submission Quality







\* State Avg based on 117 Active Supportive Housing – Scattered Site Programs

#### **BOS 72**

Chrysalis Center Inc. Mental Health - Case Management - Supportive Housing – Scattered Site Connecticut Dept of Mental Health and Addiction Services

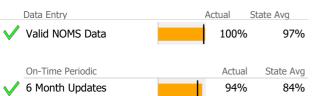
#### Program Quality Dashboard

Reporting Period: July 2022 - March 2023 (Data as of Jul 03, 2023)

## **Program Activity**

Measure	Actual	1 Yr Ago	Variance %
Unique Clients	17	16	6%
Admits	1	1	0%
Discharges	1	1	0%
Service Hours	515	133	

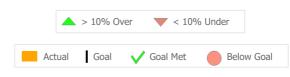
# Data Submission Quality



## Recovery

	,						
	National Recovery Measures (NOMS)	Actual % vs Goal %	Actual	Actual %	Goal %	State Avg	Actual vs Goal
$\checkmark$	Stable Living Situation		16	94%	85%	86%	9%
	Service Utilization						
		Actual % vs Goal %	Actual	Actual %	Goal %	State Avg	Actual vs Goal
$\checkmark$	Clients Receiving Services		16	100%	90%	97%	10%

#### Data Submitted to DMHAS by Month Jul Aug Sep Oct Nov Dec Jan Feb Mar % Months Submitted Admissions 11% Discharges 11% Services 22% 1 or more Records Submitted to DMHAS



\* State Avg based on 117 Active Supportive Housing – Scattered Site Programs

### **Community Integration Services**

Chrysalis Center Inc.

Mental Health - Case Management - Supportive Housing - Scattered Site

Connecticut Dept of Mental Health and Addiction Services

#### Program Quality Dashboard

Reporting Period: July 2022 - March 2023 (Data as of Jul 03, 2023)

## **Program Activity**

Measure	Actual	1 Yr Ago	Variance %
Unique Clients	25	27	-7%
Admits	-	-	
Discharges	3	3	0%
Service Hours	291	434	-33% 🔻

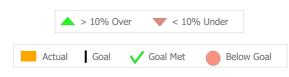
# Data Submission Quality



## Recovery

	/							
	National Recovery Measures (NOMS)	Actual % vs Goal %	Actual	Actual %	Goal %	State Avg	Actual vs Goal	
$\checkmark$	Stable Living Situation		25	100%	85%	86%	15%	
	Service Utilization							
		Actual % vs Goal %	Actual	Actual %	Goal %	State Avg	Actual vs Goal	
$\checkmark$	Clients Receiving Services		21	95%	90%	97%	5%	

#### Data Submitted to DMHAS by Month Jul Aug Sep Oct Nov Dec Jan Feb Mar % Months Submitted Admissions 0% Discharges 33% Services 33% 1 or more Records Submitted to DMHAS



\* State Avg based on 117 Active Supportive Housing – Scattered Site Programs

#### Reporting Period: July 2022 - March 2023 (Data as of Jul 03, 2023)

## **Program Activity**

Measure	Actual	1 Yr Ago	Variance %
Unique Clients	133	134	-1%
Admits	31	17	82% 🔺
Discharges	28	33	-15% 🔻
Service Hours	2,856	3,061	-7%

# Data Submission Quality

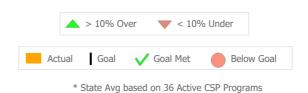
Data Entry	Actual	State Avg
Valid NOMS Data	100%	88%
On-Time Periodic	Actual	State Avg
V 6 Month Updates	87%	86%
Diagnosis	Actual	State Avg
Valid Axis I Diagnosis	99%	97%

## **Discharge Outcomes**

	Actual % vs Goal %	Actual	Actual %	Goal %	State Avg	Actual vs Goal
Treatment Completed Successfully		17	61%	65%	55%	-4%
Recovery						
National Recovery Measures (NOMS)	Actual % vs Goal %	Actual	Actual %	Goal %	State Avg	Actual vs Goal
✓ Social Support		121	91%	60%	79%	31% 🔺
Stable Living Situation		119	89%	80%	88%	9%
Employed		25	19%	20%	15%	-1%
Improved/Maintained Function Score		71	53%	65%	30%	-12% 🔻
Service Utilization						
	Actual % vs Goal %	Actual	Actual %	Goal %	State Avg	Actual vs Goal
✓ Clients Receiving Services		104	99%	90%	98%	9%

## Data Submitted to DMHAS by Month





## **Cosgrove Commons 294**

Chrysalis Center Inc.

Mental Health - Case Management - Supportive Housing - Development

Connecticut Dept of Mental Health and Addiction Services

#### Program Quality Dashboard

Reporting Period: July 2022 - March 2023 (Data as of Jul 03, 2023)

## **Program Activity**

Measure	Actual	1 Yr Ago	Variance %	
Unique Clients	26	25	4%	
Admits	6	3	100%	
Discharges	2	5	-60%	▼
Service Hours	404	388	4%	

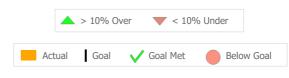
# Data Submission Quality



## Recovery

	/						
	National Recovery Measures (NOMS)	Actual % vs Goal %	Actual	Actual %	Goal %	State Avg	Actual vs Goal
$\checkmark$	Stable Living Situation		24	92%	85%	94%	7%
	Service Utilization						
		Actual % vs Goal %	Actual	Actual %	Goal %	State Avg	Actual vs Goal
$\checkmark$	Clients Receiving Services		24	100%	90%	97%	10%





\* State Avg based on 65 Active Supportive Housing – Development Programs

#### FUSE 602557

Chrysalis Center Inc. Mental Health - Case Management - Supportive Housing – Scattered Site Connecticut Dept of Mental Health and Addiction Services

Reporting Period: July 2022 - March 2023 (Data as of Jul 03, 2023)

#### Program Quality Dashboard

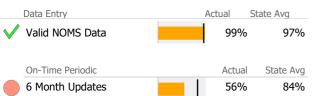
## Program Activity

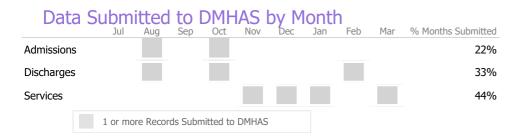
Measure	Actual	1 Yr Ago	Variance %	
Unique Clients	29	34	-15% 🔻	
Admits	2	-		
Discharges	3	7	-57% 🔻	
Service Hours	362	331	9%	

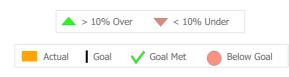
## Recovery

	National Recovery Measures (NOMS)	Actual % vs Goal %	Actual	Actual %	Goal %	State Avg	Actual vs Goal
$\checkmark$	Stable Living Situation		27	93%	85%	86%	8%
	Service Utilization						
		Actual % vs Goal %	Actual	Actual %	Goal %	State Avg	Actual vs Goal
$\checkmark$	Clients Receiving Services		26	100%	90%	97%	10%

# Data Submission Quality







\* State Avg based on 117 Active Supportive Housing – Scattered Site Programs

#### **Hudson View Commons**

Chrysalis Center Inc.

Mental Health - Case Management - Supportive Housing - Development

Connecticut Dept of Mental Health and Addiction Services

#### Program Quality Dashboard

Reporting Period: July 2022 - March 2023 (Data as of Jul 03, 2023)

## **Program Activity**

Measure	Actual	1 Yr Ago	Variance %	
Unique Clients	14	16	-13%	▼
Admits	-	3	-100%	▼
Discharges	-	2	-100%	▼
Service Hours	170	372	-54%	▼

## **Data Submission Quality**



## Recovery

	,							
	National Recovery Measures (NOMS)	Actual % vs Goal %	Actual	Actual %	Goal %	State Avg	Actual vs Goal	
$\checkmark$	Stable Living Situation		14	100%	85%	94%	15%	
	Service Utilization							
		Actual % vs Goal %	Actual	Actual %	Goal %	State Avg	Actual vs Goal	
$\checkmark$	Clients Receiving Services		14	100%	90%	97%	10%	

#### Data Submitted to DMHAS by Month Jul Aug Sep Oct Nov Dec Jan Feb Mar % Months Submitted Admissions Discharges Services 1 or more Records Submitted to DMHAS

▲ > 10% Over **V** < 10% Under Actual Goal V Goal Met Below Goal

\* State Avg based on 65 Active Supportive Housing - Development Programs

Variances in data may be indicative of operational adjustments related to the pandemic.

0% 0%

11%

### **Legion Court**

Chrysalis Center Inc. Mental Health - Case Management - Supportive Housing - Development Connecticut Dept of Mental Health and Addiction Services

Reporting Period: July 2022 - March 2023 (Data as of Jul 03, 2023)

#### Program Quality Dashboard

## **Program Activity**

Measure	Actual	1 Yr Ago	Variance %	
Unique Clients	7	10	-30%	▼
Admits	-	1	-100%	▼
Discharges	-	3	-100%	▼
Service Hours	74	327	-77%	▼

# **Data Submission Quality**

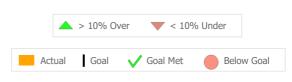


1 or more Records Submitted to DMHAS

## Recoverv

	National Recovery Measures (NOMS)	Actual % vs Goal %	Actual	Actual %	Goal %	State Avg	Actual vs Goal	
$\checkmark$	Stable Living Situation		7	100%	85%	94%	15%	
	Service Utilization							
		Actual % vs Goal %	Actual	Actual %	Goal %	State Avg	Actual vs Goal	
$\checkmark$	Clients Receiving Services		7	100%	90%	97%	10%	

#### Data Submitted to DMHAS by Month Jul Aug Sep Oct Nov Dec Jan Feb Mar % Months Submitted Admissions Discharges Services



\* State Avg based on 65 Active Supportive Housing - Development Programs

Variances in data may be indicative of operational adjustments related to the pandemic.

0% 0%

11%

## **Liberty Gardens**

Chrysalis Center Inc.

Connecticut Dept of Mental Health and Addiction Services

#### Program Quality Dashboard

Mental Health - Case Management - Supportive Housing - Development

Reporting Period: July 2022 - March 2023 (Data as of Jul 03, 2023)


## **Program Activity**

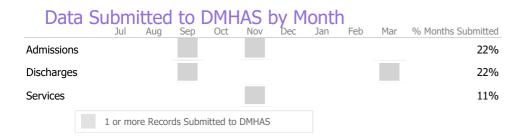
Measure	Actual	1 Yr Ago	Variance %
Unique Clients	10	9	11% 🔺
Admits	2	-	
Discharges	2	-	
Service Hours	132	385	-66% 🔻

## Recovery

	National Recovery Measures (NOMS)	Actual % vs Goal %	Actual	Actual %	Goal %	State Avg	Actual vs Goal	
$\checkmark$	Stable Living Situation		10	100%	85%	94%	15%	
	Service Utilization							
		Actual % vs Goal %	Actual	Actual %	Goal %	State Avg	Actual vs Goal	
$\checkmark$	Clients Receiving Services		8	100%	90%	97%	10%	

# Data Submission Quality





	<b></b>	> 10% Ove	er 🔻	< 10%	Under	
Ac	tual	Goal	V Goal	Met	Belo	w Goal

\* State Avg based on 65 Active Supportive Housing – Development Programs

## Next Steps Supp. Housing602552

Chrysalis Center Inc.

Mental Health - Case Management - Supportive Housing - Scattered Site

Connecticut Dept of Mental Health and Addiction Services

#### Program Quality Dashboard

Reporting Period: July 2022 - March 2023 (Data as of Jul 03, 2023)

## **Program Activity**

Measure	Actual	1 Yr Ago	Variance %	
Unique Clients	8	9	-11% 🔻	
Admits	-	-		
Discharges	-	1	-100% 🔻	
Service Hours	140	177	-21% 🔻	

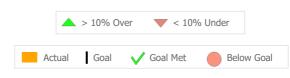
## Data Submission Quality



## Recovery

	National Recovery Measures (NOMS)	Actual % vs Goal %	Actual	Actual %	Goal %	State Avg	Actual vs Goal	
$\checkmark$	Stable Living Situation		8	100%	85%	86%	15%	
	Service Utilization							
		Actual % vs Goal %	Actual	Actual %	Goal %	State Avg	Actual vs Goal	
$\checkmark$	Clients Receiving Services		8	100%	90%	97%	10%	

#### Data Submitted to DMHAS by Month Jul Aug Sep Oct Nov Dec Jan Feb Mar % Months Submitted Admissions 0% 0% Discharges Services 22% 1 or more Records Submitted to DMHAS



\* State Avg based on 117 Active Supportive Housing – Scattered Site Programs

## Patriot's Landing 553

Chrysalis Center Inc. Mental Health - Case Management - Supportive Housing – Development Connecticut Dept of Mental Health and Addiction Services

#### Program Quality Dashboard

Reporting Period: July 2022 - March 2023 (Data as of Jul 03, 2023)

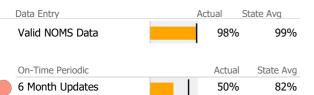
## **Program Activity**

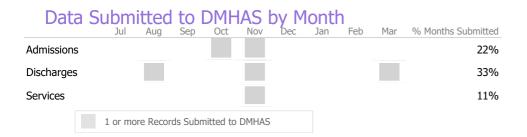
Measure	Actual	1 Yr Ago	Variance %	
Unique Clients	7	5	40%	
Admits	2	1	100%	
Discharges	3	-		
Service Hours	61	68	-11%	▼

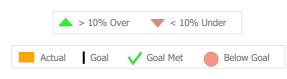
## Recovery

	/							
	National Recovery Measures (NOMS)	Actual % vs Goal %	Actual	Actual %	Goal %	State Avg	Actual vs Goal	
$\checkmark$	Stable Living Situation		7	100%	85%	94%	15%	
	Service Utilization							
		Actual % vs Goal %	Actual	Actual %	Goal %	State Avg	Actual vs Goal	
$\checkmark$	Clients Receiving Services		4	100%	90%	97%	10%	

# Data Submission Quality







\* State Avg based on 65 Active Supportive Housing – Development Programs

## Project HEARRT 602551

Chrysalis Center Inc. Mental Health - Case Management - Supportive Housing – Scattered Site Connecticut Dept of Mental Health and Addiction Services

#### Program Quality Dashboard

Reporting Period: July 2022 - March 2023 (Data as of Jul 03, 2023)

## **Program Activity**

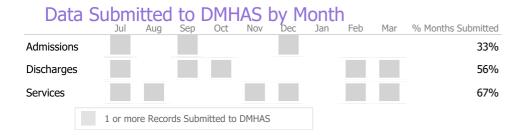
Measure	Actual	1 Yr Ago	Variance %
Unique Clients	140	150	-7%
Admits	11	16	-31% 🔻
Discharges	6	19	-68% 🔻
Service Hours	1,580	1,270	24% 🔺

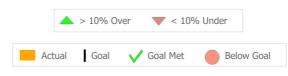
## Data Submission Quality



## Recovery

	/							
	National Recovery Measures (NOMS)	Actual % vs Goal %	Actual	Actual %	Goal %	State Avg	Actual vs Goal	
$\checkmark$	Stable Living Situation		138	99%	85%	86%	14%	
	Service Utilization							
		Actual % vs Goal %	Actual	Actual %	Goal %	State Avg	Actual vs Goal	
$\checkmark$	Clients Receiving Services		134	100%	90%	97%	10%	





\* State Avg based on 117 Active Supportive Housing – Scattered Site Programs

#### **Recovery Empowerment Svs602284**

Chrysalis Center Inc.

Mental Health - Social Rehabilitation - Social Rehabilitation

Connecticut Dept of Mental Health and Addiction Services Program Quality Dashboard

Reporting Period: July 2022 - March 2023 (Data as of Jul 03, 2023)

## **Program Activity**

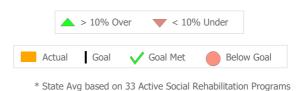
Measure	Actual	1 Yr Ago	Variance %
Unique Clients	223	233	-4%
Admits	38	50	-24% 🔻
Discharges	33	65	-49% 🔻
Service Hours	5,849	10,362	-44% 🔻
Social Rehab/PHP/IOP Days	5,873	5,899	0%

## Service Utilization

	Actual % vs Goal %	Actual	Actual %	Goal %	State Avg	Actual vs Goal
Clients Receiving Services		184	96%	90%	77%	6%

### Data Submitted to DMHAS by Month

Dutu	Jul	Aug	Sep	Oct	Nov	Dec	Jan	Feb	Mar	% Months Submitted
Admissions										100%
Discharges										89%
Services										78%
	1 or m	ore Record	ds Sub	mitted t	o DMHA	S				



### SHP VSS 602555

Chrysalis Center Inc. Mental Health - Case Management - Supportive Housing – Scattered Site Connecticut Dept of Mental Health and Addiction Services

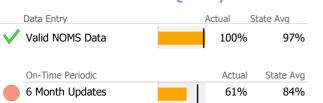
#### Program Quality Dashboard

Reporting Period: July 2022 - March 2023 (Data as of Jul 03, 2023)

## **Program Activity**

Measure	Actual	1 Yr Ago	Variance %
Unique Clients	29	29	0%
Admits	3	6	-50% 🔻
Discharges	3	3	0%
Service Hours	234	208	12% 🔺


# Data Submission Quality



## Recovery

	/							
	National Recovery Measures (NOMS)	Actual % vs Goal %	Actual	Actual %	Goal %	State Avg	Actual vs Goal	
$\checkmark$	Stable Living Situation		29	100%	85%	86%	15%	
	Service Utilization							
		Actual % vs Goal %	Actual	Actual %	Goal %	State Avg	Actual vs Goal	
$\checkmark$	Clients Receiving Services		26	100%	90%	97%	10%	





\* State Avg based on 117 Active Supportive Housing – Scattered Site Programs

## Victory Gardens 295

Chrysalis Center Inc. Mental Health - Case Management - Supportive Housing – Development Connecticut Dept of Mental Health and Addiction Services

#### Program Quality Dashboard

Reporting Period: July 2022 - March 2023 (Data as of Jul 03, 2023)

## **Program Activity**

Measure	Actual	1 Yr Ago	Variance %	
Unique Clients	35	34	3%	
Admits	3	2	50%	
Discharges	3	2	50%	
Service Hours	542	812	-33%	▼

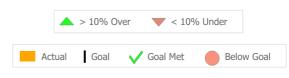
# Data Submission Quality





	National Recovery Measures (NOMS)	Actual % vs Goal %	Actual	Actual %	Goal %	State Avg	Actual vs Goal	
$\checkmark$	Stable Living Situation		34	97%	85%	94%	12% 🔺	
	Service Utilization							
		Actual % vs Goal %	Actual	Actual %	Goal %	State Avg	Actual vs Goal	
$\checkmark$	Clients Receiving Services		32	100%	90%	97%	10%	





\* State Avg based on 65 Active Supportive Housing – Development Programs