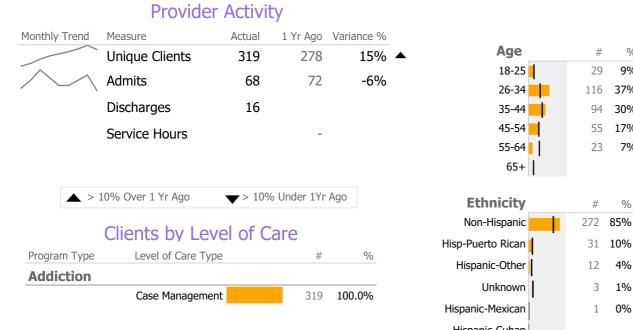
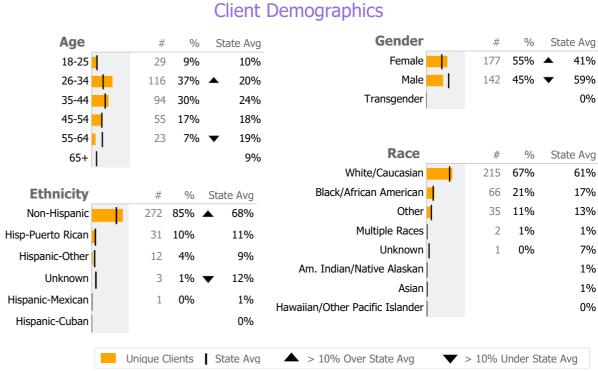
Reporting Period: July 2022 -March 2023 (Data as of Jul 03, 2023)





Survey Data Not Available

SOR - HCWH-Central CT Health District

Central CT Health District

Addiction - Case Management - Outreach & Engagement

Connecticut Dept of Mental Health and Addiction Services Program Quality Dashboard

Reporting Period: July 2022 - March 2023 (Data as of Jul 03, 2023)

Program Activity

Measure	Actual	1 Yr Ago	Variance %	
Unique Clients	319	278	15%	•
Admits	68	72	-6%	
Discharges	16	-		
Service Hours	-	-		

1 or more Records Submitted to DMHAS

Service Engagement

Homeless Outreach	Actual % vs Goal %	Actual	Actual %	Goal %	State Avg	Actual vs Goal	
at least 1 Service within 180 days		0	0%	50%	78%	-50%	

Data Submitted to DMHAS by Month

Jul Aug Sep Oct Nov Dec Jan Feb Mar % Months Submitted

Admissions

Discharges

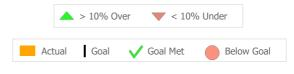
Services

DMHAS by Month

Feb Mar % Months Submitted

100%

00%



^{*} State Avg based on 24 Active Outreach & Engagement Programs