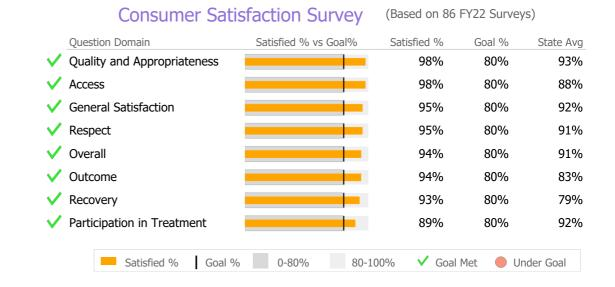
Reporting Period: July 2022 -March 2023 (Data as of Jul 03, 2023)

Provider Activity 1 Yr Ago Variance % Monthly Trend Measure Actual **Unique Clients** 125 116 8% Admits 25 26 -4% Discharges 23 19 21% Service Hours 12% 1,289 1,149 ▲ > 10% Over 1 Yr Ago > 10% Under 1Yr Ago Clients by Level of Care Program Type Level of Care Type % **Mental Health** Case Management 125 100.0%



Gender Age # % State Avg State Avg 18-25 6% Male 81 65% 59% 8 10% Female 43 35% 41% 26-34 14 11% 20% Transgender 0% 35-44 16 13% ▼ 24% 45-54 34 27% 18% 55-64 37 30% 19% Race % State Avg 65+ 16 13% 9% Black/African American 69 55% 17% **Ethnicity** White/Caucasian 48 38% 61% State Avg # % Other 6 5% 13% Non-Hispanic 64% 68% Multiple Races 1% 1% Hisp-Puerto Rican 24% 11% Hawaiian/Other Pacific Islander 1% 0% 9% Hispanic-Other 12 10% Am. Indian/Native Alaskan 1% Hispanic-Mexican 2% 1% Asian 1% Hispanic-Cuban 0% 1% 7% Unknown Unknown 12% Unique Clients | State Avg ▲ > 10% Over State Avg ▼ > 10% Under State Avg

Client Demographics

ARPA-SHP

Central CT Coast YMCA

Mental Health - Case Management - Supportive Housing - Scattered Site

Connecticut Dept of Mental Health and Addiction Services Program Quality Dashboard

Reporting Period: July 2022 - March 2023 (Data as of Jul 03, 2023)

Program Activity

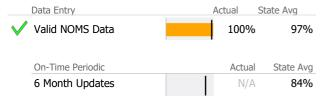
Measure	Actual	1 Yr Ago	Variance %
Unique Clients	7		
Admits	7	-	
Discharges	-	-	
Service Hours	22	_	

Recovery


% Months Submitted

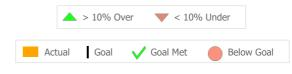
V	Clients Receiving Services		7	100%	90%	97%	10%	
		Actual % vs Goal %	Actual	Actual %	Goal %	State Avg	Actual vs Goal	
	Service Utilization							
V	Stable Living Situation		7	100%	85%	86%	15%	4
	National Recovery Measures (NOMS)	ACLUAI % VS GOAI %	ACLUAI	ACLUAI %	G0al %	State Avg	ACLUAI VS GOAI	

Data Submission Quality









* State Avg based on 117 Active Supportive Housing – Scattered Site Programs

Bridgeport Housing First

Central CT Coast YMCA

Mental Health - Case Management - Supportive Housing - Scattered Site

Connecticut Dept of Mental Health and Addiction Services Program Quality Dashboard

Reporting Period: July 2022 - March 2023 (Data as of Jul 03, 2023)

Program Activity

Measure	Actual	1 Yr Ago	Variance %	
Unique Clients	7	6	17%	•
Admits	2	2	0%	
Discharges	4	1	300%	•
Service Hours	11	32	-67%	•

Recovery

	National Recovery Measures (NOMS)	Actual % vs Goal %	Actual	Actual %	Goal %	State Avg	Actual vs Goal
V	Stable Living Situation		6	86%	85%	86%	1%
	Service Utilization						
		Actual % vs Goal %	Actual	Actual %	Goal %	State Avg	Actual vs Goal
V	Clients Receiving Services		3	100%	90%	97%	10%

Data Submission Quality

Data Entry	Actual 5	State Avg
✓ Valid NOMS Data	100%	97%
On-Time Periodic	Actual	State Avg
6 Month Updates	100%	84%

Data Submitted to DMHAS by Month





* State Avg based on 117 Active Supportive Housing - Scattered Site Programs

Crescent Apartments

Central CT Coast YMCA

Mental Health - Case Management - Supportive Housing - Development

Connecticut Dept of Mental Health and Addiction Services Program Quality Dashboard

Reporting Period: July 2022 - March 2023 (Data as of Jul 03, 2023)

Program Activity

Measure	Actual	1 Yr Ago	Variance %	
Unique Clients	20	23	-13%	•
Admits	3	4	-25%	•
Discharges	3	6	-50%	•
Service Hours	270	277	-2%	

Recovery

	National Recovery Measures (NOMS)	Actual % vs Goal %	Actual	Actual %	Goal %	State Avg	Actual vs Goal
✓	Stable Living Situation		20	100%	85%	94%	15%
	Service Utilization						
		Actual % vs Goal %	Actual	Actual %	Goal %	State Avg	Actual vs Goal
/	Clients Receiving Services		19	100%	90%	97%	10%

Data Submission Quality

Data Entry	Actual	State Avg
✓ Valid NOMS Data	100%	99%
On-Time Periodic	Actua	State Avg
6 Month Updates	100%	82%





^{*} State Avg based on 65 Active Supportive Housing - Development Programs

Fairfield Apartments

Central CT Coast YMCA

Mental Health - Case Management - Supportive Housing - Development

Connecticut Dept of Mental Health and Addiction Services Program Quality Dashboard

Reporting Period: July 2022 - March 2023 (Data as of Jul 03, 2023)

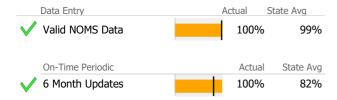
Program Activity

Measure	Actual	1 Yr Ago	Variance %	
Unique Clients	21	21	0%	
Admits	4	4	0%	
Discharges	5	4	25%	•
Service Hours	260	256	2%	

Recovery

	National Recovery Measures (NOMS)	Actual % vs Goal %	Actual	Actual %	Goal %	State Avg	Actual VS Goal	
V	Stable Living Situation		21	100%	85%	94%	15%	4
	Service Utilization							
		Actual % vs Goal %	Actual	Actual %	Goal %	State Avg	Actual vs Goal	
	Clients Receiving Services		16	100%	90%	97%	10%	

Data Submission Quality







^{*} State Avg based on 65 Active Supportive Housing - Development Programs

Franklin Apartments

Central CT Coast YMCA

Mental Health - Case Management - Supportive Housing - Development

Connecticut Dept of Mental Health and Addiction Services
Program Quality Dashboard

Reporting Period: July 2022 - March 2023 (Data as of Jul 03, 2023)

Program Activity

Measure	Actual	1 Yr Ago	Variance %	
Unique Clients	28	26	8%	
Admits	5	4	25%	•
Discharges	4	5	-20%	•
Service Hours	330	219	51%	•

Recovery

/	Clients Receiving Services		24	100%	90%	97%	10%
		Actual % vs Goal %	Actual	Actual %	Goal %	State Avg	Actual vs Goal
	Service Utilization						
✓	Stable Living Situation		27	96%	85%	94%	11% 🔺
	National Recovery Measures (NOMS)	Actual % vs Goal %	Actual	Actual %	Goal %	State Avg	Actual vs Goal

Data Submission Quality

Data Entry	Actual	State Avg
✓ Valid NOMS Data	100%	99%
On-Time Periodic	Actua	ol State Avg
6 Month Updates	95%	82%





^{*} State Avg based on 65 Active Supportive Housing - Development Programs

Connecticut Dept of Mental Health and Addiction Services Program Quality Dashboard

Mental Health - Case Management - Supportive Housing - Scattered Site

Reporting Period: July 2022 - March 2023 (Data as of Jul 03, 2023)

Program Activity

Measure	Actual	1 Yr Ago	Variance %	
Unique Clients	9	7	29%	•
Admits	2	5	-60%	•
Discharges	6	-		
Service Hours	34	39	-12%	•

Recovery

	National Recovery Measures (NOMS)	Actual % vs Goal %	Actual	Actual %	Goal %	State Avg	Actual vs Goal
	Stable Living Situation		7	78%	85%	86%	-7%
	Service Utilization						
		Actual % vs Goal %	Actual	Actual %	Goal %	State Avg	Actual vs Goal
1	Clients Receiving Services		3	100%	90%	97%	10%

Data Submission Quality

Data Entry	Actual	State Avg
✓ Valid NOMS Data	100%	6 97%
On-Time Periodic	Actua	al State Avg
6 Month Updates	67%	6 84%

Data Submitted to DMHAS by Month





* State Avg based on 117 Active Supportive Housing - Scattered Site Programs

ODFC 0324

Central CT Coast YMCA

Mental Health - Case Management - Supportive Housing - Scattered Site

Connecticut Dept of Mental Health and Addiction Services Program Quality Dashboard

Goal %

State Avg

Actual vs Goal

Reporting Period: July 2022 - March 2023 (Data as of Jul 03, 2023)

Actual %

Actual

Program Activity

Measure	Actual	1 Yr Ago	Variance %
Unique Clients	1	1	0%
Admits	-	1	-100% 🔻
Discharges	-	-	
Service Hours	7	5	50% 🔺

Recovery

National Recovery Measures (NOMS)

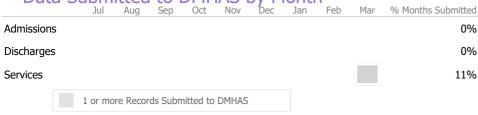


Actual % vs Goal %

Data Submission Quality

Data Entry	Actual	State Avg
✓ Valid NOMS Data	100%	6 97%
On-Time Periodic	Actua	al State Avg
6 Month Updates	100%	6 84%

Data Submitted to DMHAS by Month





* State Avg based on 117 Active Supportive Housing – Scattered Site Programs

Tax Credit Apartments

Central CT Coast YMCA

Mental Health - Case Management - Supportive Housing - Development

Connecticut Dept of Mental Health and Addiction Services Program Quality Dashboard

Reporting Period: July 2022 - March 2023 (Data as of Jul 03, 2023)

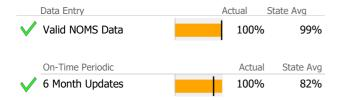
Program Activity

Measure	Actual	1 Yr Ago	Variance %	
Unique Clients	32	33	-3%	
Admits	2	6	-67% ▼	
Discharges	1	3	-67% ▼	
Service Hours	356	324	10%	

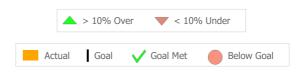
Recovery

/	Clients Receiving Services		31	100%	90%	97%	10%
		Actual % vs Goal %	Actual	Actual %	Goal %	State Avg	Actual vs Goal
	Service Utilization						
✓	Stable Living Situation		32	100%	85%	94%	15% 🔺
	National Recovery Measures (NOMS)	Actual % vs Goal %	Actual	Actual %	Goal %	State Avg	Actual vs Goal

Data Submission Quality







^{*} State Avg based on 65 Active Supportive Housing – Development Programs