#### **Catholic Charities of Fairfield County Inc.**

Bridgeport, CT

Connecticut Dept of Mental Health and Addiction Services
Provider Quality Dashboard

Reporting Period: July 2022 -March 2023 (Data as of Jul 03, 2023)

#### **Provider Activity Consumer Satisfaction Survey** (Based on 83 FY22 Surveys) Monthly Trend Actual 1 Yr Ago Variance % Measure **Ouestion Domain** Satisfied % vs Goal% Satisfied % Goal % State Ava **Unique Clients** 535 475 13% 🔺 General Satisfaction 99% 80% 92% Admits 168 138 22% 🔺 Participation in Treatment 99% 80% 92% Overall 98% 80% 91% Discharges 157 113 39% ▲ Quality and Appropriateness 98% 80% 93% Service Hours 22% 🔺 7,304 5,963 Respect 97% 80% 91% S.Rehab/PHP/IOP 4,077 3,372 21% Access 96% 80% 88% Outcome 80% 83% 88% ▲ > 10% Over 1 Yr Ago > 10% Under 1Yr Ago Recovery 80% 80% 79% Clients by Level of Care 80-100% ✓ Goal Met Satisfied % Goal % 0-80% Under Goal Program Type Level of Care Type % Client Demographics **Mental Health** Case Management 254 42.8% Gender Age # % State Avg # % State Avg Social Rehabilitation 211 35.6% 3% Male 283 53% 59% 18-25 18 10% Community Support 128 21.6% Female 252 47% 41% 26-34 85 16% 20% Transgender 0% 35-44 86 16% 24% 22% 45-54 115 18% 55-64 163 31% 19% **Race** # % State Avg 65+ 66 12% 9% White/Caucasian 356 67% 61% 101 19% **Ethnicity** Black/African American 17% State Avg # % Other 49 9% 13% Non-Hispanic 441 82% 🔺 68% Asian 12 2% 1% Hispanic-Other 59 11% 9% Am. Indian/Native Alaskan 1% 1% Hisp-Puerto Rican 11% 29 5% Multiple Races 6 1% 1% Hispanic-Mexican 1% 1% Unknown 3 1% 7% Hispanic-Cuban 0% 0% Hawaiian/Other Pacific Islander 0% 0% 1 Unknown 0% 12%

Unique Clients | State Avg

▲ > 10% Over State Avg

▼ > 10% Under State Avg

#### **CCR/FUSE**

Catholic Charities of Fairfield County Inc.

Mental Health - Case Management - Supportive Housing - Development

Connecticut Dept of Mental Health and Addiction Services Program Quality Dashboard

Reporting Period: July 2022 - March 2023 (Data as of Jul 03, 2023)

# **Program Activity**

Measure	Actual	1 Yr Ago	Variance %	
Unique Clients	9	9	0%	
Admits	2	1	100%	•
Discharges	3	1	200%	•
Service Hours	299	169	77%	<b>_</b>

# Recovery

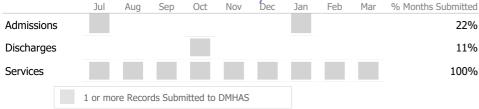
	National Recovery Measures (NOMS)	Actual % vs Goal %	Actual	Actual %	Goal %	State Avg	Actual vs Goal
<b>V</b>	Stable Living Situation		8	89%	85%	94%	4%
	Service Utilization						
		Actual % vs Goal %	Actual	Actual %	Goal %	State Avg	Actual vs Goal
<b>V</b>	Clients Receiving Services		6	100%	90%	97%	10%

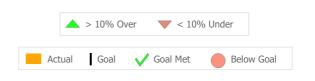
# **Data Submission Quality**



# \_\_\_

# Data Submitted to DMHAS by Month





<sup>\*</sup> State Avg based on 65 Active Supportive Housing - Development Programs

#### **CCR/FUSE Program**

Catholic Charities of Fairfield County Inc.

Mental Health - Case Management - Supportive Housing - Scattered Site

Connecticut Dept of Mental Health and Addiction Services
Program Quality Dashboard

Reporting Period: July 2022 - March 2023 (Data as of Jul 03, 2023)

# **Program Activity**

Measure	Actual	1 Yr Ago	Variance %	
Unique Clients	40	36	11%	•
Admits	5	2	150%	•
Discharges	7	3	133%	•
Service Hours	461	398	16%	•

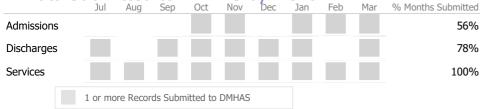
# Recovery

	National Recovery Measures (NOMS)	Actual % vs Goal %	Actual	Actual %	Goal %	State Avg	Actual vs Goal
	Stable Living Situation		30	75%	85%	86%	-10%
	Service Utilization						
		Actual % vs Goal %	Actual	Actual %	Goal %	State Avg	Actual vs Goal
<b>/</b>	Clients Receiving Services		31	94%	90%	97%	4%

# **Data Submission Quality**

Data Entry	Actual	State Avg
✓ Valid NOMS Data	100%	97%
On-Time Periodic	Actua	State Avg
6 Month Updates	100%	84%

# Data Submitted to DMHAS by Month





\* State Avg based on 117 Active Supportive Housing – Scattered Site Programs

### **Community Support 502285**

Catholic Charities of Fairfield County Inc.

Mental Health - Community Support - CSP

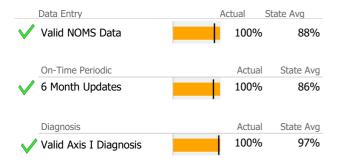
Connecticut Dept of Mental Health and Addiction Services Program Quality Dashboard

Reporting Period: July 2022 - March 2023 (Data as of Jul 03, 2023)

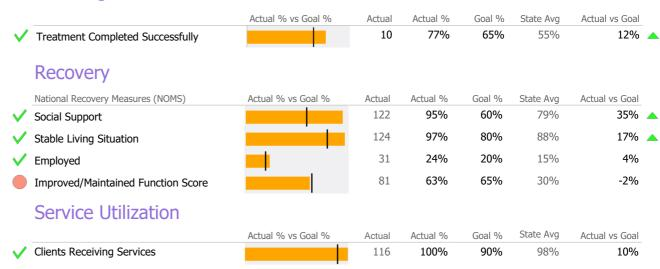
# **Program Activity**

Measure	Actual	1 Yr Ago	Variance %	
Unique Clients	128	130	-2%	
Admits	17	15	13%	•
Discharges	13	17	-24%	•
Service Hours	5,397	3,917	38%	•

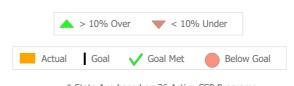
# **Data Submission Quality**



# Discharge Outcomes







\* State Avg based on 36 Active CSP Programs

#### **Conger House**

Catholic Charities of Fairfield County Inc.

Mental Health - Case Management - Supportive Housing - Scattered Site

Connecticut Dept of Mental Health and Addiction Services Program Quality Dashboard

Reporting Period: July 2022 - March 2023 (Data as of Jul 03, 2023)

# **Program Activity**

Measure	Actual	1 Yr Ago	Variance %
Unique Clients	10	9	11% 🔺
Admits	1	1	0%
Discharges	2	-	
Service Hours	81	146	-45% <b>▼</b>

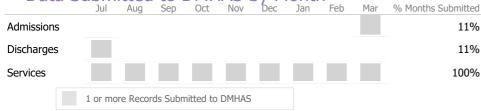
# Recovery

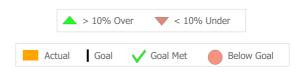
National Recovery Measures (NOMS)	Actual % vs Goal %	Actual	Actual %	Goal %	State Avg	Actual vs Goal
Stable Living Situation		8	80%	85%	86%	-5%
Service Utilization						
	Actual % vs Goal %	Actual	Actual %	Goal %	State Avg	Actual vs Goal
Clients Receiving Services		7	88%	90%	97%	-2%

# **Data Submission Quality**

Data Entry	Actual	State Avg
✓ Valid NOMS Data	100%	97%
On-Time Periodic	Actua	I State Avg
6 Month Updates	100%	84%

# Data Submitted to DMHAS by Month





\* State Avg based on 117 Active Supportive Housing – Scattered Site Programs

#### DRA-2

Catholic Charities of Fairfield County Inc.

Mental Health - Case Management - Supportive Housing - Scattered Site

Connecticut Dept of Mental Health and Addiction Services
Program Quality Dashboard

Reporting Period: July 2022 - March 2023 (Data as of Jul 03, 2023)

# **Program Activity**

Measure	Actual	1 Yr Ago	Variance %	
Unique Clients	9	10	-10%	
Admits	1	3	-67% <b>▼</b>	,
Discharges	1	2	-50% 🔻	,
Service Hours	293	271	8%	

# Recovery

	National Recovery Measures (NOMS)	Actual % vs Goal %	Actual	Actual %	Goal %	State Avg	Actual vs Goal
<b>V</b>	Stable Living Situation		8	89%	85%	86%	4%
	Service Utilization						
		Actual % vs Goal %	Actual	Actual %	Goal %	State Avg	Actual vs Goal
<b>V</b>	Clients Receiving Services		8	100%	90%	97%	10%

# **Data Submission Quality**

Data Entry	Actual	State Avg
✓ Valid NOMS Data	98%	97%
On-Time Periodic	Actua	State Avg
6 Month Updates	100%	84%

# Data Submitted to DMHAS by Month





\* State Avg based on 117 Active Supportive Housing - Scattered Site Programs

#### Grass Plain St. HOT 502-294

Catholic Charities of Fairfield County Inc.

Mental Health - Case Management - Outreach & Engagement

Connecticut Dept of Mental Health and Addiction Services Program Quality Dashboard

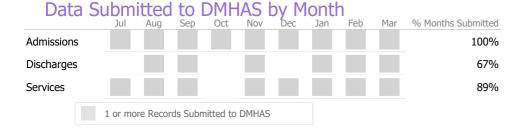
Reporting Period: July 2022 - March 2023 (Data as of Jul 03, 2023)

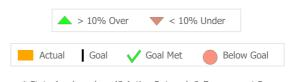
# **Program Activity**

Measure	Actual	1 Yr Ago	Variance %	
Unique Clients	42	22	91%	•
Admits	29	13	123%	•
Discharges	26	5	420%	•
Service Hours	138	82	69%	•

# Service Engagement







<sup>\*</sup> State Avg based on 48 Active Outreach & Engagement Programs

#### **Merton Homes**

Catholic Charities of Fairfield County Inc.

Mental Health - Case Management - Supportive Housing - Development

Connecticut Dept of Mental Health and Addiction Services Program Quality Dashboard

Reporting Period: July 2022 - March 2023 (Data as of Jul 03, 2023)

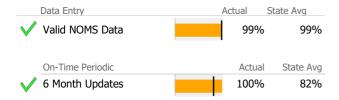
# **Program Activity**

Measure	Actual	1 Yr Ago	Variance %	
Unique Clients	16	15	7%	
Admits	3	5	-40%	•
Discharges	1	-		
Service Hours	65	280	-77%	•

# Recovery

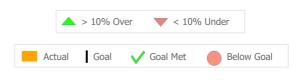
	National Recovery Measures (NOMS)	Actual % vs Goal %	Actual	Actual %	Goal %	State Avg	Actual vs Goal
<b>✓</b>	Stable Living Situation		16	100%	85%	94%	15%
	Service Utilization						
		Actual % vs Goal %	Actual	Actual %	Goal %	State Avg	Actual vs Goal
<b>/</b>	Clients Receiving Services		15	100%	90%	97%	10%

# **Data Submission Quality**



# Data Submitted to DMHAS by Month





\* State Avg based on 65 Active Supportive Housing – Development Programs

### **New Heights Soc Re 502-280**

Catholic Charities of Fairfield County Inc.

Mental Health - Social Rehabilitation - Social Rehabilitation

Connecticut Dept of Mental Health and Addiction Services Program Quality Dashboard

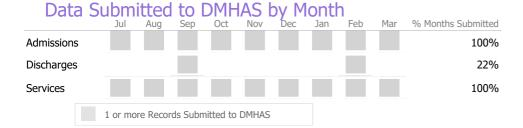
Reporting Period: July 2022 - March 2023 (Data as of Jul 03, 2023)

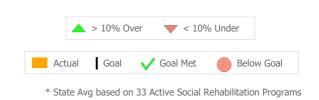
# **Program Activity**

Measure	Actual	1 Yr Ago	Variance %	
Unique Clients	211	197	7%	
Admits	38	54	-30%	•
Discharges	40	43	-7%	
Service Hours	4	269	-99%	•
Social Rehab/PHP/IOP Days	4,077	3,372	21%	•

### Service Utilization







#### **PATH - CM - Outreach and Eng**

Catholic Charities of Fairfield County Inc.

Mental Health - Case Management - Outreach & Engagement

Connecticut Dept of Mental Health and Addiction Services Program Quality Dashboard

Reporting Period: July 2022 - March 2023 (Data as of Jul 03, 2023)

# **Program Activity**

Measure	Actual	1 Yr Ago	Variance %	
Unique Clients	117	99	18%	•
Admits	64	39	64%	•
Discharges	58	42	38%	•
Service Hours	437	381	15%	•

# Service Engagement



Data Submitted to DMHAS by Month

Jul Aug Sep Oct Nov Dec Jan Feb Mar % Months Submitted


Admissions

Discharges

100%

Services

1 or more Records Submitted to DMHAS



<sup>\*</sup> State Avg based on 48 Active Outreach & Engagement Programs

### **Pilots Housing Development**

Catholic Charities of Fairfield County Inc.

Mental Health - Case Management - Supportive Housing - Scattered Site

Connecticut Dept of Mental Health and Addiction Services
Program Quality Dashboard

Goal %

State Avg

Actual vs Goal

Reporting Period: July 2022 - March 2023 (Data as of Jul 03, 2023)

Actual %

# **Program Activity**

Measure	Actual	1 Yr Ago	Variance %	
Unique Clients	7	7	0%	
Admits	-	5	-100% 🔻	
Discharges	1	-		
Service Hours	72	50	44% 🔺	

# Recovery

National Recovery Measures (NOMS)

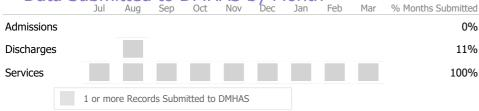
<b>/</b>	Stable Living Situation		7	100%	85%	86%	15%
	Service Utilization						
		Actual % vs Goal %	Actual	Actual %	Goal %	State Avg	Actual vs Goal
./	Clients Receiving Services		6	100%	90%	97%	10%

Actual % vs Goal %

# **Data Submission Quality**

Data Entry	Actual State Avg
✓ Valid NOMS Data	100% 97%
On-Time Periodic	Actual State Avg
6 Month Updates	100% 84%

# Data Submitted to DMHAS by Month





\* State Avg based on 117 Active Supportive Housing - Scattered Site Programs

Catholic Charities of Fairfield County Inc.

Mental Health - Case Management - Outreach & Engagement

Connecticut Dept of Mental Health and Addiction Services
Program Quality Dashboard

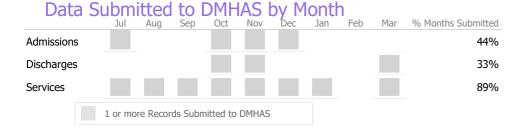
Reporting Period: July 2022 - March 2023 (Data as of Jul 03, 2023)

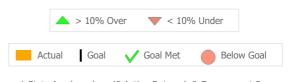
# **Program Activity**

Measure	Actual	1 Yr Ago	Variance %
Unique Clients	9		
Admits	8	-	
Discharges	5	-	
Service Hours	58	-	

# Service Engagement







<sup>\*</sup> State Avg based on 48 Active Outreach & Engagement Programs