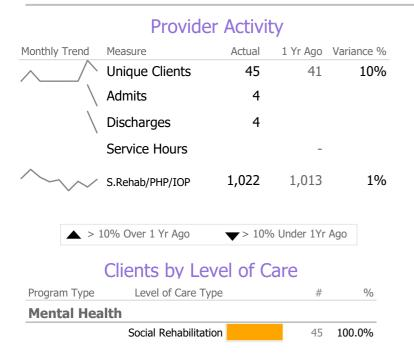
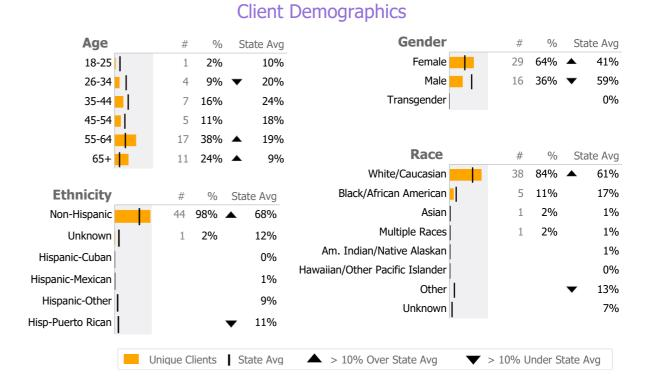
Reporting Period: July 2022 -March 2023 (Data as of Jul 03, 2023)





Survey Data Not Available

## **Arts for Mental Health**

Artreach Inc.

Mental Health - Social Rehabilitation - Social Rehabilitation

Connecticut Dept of Mental Health and Addiction Services Program Quality Dashboard

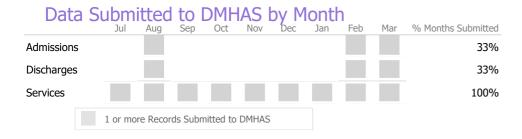
Reporting Period: July 2022 - March 2023 (Data as of Jul 03, 2023)

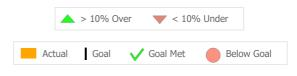
## Program Activity

Measure	Actual	1 Yr Ago	Variance %
Unique Clients	45	41	10%
Admits	4	-	
Discharges	4	-	
Service Hours	-	-	
Social Rehab/PHP/IOP Davs	1,022	1,013	1%

## Service Utilization







<sup>\*</sup> State Avg based on 33 Active Social Rehabilitation Programs