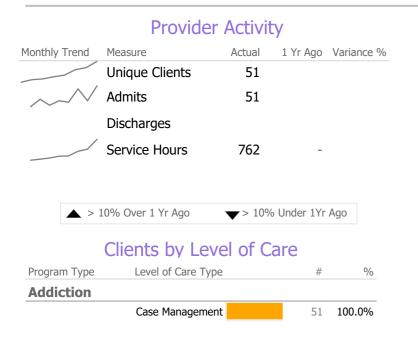
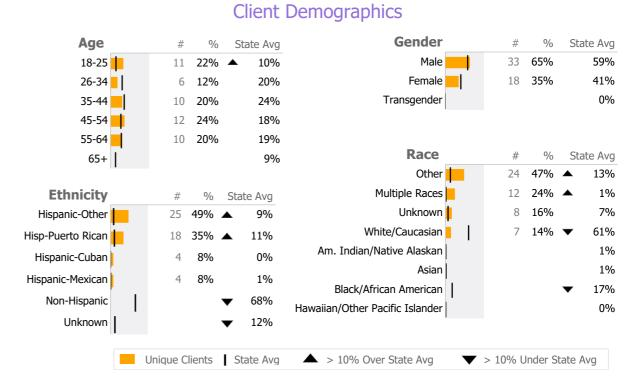
Reporting Period: July 2022 -March 2023 (Data as of Jul 03, 2023)





Survey Data Not Available

Latino Outreach

Apex

Addiction - Case Management - Outreach & Engagement

Connecticut Dept of Mental Health and Addiction Services Program Quality Dashboard

Reporting Period: July 2022 - March 2023 (Data as of Jul 03, 2023)

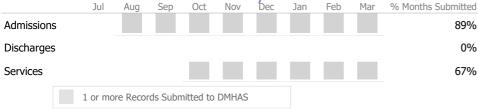
Program Activity

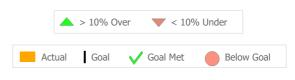
Measure	Actual	1 Yr Ago	Variance %
Unique Clients	51		
Admits	51	-	
Discharges	-	-	
Service Hours	762	-	

Service Engagement



Data Submitted to DMHAS by Month





^{*} State Avg based on 24 Active Outreach & Engagement Programs