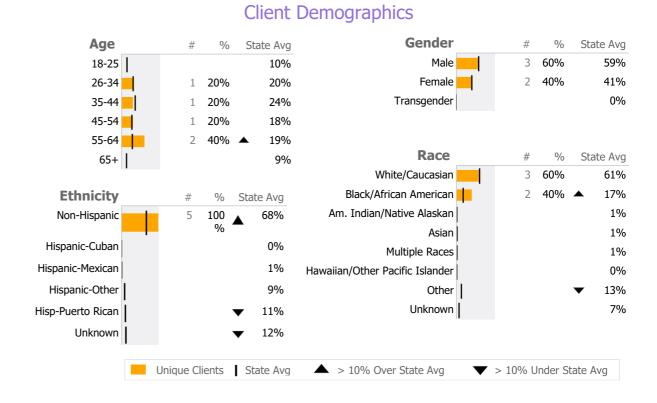
Reporting Period: July 2022 -March 2023 (Data as of Jul 03, 2023)

#### **Provider Activity** 1 Yr Ago Variance % Monthly Trend Measure Actual **Unique Clients** 5 5 0% Admits 1 1 0% Discharges 1 1 0% Service Hours 69 74 -7% ▲ > 10% Over 1 Yr Ago > 10% Under 1Yr Ago Clients by Level of Care Program Type Level of Care Type % **Mental Health** Case Management 5 100.0%



Survey Data Not Available

#### **Next Steps SupportiveHsg414551**

**ACCESS Agency** 

Mental Health - Case Management - Supportive Housing - Scattered Site

Connecticut Dept of Mental Health and Addiction Services Program Quality Dashboard

Reporting Period: July 2022 - March 2023 (Data as of Jul 03, 2023)

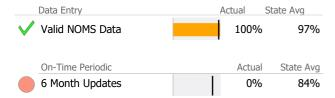
## **Program Activity**

Measure	Actual	1 Yr Ago	Variance %	
Unique Clients	5	5	0%	
Admits	1	1	0%	
Discharges	1	1	0%	
Service Hours	69	74	-7%	

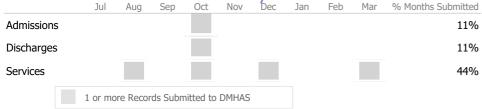
### Recovery

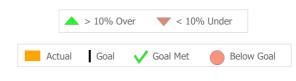
<b>V</b>	Clients Receiving Services		4	100%	90%	97%	10%	
		Actual % vs Goal %	Actual	Actual %	Goal %	State Avg	Actual vs Goal	
	Service Utilization							
<b>V</b>	Stable Living Situation		5	100%	85%	86%	15%	4
	National Recovery Measures (NOMS)	Actual % vs Goal %	Actual	Actual %	Goal %	State Avg	Actual vs Goal	

### **Data Submission Quality**



# Data Submitted to DMHAS by Month





\* State Avg based on 117 Active Supportive Housing – Scattered Site Programs