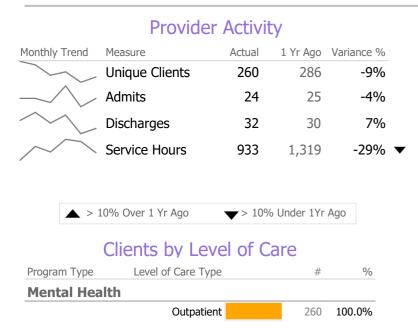
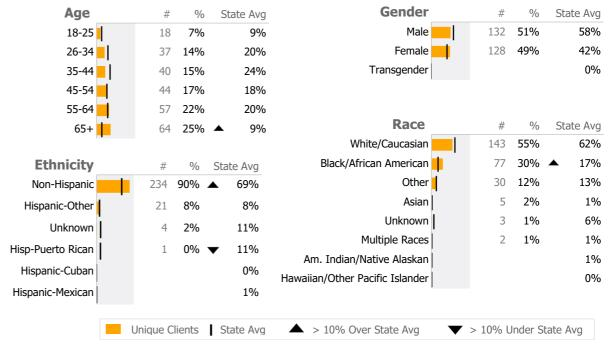
Reporting Period: July 2022 - December 2022 (Data as of Mar 20, 2023)





# Client Demographics



#### **Outpatient Services 917-210**

Yale University-Behavioral Health

Mental Health - Outpatient - Standard Outpatient

#### Connecticut Dept of Mental Health and Addiction Services Program Quality Dashboard

Reporting Period: July 2022 - December 2022 (Data as of Mar 20, 2023)

#### **Program Activity**

Measure	Actual	1 Yr Ago	Variance %
Unique Clients	260	286	-9%
Admits	24	25	-4%
Discharges	32	30	7%
Service Hours	933	1,319	-29% <b>▼</b>


## **Data Submission Quality**

Data Entry		State Avg	
✓ Valid NOMS Data		100%	90%
On-Time Periodic		Actual	State Avg
✓ 6 Month Updates		100%	51%
Diagnosis		Actual	State Avg
✓ Valid Axis I Diagnosis		100%	98%

### **Discharge Outcomes**



#### Data Submitted to DMHAS by Month





<sup>\*</sup> State Avg based on 73 Active Standard Outpatient Programs