New Haven, CT

Connecticut Dept of Mental Health and Addiction Services Provider Quality Dashboard

Satisfied %

94%

(Based on 49 FY22 Surveys)

Goal %

80%

State Ava

92%

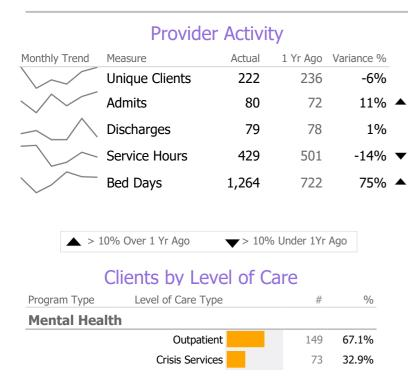
Reporting Period: July 2022 - December 2022 (Data as of Mar 20, 2023)

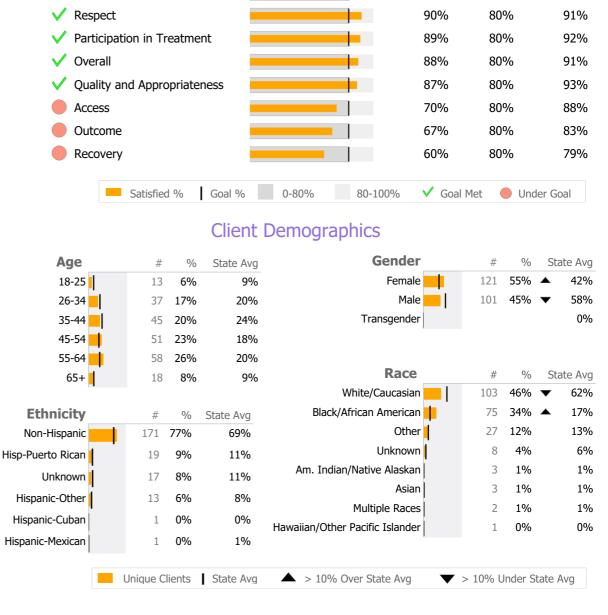
Satisfied % vs Goal%

**Consumer Satisfaction Survey** 

**Ouestion Domain** 

General Satisfaction





#### **Respite Bed Program**

Yale-New Haven Hospital

Mental Health - Crisis Services - Respite Bed

## Connecticut Dept of Mental Health and Addiction Services Program Quality Dashboard

Reporting Period: July 2022 - December 2022 (Data as of Mar 20, 2023)

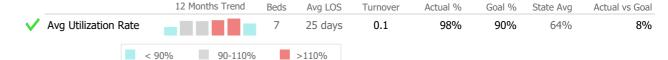
## **Program Activity**

Measure	Actual	1 Yr Ago	Variance %	
Unique Clients	73	63	16%	•
Admits	73	61	20%	•
Discharges	69	59	17%	•
Bed Days	1,264	722	75%	•

## **Discharge Outcomes**

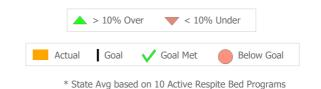


#### **Bed Utilization**



Data Submitted to DMHAS by Month





Reporting Period: July 2022 - December 2022 (Data as of Mar 20, 2023)

# **Program Activity**

Measure	Actual	1 Yr Ago	Variance %	
Unique Clients	149	174	-14%	lacktriangle
Admits	7	11	-36%	•
Discharges	10	19	-47%	•
Service Hours	429	501	-14%	•

## **Data Submission Quality**

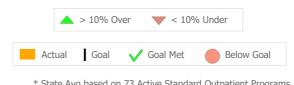
Data Entry	Actual	State Avg
✓ Valid NOMS Data	99%	90%
On-Time Periodic	Actual	State Avg
6 Month Updates	92%	51%
Diagnosis	Actual	State Avg
✓ Valid Axis I Diagnosis	100%	98%

### **Discharge Outcomes**



Data Submitted to DMHAS by Month





<sup>\*</sup> State Avg based on 73 Active Standard Outpatient Programs