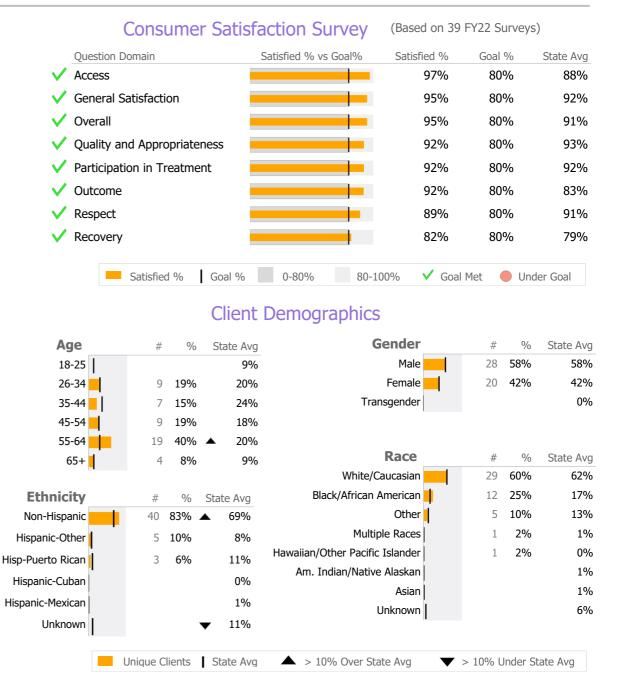
### **Supportive Environmental Living Facility Inc-SELF**

Waterbury, CT

Connecticut Dept of Mental Health and Addiction Services
Provider Quality Dashboard

Reporting Period: July 2022 - December 2022 (Data as of Mar 20, 2023)





### 19 Fourth St.ResSup 518-260

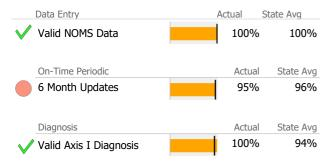
Supportive Environmental Living Facility Inc-SELF Mental Health - Residential Services - Residential Support Connecticut Dept of Mental Health and Addiction Services Program Quality Dashboard

Reporting Period: July 2022 - December 2022 (Data as of Mar 20, 2023)

## **Program Activity**

Measure	Actual	1 Yr Ago	Variance %	
Unique Clients	22	26	-15%	▼
Admits	-	3	-100%	•
Discharges	-	2	-100%	•
Service Hours	971	846	15%	•

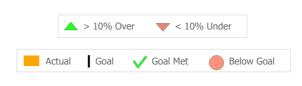
# **Data Submission Quality**



## **Discharge Outcomes**

		Actual % vs Goal %	Actual	Actual %	Goal %	State Avg	Actual vs Goal
	Treatment Completed Successfully		N/A	N/A	50%	81%	N/A
	Recovery						
	National Recovery Measures (NOMS)	Actual % vs Goal %	Actual	Actual %	Goal %	State Avg	Actual vs Goal
<b>~</b>	Social Support		18	82%	60%	84%	22%
<b>~</b>	Stable Living Situation		22	100%	85%	95%	15% 🗸
	Employed	I	1	5%	25%	15%	-20%
	Service Utilization						
		Actual % vs Goal %	Actual	Actual %	Goal %	State Avg	Actual vs Goal
<b>✓</b>	Clients Receiving Services		22	100%	90%	97%	10%





<sup>\*</sup> State Avg based on 26 Active Residential Support Programs

#### 19 Fourth St.SupRes 518-251

Supportive Environmental Living Facility Inc-SELF

Mental Health - Residential Services - Supervised Apartments

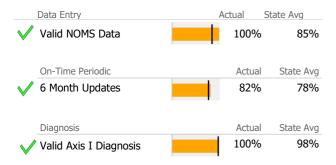
## Connecticut Dept of Mental Health and Addiction Services Program Quality Dashboard

Reporting Period: July 2022 - December 2022 (Data as of Mar 20, 2023)

# **Program Activity**

Measure	Actual	1 Yr Ago	Variance %	
Unique Clients	14	13	8%	
Admits	1	2	-50%	•
Discharges	2	2	0%	
Bed Days	2,309	2,040	13%	•

## **Data Submission Quality**



## **Discharge Outcomes**



Data Submitted to DMHAS by Month





<sup>\*</sup> State Avg based on 82 Active Supervised Apartments Programs

#### 47 PierpontStGeriSupRes518-252

Supportive Environmental Living Facility Inc-SELF

Montal Health - Posidontial Services - Supervised Ar

Mental Health - Residential Services - Supervised Apartments

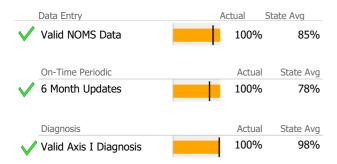
Connecticut Dept of Mental Health and Addiction Services Program Quality Dashboard

Reporting Period: July 2022 - December 2022 (Data as of Mar 20, 2023)

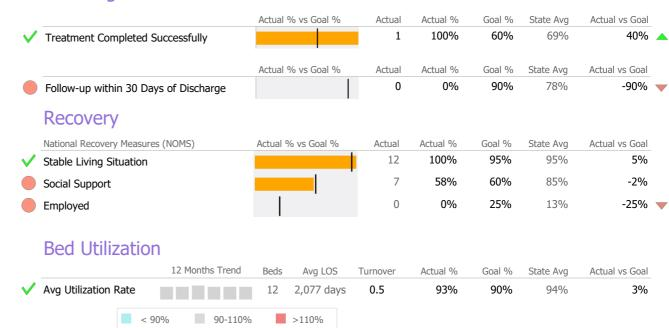
# **Program Activity**

Measure	Actual	1 Yr Ago	Variance %
Unique Clients	12	12	0%
Admits	-	-	
Discharges	1	-	
Bed Days	2,054	2,208	-7%

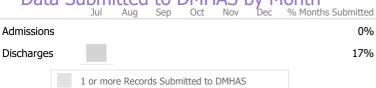
# **Data Submission Quality**

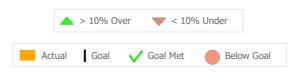


## Discharge Outcomes



## Data Submitted to DMHAS by Month





<sup>\*</sup> State Avg based on 82 Active Supervised Apartments Programs